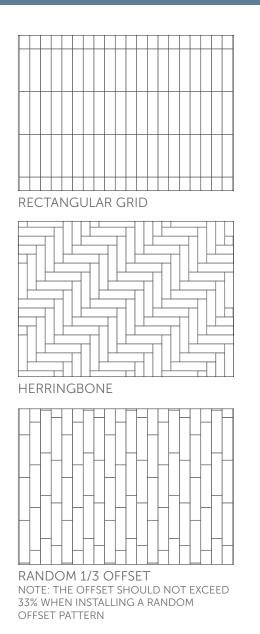
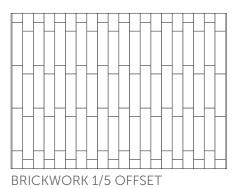
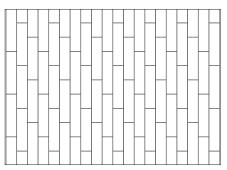


INSTALLATION IDEAS 6 IN. X 24 IN.

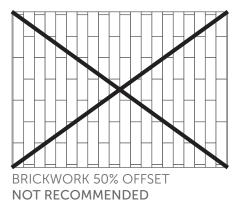
Getting authentically beautiful wood look floors has never been easier with Lifeproof porcelain tile. Create your own pattern or select the right one for your home from these examples below.







BRICKWORK 1/3 OFFSET



Remember to add at least 10% overage to your project for patterns, waste, breakage, or future repairs.

INSTALLATION IDEAS



