

! SAFETY WARNINGS !

1. This bed is designed for use only mattress (es) meeting the following specifications on the upper bunk, and lower bunk

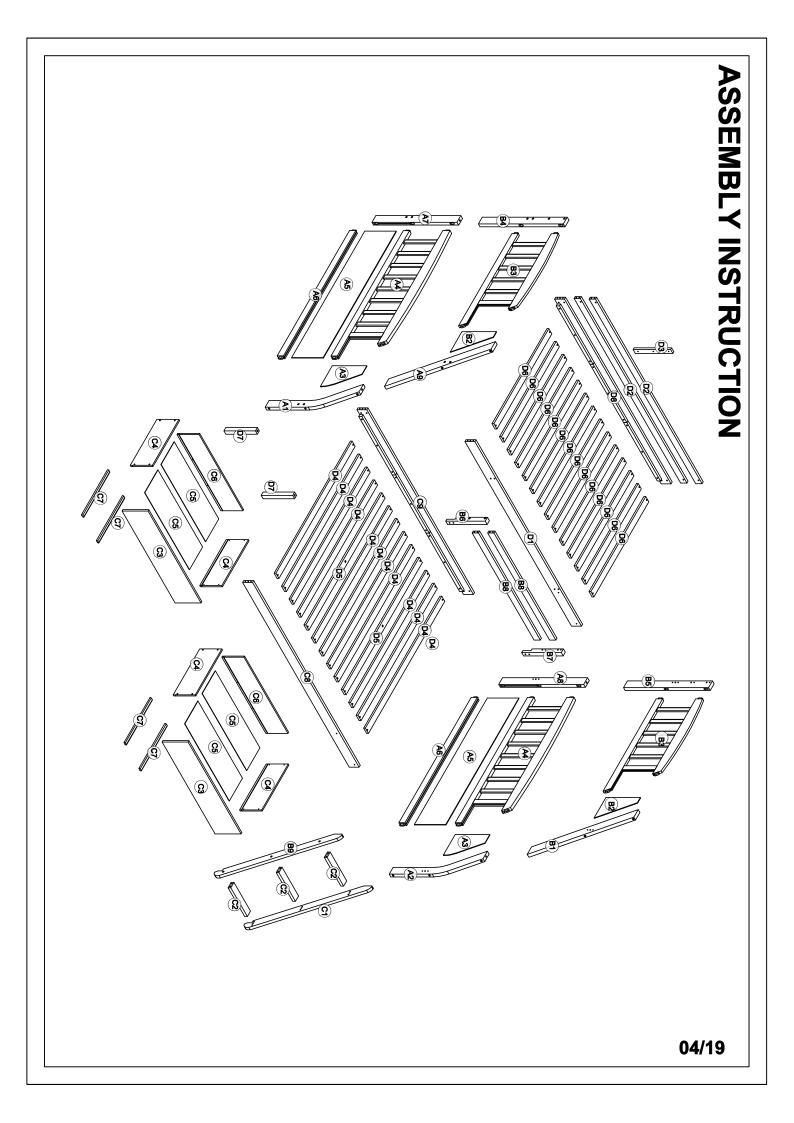
Upper bed

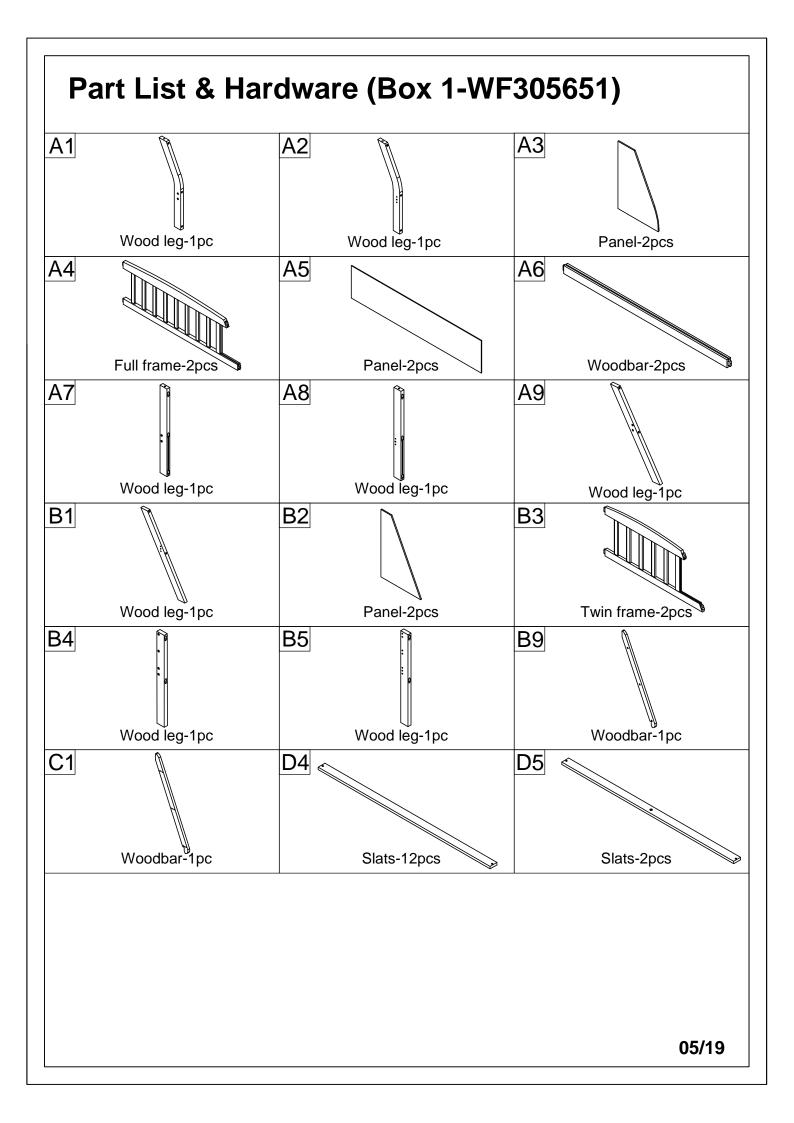
Bed Type	Length	Width	Thickness
Twin Standard	74" - 75"	38 ¹ / ² "	6" max

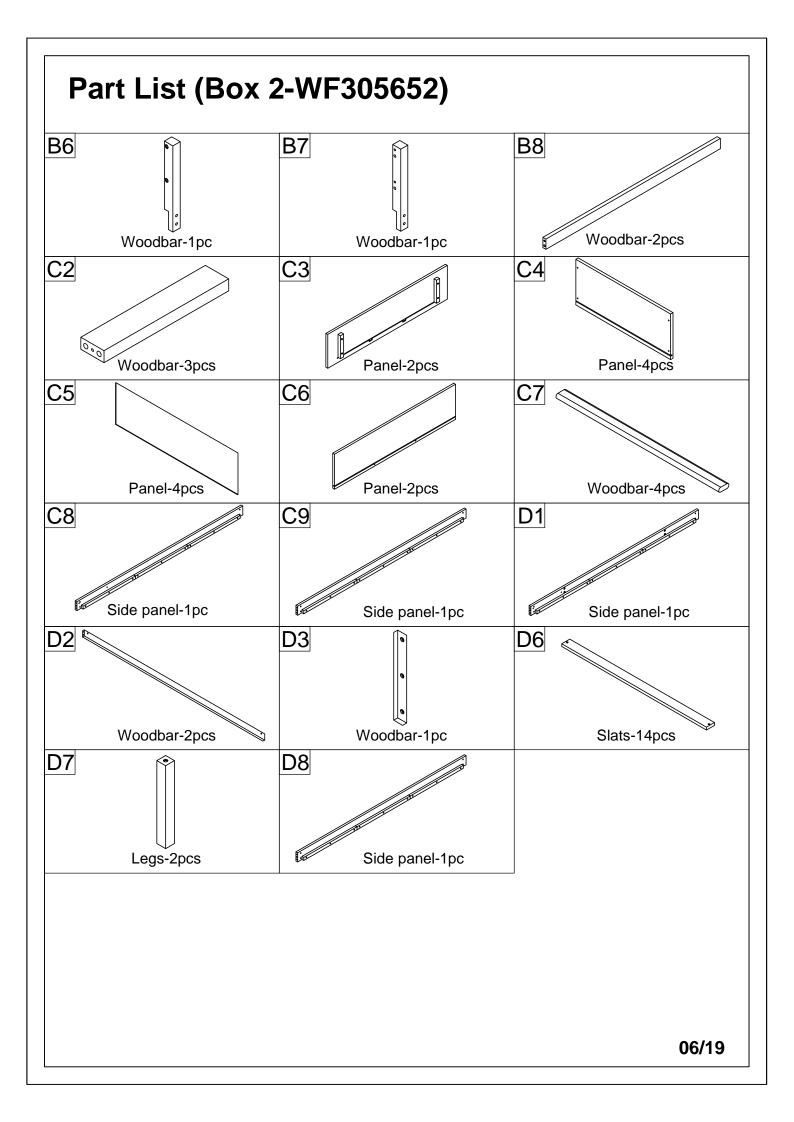
Lower **bed**

Bed Type	Length	Width	Thickness
Full Standard	74" - 75"	53 ¹ / ² "	6" max

- 2. Replacement parts, including additional guardrails, maybe obtained from any of our (GIGACLOUD TECHNOLOGY (USA) INC. 18961 ARENTH AVENUE CITY OF INDUSTRY, CA, 91748) dealers
- 3. Follow the information on the warnings appearing on the upper bunk bed end structure and on the carton. Do not remove warning label from bed
- 4. Always use the recommended size mattresses or mattress supports, or both, to help prevent the likelihood of entrapment or falls.
- 5. Surface of mattress must be at least 5" (127mm) below the upper edge of guardrails
- 6. Do not allow children under 6 years of age to use the upper bunk.
- 7. Periodically check and ensure that the guardrail, ladder, and other components are in their proper position, free from damage, and that all connectors are tight.
- 8. Do not allow horseplay on or under the bed and prohibit jumping on the bed.
- 9. Always use the ladder for entering and leaving the upper bunk.
- 10. Do not use substitute part. Contact the manufacture or dealer for replacement part
- 11. Use of a night light may provide added safety precaution for a child using the upper bunk..
- 12. Always use guardrails on both long sides of the upper bunk. If the bunk bed will be placed next to the wall, the guardrail that runs the full length of the bed should be placed against the wall to prevent entrapment between the bed and wall.
- 13. The use of water or sleep flotation mattresses is prohibited
- 14. STRANGULATION HAZARD Never attach or hang items to any part of the bunk bed that are not designed for use with the bed; for example, but not limited to, hook, belts and jump ropes
- 15. Keep these instruction for future reference
- 16. Prohibit more than one person on upper bunk
- 17. We recommend assembling your bunk bed on the shipping carton to protect your floor or carpet
- 18. Be certain all staples are out of the box before beginning assembly on the shipping carton.







	2	3
Ø1/4" x 80 mm Hex-Head bolts 24pcs	Ø10 x 40 mm Wood dowel 28pcs	Screws 1/4" x80 20pcs
	(a) (b) (b) (c) (c) (c) (c) (c) (c) (c) (c) (c) (c	6
Ø1/4" x 13 mm Horizontal-Hole bolts 24pcs	Screws 1/4" x30 3pcs	M4 x 30 mm Wood Screws 82pcs
	8	9
Ø1/4" x 30 mm Hex-Head bolts 6pcs	Ø1/4" x 35 mm Hex-Head bolts 4pcs	M3 x 15 mm Wood Screws 32pcs
	11	12 (a) mmmmm)
Allen Key 1pc	Ø12 x 110 mm Wood dowel 2pcs	Screws 1/4" x50 6pcs
3	14	15
Wheels 8pcs	Ø1/4" x 15 mm T-nuts 4pcs	Block the drawers-3pcs
	17	Assembly Tools Required (Not Included
Ø12 x 70 mm Wood dowel 2pcs	M4 x 20 mm Wood Screws 8pcs	
		07/19

