

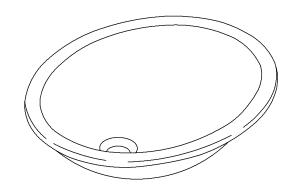
#### Features

- Vitreous china
- Under-mount
- With or without overflow
- Available with KOHLER Artist Editions designs
- Includes 1193643 clamp assembly, unless specified
- 15" (381 mm) x 12" (305 mm)
- 17" (432 mm) x 14" (356 mm)
- 19" (483 mm) x 15" (381 mm)

## **Codes/Standards Applicable**

Specified model meets or exceeds the following:

- ADA
- ICC/ANSI A117.1
- CSA B651
- *OBC*
- ASME A112.19.2/CSA B45.1



## **Colors/Finishes**

- 0: White
- Other: Refer to Price Book for additional colors/finishes

#### Accessories

- CP: Polished Chrome
- Other: Refer to Price Book for additional colors/finishes

Model	Description	Colors/Finishes	
K-2209	Bathroom sink, 15" (381 mm) x 12" (305 mm), w/overflow, w/clamps	0	Other
K-2210	Bathroom sink, 17" (432 mm) x 14" (356 mm), w/overflow, w/clamps	0	Other
K-2210-G	Bathroom sink, 17" (432 mm) x 14" (356 mm), w/glazed underside, w/o overflow, w/clamps	0 🗆 0	□ Other
K-2210-L	Bathroom sink, 17" (432 mm) x 14" (356 mm), w/overflow, w/o clamps	0	Other
K-2210-N	Bathroom sink, 17" (432 mm) x 14" (356 mm), w/o overflow, w/clamps	0	Other
K-2211	Bathroom sink, 19" (483 mm) x 15" (381 mm), w/overflow, w/clamps	0	Other
K-2211-G	Bathroom sink, 19" (483 mm) x 15" (381 mm), w/glazed underside, w/o overflow, w/clamps	0	□ Other
K-2211-L	Bathroom sink, 19" (483 mm) x 15" (381 mm), w/overflow, w/o clamps	0	□ Other

#### **Specified Model**

#### **Product Specification:**

The under-mount bathroom sink shall be made of vitreous china. Bathroom sink shall be available with or without overflow. Bathroom sink shall be 15" (381 mm) in length and 12" (305 mm) in width, 17" (432 mm) in length and 14" (356 mm) in width, or 19" (483 mm) in length and 15" (381 mm) in width. Bathroom sink shall include 1193643 clamp assembly for all models except K-2210-L and K-2211-L. Bathroom sink shall be available with KOHLER Artist Editions designs. Bathroom sink shall be Kohler Model K-\_\_\_\_\_ or K-\_\_\_\_\_.

Page 1 of 2 105048-4-**DK**  CAXTON<sub>®</sub> UNDER-MOUNT BATHROOM SINK K-2210

ALSO K-2211, K-2209

ADA CSA B651 OBC

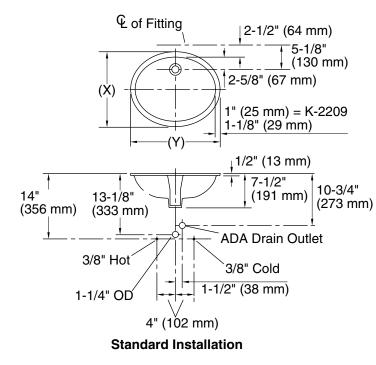
# CAXTON®

#### **Technical Information**

Recommended	Accessories
K-8998	P-Trap

Fixture*:	Basin area	Water depth			
K-2209	15" (381 mm) x 12" (305 mm)	4″ (102 mm)			
K-2210/K-2210-L/ 17" (432 mm) > K-2210-N/K-2210-G 14" (356 mm)		4″ (102 mm)			
K-2211/K-2211-G/ K-2211-L	19″ (483 mm) x 15″ (381 mm)	4″ (102 mm)			
Drain hole	Ø 1-3/4" (44 mm	n)			
* Approximate measurements for comparison only.					
Cutout template, K-2209		85838-7			
Cutout template, K-2210		1151011-7			
Cutout template, K-2211	1018997-7				
Included components:					
Basin clamp assembly (no K-2210-L and K-2211-L)	1193643				

K-2209: (X) = 14" (356 mm), (Y) = 17" (432 mm) K-2210: (X) = 16-1/4" (413 mm), (Y) = 19-1/4" (489 mm) K-2211: (X) = 17-1/4" (438 mm), (Y) = 21-1/4" (540 mm)



Install this product according to the installation guide. **NOTICE:** Countertop manufacturer or cutter must use the current product tomplate available at www.kobler.com.or.l

Installation Notes

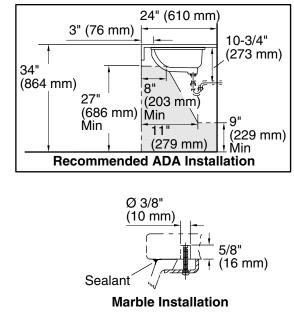
current product template available at www.kohler.com, or by calling 1-800-4KOHLER. Kohler Co. is not responsible for cutout errors when the incorrect cutout template is used.

Other

Will comply with **ADA** when installed per Section 606 Lavatories and Sinks of the 2010 ADA Standards for Accessible Design.

Will comply with  $\ensuremath{\text{CSA B651}}$  when installed per Clause 4.3.3 of the standard.

Will comply with **OBC** when installed per Clause 3.8.3.11.





Wood Installation

Product Diagram

