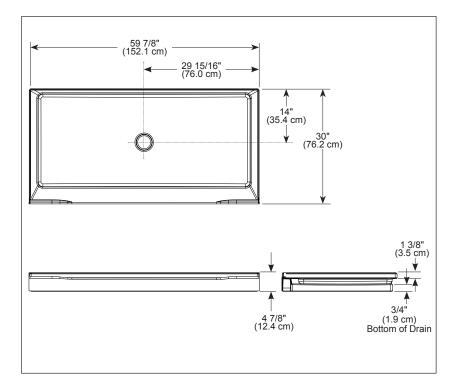


Submitted Model No.:_ Specific Features:____





see what Delta can do

60" X 30" SHOWER BASE

■ Classic 500[™]

STANDARD SPECIFICATIONS:

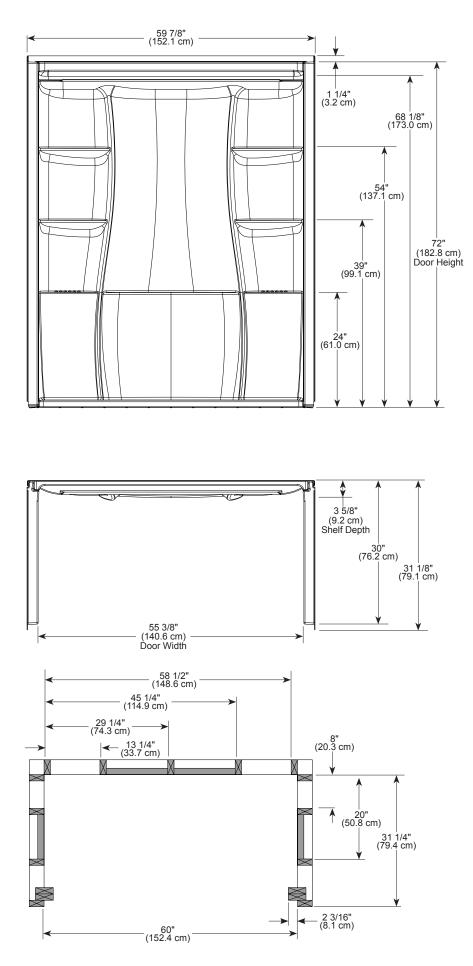
- Caulkless Installation
- Direct-to-stud installation
- Made with High-Gloss ProCrylic[™] Material
- Textured Bottom
- \bullet Uses Standard Shower Stall Drain with 4 1/4" Strainer
- 10 Year Limited Residential Warranty
- 1 Year Limited Commercial Warranty

COLOR/FINISH

• White

COMPLIES WITH:

• CSA B45.5/IAPMO Z124

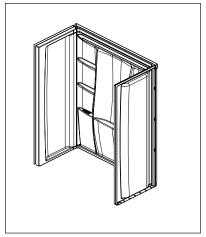




see what Delta can do

CLASSIC 500™

B12205-6030-WH 60" X 30" THREE-PIECE SHOWER WALL SET



STANDARD SPECIFICATIONS:

- Caulkless Installation
- Direct-to-stud installation
- Accessory Ledge
- Made with High-Gloss ProCrylic[™] Material
- 10 Year Limited Residential Warranty
- 1 Year Limited Commercial Warranty

COLOR/FINISH

White

COMPLIES WITH:

• CSA B45.5/IAPMO Z124

Delta Faucet Company 55 E. 111th Street, Indianapolis, IN 46280 350 South Edgeware Road, St. Thomas, ON N5P 4L1 © 2022 Delta Faucet Company