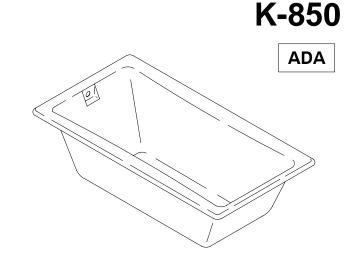
# KOHLER.

#### FEATURES

- 60" x 32" x 18-1/4"
- Cast iron with Safeguard<sup>®</sup> finish
- ADA compliant when installed with seat at head end



**TEA-FOR-TWO**<sup>™</sup>

**5' BATH** 

### CODES/STANDARDS APPLICABLE

Specified model meets or exceeds the following:

- ADA
- ASME/ANSI A112.19.1M
- CABO/ANSI A117.1
- IAPMO/UPC
- Canadian Standards Association (CSA)
- State of Massachusetts



- 0 White
- Other Refer to Fixtures Price Book for additional colors

#### Accessories:

- CP Polished Chrome
- PB Polished Brass
- Other Refer to Fixtures Price Book for additional colors
- NA None Applicable

#### SPECIFIED MODEL:

Model	Description	Cole	Colors/Finishes			
K-850	5' bath	□0 White	□Other			
Required Accessories						
K-7169-AF	Drain		3 Other			
Ortional Accessories						

Optional Accessories				
K-1172	Adjustable feet	□NA		
K-586	Undermount installation kit (template and installation instructions)	□NA		
K-1179	Vinyl tiling-in bead (use when wall material contacts any top surface of bath)	□NA		

#### **PRODUCT SPECIFICATION:**

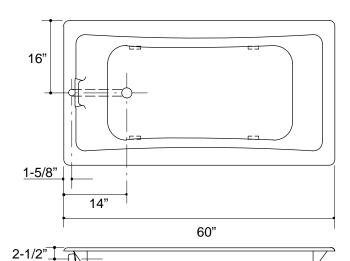
The bath shall be 60" in length, 32" in width, and 18-1/4" in height. Bath shall be made of cast iron with Safeguard<sup>®</sup> finish. Bath shall be ADA complaint when installed with seat at head end. Bath shall be Kohler Model K-850-\_\_\_\_.

We reserve the right to make revisions without notice in the design of fixtures or in packaging unless this right has specifically been waived at the time the order is accepted.

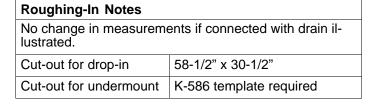
## **TEA-FOR-TWO**<sup>™</sup>

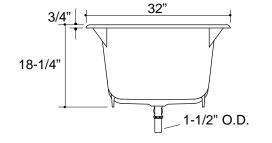
#### **PRODUCT INFORMATION**

Fixture*:	basin area	top area	weight			
Bathing well	40-1/2" x 20"	52-3/4" x 24"	250 lbs.			
	water depth	capacity				
To overflow	13-5/8"	60 gal.				
* Approximate measurements for comparison only.						



\_2-7/8" \_3"







### **PRODUCT DIAGRAM**

\_ [7]

1/4"

