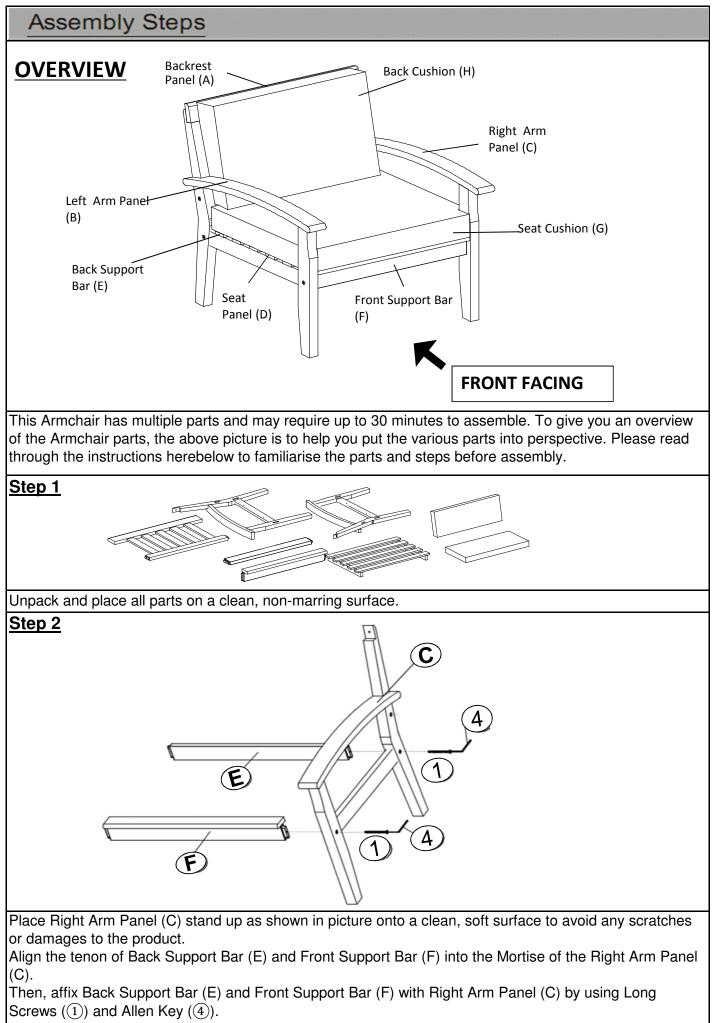
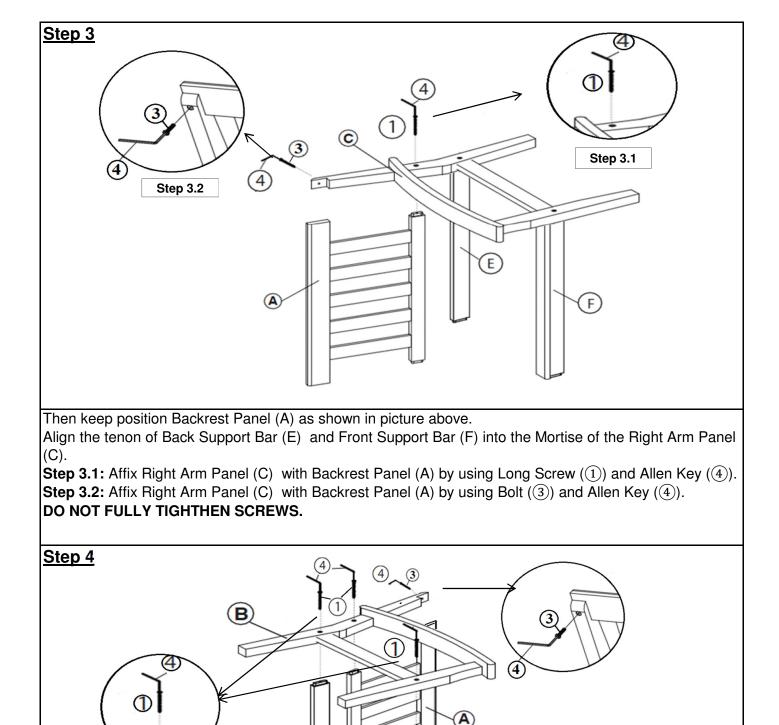


| Parts List   |                 |   |     |  |
|--|-----------------|---|-----|--|
| No.  | Picture         | Description                                     | Qty |  |
| Α  |                 | Backrest Panel                                  | 1   |  |
| В  |                 | Left Arm Panel With Pre-installed<br>Levellers  | 1   |  |
| С  |                 | Right Arm Panel With Pre-installed<br>Levellers | 1   |  |
| D  |                 | Seat Panel                                      | 1   |  |
| E  |                 | Back Support Bar                                | 1   |  |
| F  |                 | Front Support Bar                               | 1   |  |
| G  |                 | Seat Cushion                                    | 1   |  |
| н  |                 | Back Cushion                                    | 1   |  |
| Hardware   |                 |   |     |  |
| No.  | Picture         | Description                                     | Qty |  |
| 1  |                 | Long Screws<br>(M7x70mm)                        | 7   |  |
| (2)  | (6)             | Short Screws<br>(M6x35mm)                       | 5   |  |
| 3  |                 | Bolts   | 3   |  |
| (4)  |                 | (M6x30mm)<br>Allen Key                          | 1   |  |
| )  | bly Preparation | Allen Key                                       | 1   |  |
| Assembly Preparation   |                 |   |     |  |
| Before Beginning Assembly:   |                 |   |     |  |
| Image: Second system       Image: Second system         Image: Secon |                 |   |     |  |



DO NOT FULLY TIGHTHEN SCREWS.



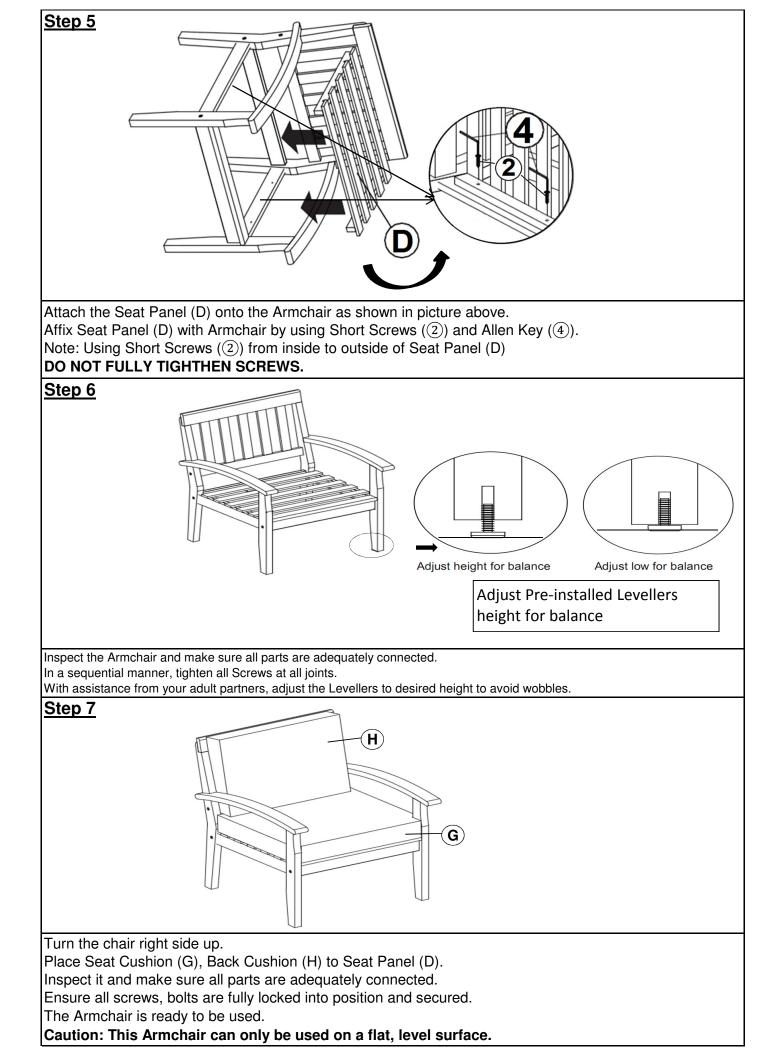
With the help from your partner, turn the Armchair to rest on Right Arm Panel (C) so that Left Arm Panel (B) is now facing skywards.

F

Е

Repeat the same process at step 2, step 3 to affix the Left Arm Panel (B) with Long Screws (1), Bolt (3) to designated points.

## DO NOT FULLY TIGHTHEN SCREWS, BOLT



| Care  | Care & Maintenance   |  |  |
|---|--|--|--|
| 0   | <ul> <li>Do not put hot items directly on furniture surface</li> </ul>   |  |  |
| $\otimes$   | Do not clean furniture with harsh cleansers or polish.   |  |  |
| ~   | <ul> <li>To obtain the longest lifespan of your outdoor prodcts, minimizing</li> <li>exposure to direct sunlight is recommended.</li> </ul>  |  |  |
| 0   | Children should not climb or jump on the furniture.  |  |  |
| $\otimes$   | Do not write on furniture without a padded barrier to protect the surface.   |  |  |
| ~   | To obtain the longest lifespan of your outdoor products, avoid extended<br>and lengthy exposure to rain, snow, and direct sunshine. Whenever<br>possible cover the product and /or place under patio or awnings.   |  |  |
| $\otimes$   | Not for commercial use. For residential use only .   |  |  |
| $\otimes$   | Stains may be removed with mild soap solution and damp cloth.  |  |  |
| ~   | Dust and pick-up spills using a clean, non-colored, lint-free cloth.   |  |  |
| Questions & Answers about Proposition 65  |  |  |  |
| •   | What is Proposition 65?  |  |  |
| Proposition 65 requires businesses to provide warnings to Californians about significant exposures to chemicals that cause cancer, birth defects or other reproductive harm. These chemicals can be in the products that Californians purchase, in their homes or workplaces, or that are released into the environment. By requiring that this information be provided, Proposition 65 enables Californians to make informed decisions about their exposures to these chemicals. |  |  |  |
|   | Proposition 65 also prohibits California businesses from knowingly discharging significant<br>amounts of listed chemicals into sources of drinking water.  |  |  |
|   | Proposition 65 requires California to publish a list of chemicals known to cause cancer, birth defects or other reproductive harm. This list, which must be updated at least once a year, has grown to include approximately 900 chemicals since it was first published in 1987.   |  |  |
|   | What types of chemicals are on the Proposition 65 list?  |  |  |
|   | The list contains a wide range of naturally occurring and synthetic chemicals that include additives or ingredients in pesticides, common household products, food, drugs, dyes, or solvents. Listed chemicals may also be used in manufacturing and construction, or they may be byproducts of chemical processes, such as motor vehicle exhaust. |  |  |
| •   | What does a warning mean?  |  |  |
|   | If a warning is placed on a product label or posted or distributed at a workplace, a business,<br>or in rental housing, the business issuing the warning is aware or believes that it is exposing<br>individuals to one or more listed chemicals.  |  |  |
|   | By law, a warning must be given for listed chemicals unless the exposure is low enough to pose no significant risk of cancer or is significantly below levels observed to cause birth defects or other reproductive harm.  |  |  |
| ٠   | Where can I get more information on Proposition 65?  |  |  |
|   | If you have specific questions on the administration or implementation of Proposition 65, you can contact OEHHA's Proposition 65 program at P65.Questions@oehha.ca.gov, or by phone at (916) 445-6900.   |  |  |