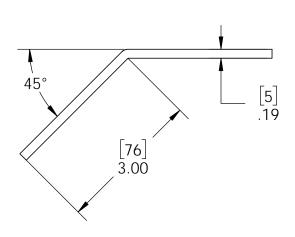
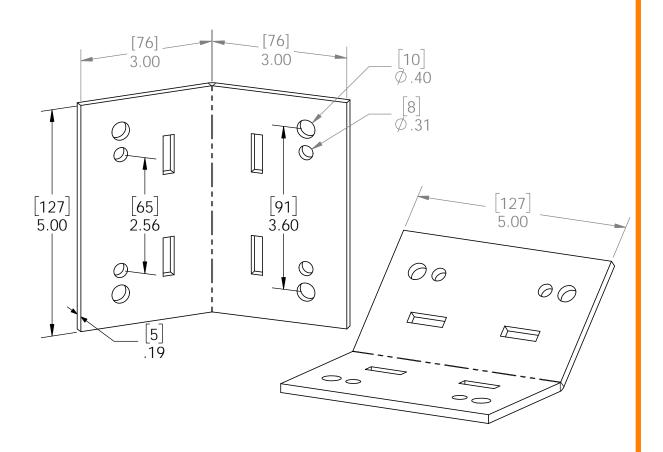


Flush Inside 45 (FI-45)

Item #: 56616



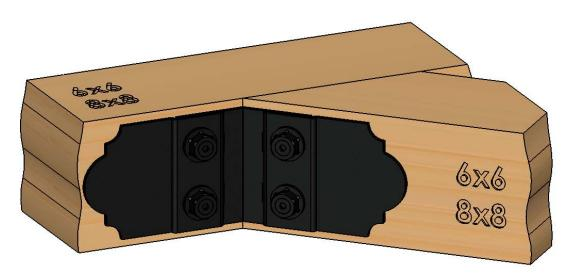


Weight: 1.53 LBS Scale: 1:2

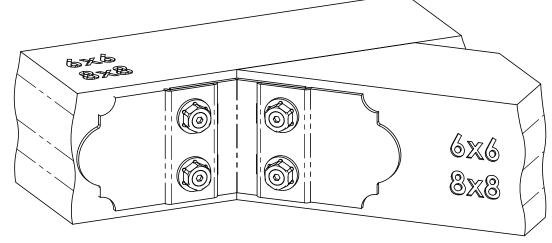
Last updated: 10/10/2016



Flush Inside 45 (FI-45)
Item #: Typical Installation & Basic Assembly



ACCENT PLATES, TIMBER BOLTS &/OR SCREWS SOLD SEPARATELY



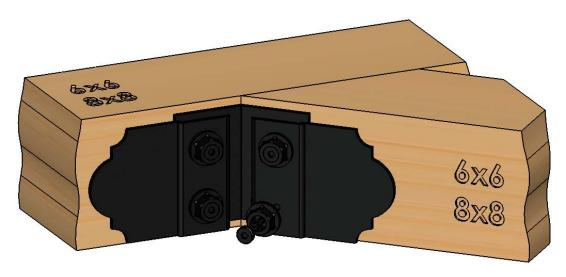
Weight: 3.30 LBS

Scale: 1:4

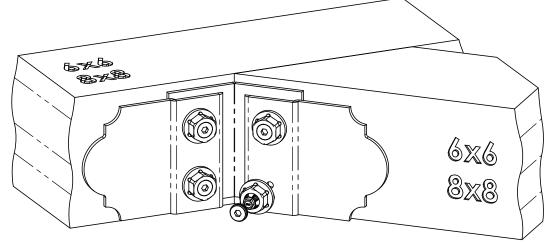
Last updated: 10/10/2016



Flush Inside 45 (FI-45)
Item #: Typical Installation & Basic Assembly



ACCENT PLATES, TIMBER BOLTS &/OR SCREWS SOLD SEPARATELY



Weight: 3.30 LBS

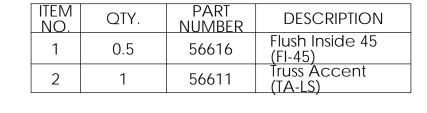
Scale: 1:4

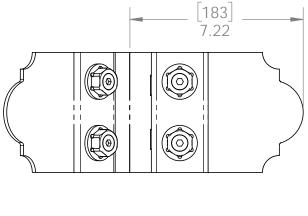
Last updated: 10/10/2016

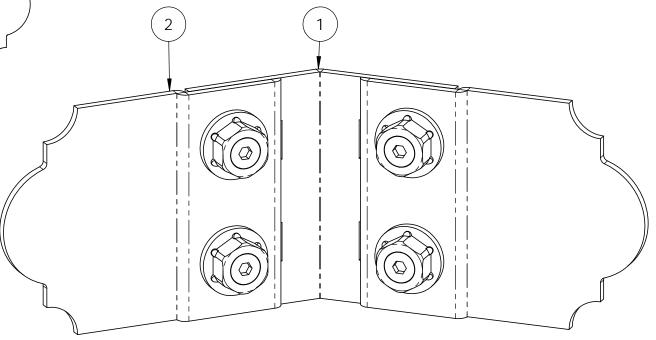


Flush Inside 45 (FI-45)

Item #: 56616







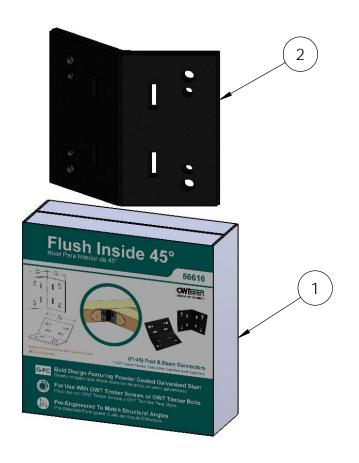
ACCENT PLATES, TIMBER BOLTS &/OR SCREWS SOLD SEPARATELY

Weight: 3.30 LBS

Scale: 1:2 Last updated: 10/10/2016 not sold as shown; for use in Projects only end user must choose Timber Screws or Timber Bolts



56616 Packing Item #: 90 Flush Inside



ITEM NO.	QTY.	PART NUMBER	DESCRIPTION
1	1	56616 Box	Box, Flush Inside 45 & 90
2	1	56616	Flush Inside 45 (FI-45)

items not shown:

- installation instructions
- parts wrapped in packing foam sheet

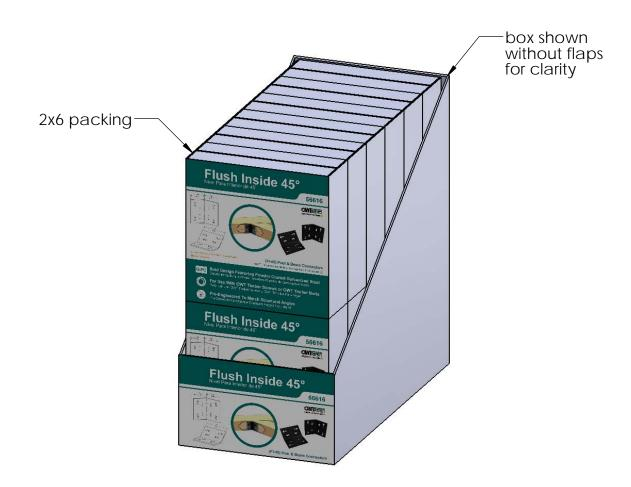
Weight: 3.09 LBS

Scale: 1:3

Last updated: 10/10/2016



56616 Packing
Item #: Case Packing



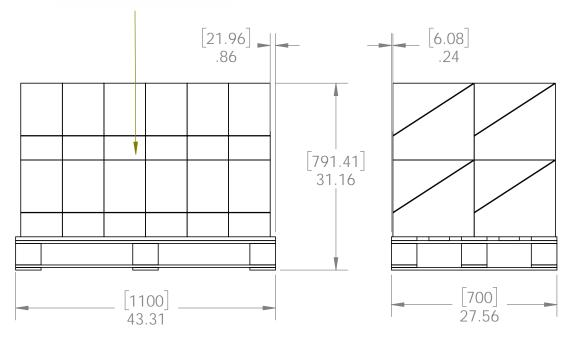
Weight: 37 LBS Scale: 1:4

Last updated: 10/10/2016



56616 Packing
Item #: Pallet Packing





Total number of cases 12 Total number of pieces: 12x12=144 pieces on pallet H pallet

Weight: 1140 LBS

Scale: 1:16

Last updated: 10/10/2016

56616-10

additional pallet packing instructionsplywood on top layer

- strap to pallet
- clear wrap around boxes