A/B package Guide Book

- Light-sensitive electron assisted steering wheel
- R/C controls forward/backward and left/right, remote control priority
- Music
- Volume adjustment and MP3
- Power display
- Forward and backward
- High and low speed
- Bluetooth
- USB
- TF card
- MP4(Optional)



WARNING: The toy is to be assembled by an adult.

In unassembled state contain potentially hazardous sharp points, sharp edges and small part, so please keep out of baby's reach

Speed

Charger

Charge/Use time

Remote control

3-5 km/h

AAA1.5V

parameters shall be subject to the actual sample.


charge 8-12h, use 1-2h

Input: 110V-240V Output: 12V DC 1000mA

The above parameters are selected by the customer, and the specific

Marning: Not to be used in traffic.

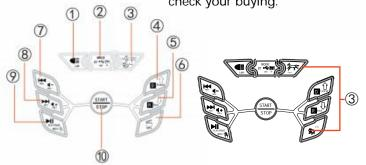
Parts List: (Name and Quantity)





Function

Picture for reference only, please check your buying.



12V Console

24V Console

Button function

① Light

② Multifunction

③ High/low speed

④ Forward

⑥ MP4

⑦ Music switch/Volume
⑧ Music switch/Volume +

⑨ Music

⑩ Power

Remote control function and explaination


(11) Bluetooth

Do not swift forward/backward button when car is driving, or will damage the motor.

Remote control can be used normallywhen battery assembled. Remote control should be usedunder adults' supervision.

Remote control is prior to man control.

(5) Backward



How to adjust R/C frequency:

Long press forward and backward

button for 3 seconds, and the speed indicator flashes. Then turn on the power, the speed indicator goes to long bright, means the connection successfully. If the speed indicator no response, means the connection failed. Replace the batteries and retry.

Remote control battery operation

Take off the battery cover. Put two AAA1.5V remote control battery in with right polarity.

New and used batteries can not be used mixed.

Do not insert batteries into wrong polarity, or will be short-circuited.

Non-rechargeable batteries can not be recharged. Exhausted batteries should be replaced by adults.

The exhausted battery must be handled and operated properly by adults only. Do not be played by children.