# SharkBite® Barb Connection System

PEX Barb Fittings, Manifolds, Valves, Clamp or Crimp Rings and Tools

### **DESCRIPTION**

When lower material cost is desired, the SharkBite® barb connection system is the best option for connecting PEX tubing in water distribution systems.

# **FEATURES AND BENEFITS**

Broad line of fittings, manifolds, regulator, thermostatic and ball valves: A typical barb system offers the lowest material cost

CLAMP ring connections (see Installation Guide for details):
The time saving clamp rings and tool offer reduced equipment cost, one tool clamps all sizes and the necessity to check each fitting ring with a go/no-go gauge is eliminated

CRIMP ring connections (see Installation Guide for details):

Copper crimp rings and the heavy duty tool with interchangeable jaws does not require calibration and allows each joint to be checked with a go/no-go gauge

## **SPECIFICATION**

Using the PEX plastic tubing cutters to cut the tubing to length, making sure that you have a good square cut. Slide the correct size Sharkbite® clamp or crimp ring over the tube approximately 2" past the end of the tubing. Push the tubing onto the Sharkbite® barbed fitting until it touches the fitting shoulder. Position the clamp or crimp ring 1/8"-1/4" from the end of the tube. When making clamp connections, position the open jaws of the Clamp Tool over the raised tabs of the Clamp ring and squeeze. Verify the connection is secure by visually checking the clamp tab. Make Crimp connections by placing the jaws of the Crimp Tool over the copper crimp ring and squeezing until the jaws close completely. Verify that the connection is secure using the go/no-go gauge.

# TYPICAL INSTALLATION\*



Make a square cut.





Slide clamp or crimp ring over tube. Push the PEX tubing onto the fitting against the fitting shoulder.



Position Clamp Tool jaws over raised tab of clamp ring and



Position Crimp Tool laws over crimp ring and squeeze.



Verify connection is secure. Use go/no-go gauge on crimp rings.

\*Refer to the PEX Installation Guide for detailed information.

# **SPECIFICATION DATA**

Materials:

Barb fittings......DZR Brass Clamp rings . . . . . . . . . . Stainless Steel Crimp rings ......Copper

# **CERTIFICATIONS**

The SharkBite® barb fittings and crimp rings meet ASTM F1807 requirements. The SharkBite® barb fitting clamp rings meet ASTM F2098 requirements. All SharkBite® PEX system components are listed to the NSF 14 Standard by NSF® International.







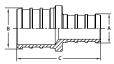
# SharkBite® Barb Connection System

PEX Barb Fittings, Manifolds, Valves, Clamp or Crimp Rings and Tools



**Coupling Dimensions** 

P/N	Α	В
UC006	3/8"	1.4"
UC008	1/2"	1.4"
UC016	3/4"	1.4"
UC020	1"	1.7"



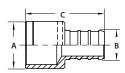
**Reducing Coupling Dimensions** 

P/N	Α	В	С
UC009	3/8"	1/2"	1.4"
UC058	1/2"	3/4"	1.4"
UC060	3/4"	1"	1.56"



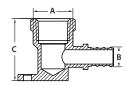
**Elbow Dimensions** 

P/N	Α	В	С
UC246	3/8"	3/8"	.95"
UC248	1/2"	1/2"	.96"
UC256	3/4"	3/4"	1.1"
UC260	1"	1"	1.3"
UC274	1/2"	3/4"	1.7"



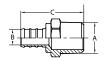
**Sweat Adaptor Dimensions** 

P/N	Α	В	С
UC600	1/2" F	1/2"	1.38"
UC606	3/4" F	3/4"	1.56"
UC607	1/2" M	1/2"	1.29"
UC608	3/4" M	3/4"	1.50"
UC609	1" M	1"	1.88"



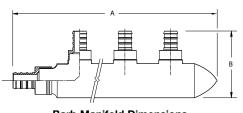
Drop Ear Elbow Dimensions

P/N	Α	В	С
UC120	1/2" FNPT	1/2"	1.6"



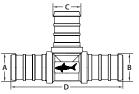
Straight Connector Dimensions

	9		
P/N	Α	В	С
UC120	1/2" MNPT	1/2"	1.6"



Barb Manifold Dimensions

(1 ddirk, 6/4 baib lillet & oddet, 1/2 baib ports - 2 on center)				
P/N	type	Α	В	
22783	3 port closed	8.53"		
22785	4 port closed	10.53"		
22787	6 port closed	14.53"		
22789	8 port closed	18.53"	2.29"	
22784	3 port open	9.9"		
22786	4 port open	11.9"		
22788	6 port open	15.9"		
22790	8 port open	19.9"		



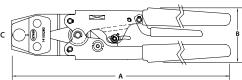
**Tee Dimensions** 

P/N	Α	В	С	D
UC360	3/8"	3/8"	3/8"	1.89"
UC362	1/2"	1/2"	1/2"	1.96"
UC370	3/4"	3/4"	3/4"	2.12"
UC374	1"	1"	1"	2.67"
UC412	3/4"	3/4"	1/2"	2.12"
UC414	1"	3/4"	3/4"	2.5"
UC416	1"	1"	3/4"	2.67"
UC444	3/4"	1/2"	3/4"	2.17"
UC454	3/4"	1/2"	1/2"	2.13"



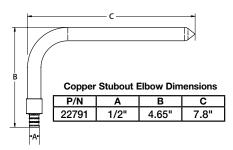
**Clamp Dimensions** 

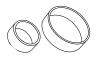
P/N	Α
UC952	3/8"
UC953	1/2"
UC955	3/4"
UC956	1"



**CLAMP Tool Dimensions** 

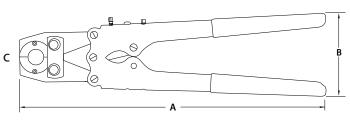
P/N	A	В	C (use for clamp sizes)
UC961	10-15/16"	2-1/8"	3/8", 1/2", 5/8", 3/4", 1"





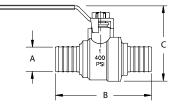
**Crimp Ring Dimensions** 

P/N	Α
23101	3/8"
23102	1/2"
23103	3/4"
23104	1"



### **CRIMP Tool Dimensions**

P/N	Α	В	C (interchangeable jaw sizes)
23100	18-1/2"	5"	3/8", 1/2", 5/8", 3/4", 1"



#### **Barb Ball Valve**

P/N	Α	В	С
22461	1/2"	3.32	2.46
22462	3/4"	-	-
22463	1"	3.70	3.27

Cash Acme • 2400 7th Avenue SW • Cullman, AL 35055-0278 • 1-877-700-4242 • Fax: 1-877-700-4280 • www.cashacme.com