

# INSTALLATION IDEAS 6 in. x 24 in.

Long plank tile is a simple way to give your floors or walls a clean, contemporary look. With fewer materials and grout lines, it's easy to plan and install. Design it your way or try one of our proven patterns.

## Tile Calculator

\_\_\_\_\_ft. room length
x \_\_\_\_\_ft. room width

\_\_\_\_\_ total room area


x 1.15\*

\_\_\_\_\_sq. ft. of tile

\*Accounts for overages and waste when installing tile








#### Rectangular Grid


Pieces	Size	Percent (%)
100	6 in. x 24 in.	100



#### Herringbone

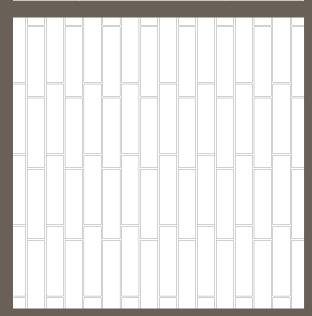
Pieces	Size	Percent (%)
100	6 in. x 24 in.	100

Pieces and percent coverage are for every 100 sq. ft



#### Brickwork 1/3 Offset

Pieces	Size	Percent (%)
100	6 in. x 24 in.	100



### Brickwork 1/5 Offset

Pieces	Size	Percent (%)
100	6 in. x 24 in.	100