30" Induction Slide-in Range

800 Series - Stainless Steel HII8055U





HII8055U Stainless Steel

The full-depth induction slide-in range allows fast & efficient cooking and has an oven that provides even baking on three racks.

Features & Benefits

Innovative induction technology offers fast, precise & efficient cooking.

Induction cooktop offers faster cooking results than gas or electric.

The warming drawer keeps your meals warm and ready to serve.

SpeedBoost® boils water 2x as fast as conventional electric ranges.

Genuine European convection for even baking results on multiple racks.

Cooking modes Bake, Variable Broil (hi & low), Roast, Warm, Proof Dough, Convection Bake, Convection Broil, Convection Roast, Multi-Rack Genuine European Convection, Convection, Pizza, Temperature Probe, Fast Preheat, Sabbath Cleaning type Self clean Interior light I Kitchen timer Yes Drawer type Warming drawer Oven Performance Bake / broil element watts (W) Convection element 2,400 / 3,800 W watts (W) Element Performance Total cooktop elements 4 Power of front left 1,400 W (2,200 w/ element watts (W) boost) Power of back left 2,200 W (3,700 w/ boost) Power of back right 2,600 W (3,700 w/ boost) Power of front right element watts (W) boost) Fower of front right 1,400 W (2,200 w/ boost) Element Size Dimension of front left 6" Dimension of back left poost) Dimension of back right heating element Dimension of front right heating element	General Properties			
Interior light Kitchen timer Prawer type Drawer type Warming drawer Oven Performance Bake / broil element watts (W) Convection element watts (W) Element Performance Total cooktop elements Power of front left element watts (W) Power of back left element watts (W) Power of back right element watts (W) Power of front right element watts (W) Power of back right element watts (W) Power of front right element watts (W) Power of front right element watts (W) Dimension of front left heating element Dimension of back right heating element Dimension of front right element Dimension of front right element Dimension of back right heating element Dimension of front right 6"	modes Roast, Warn Convection Broil, Conve Multi-Rack (Convection, Conversion,		n, Proof Dough, Bake, Convection ction Roast, Genuine European Convection Pizza, Temperature	
Note that the state of the stat	Cleaning type		Self clean	
Drawer type Oven Performance Bake / broil element watts (W) Convection element watts (W) Element Performance Total cooktop elements 4 Power of front left element watts (W) Power of back left element watts (W) Power of back right element watts (W) Power of front right element watts (W) Power of front right element watts (W) Power of front right element watts (W) Element Size Dimension of front left heating element Dimension of back right heating element Dimension of front right element Dimension of front right heating element Dimension of front right 6"	Interior light		1	
Oven Performance Bake / broil element watts (W) Convection element 2,000 W Element Performance Total cooktop elements 4 Power of front left element watts (W) Power of back left element watts (W) Power of back right element watts (W) Power of front right element watts (W) Power of front right element watts (W) Element Size Dimension of front left heating element Dimension of back right element Dimension of back right heating element Dimension of front right element Dimension of front right from the firm heating element Dimension of front right element Dimension of front right for the firm heating element Dimension of front right for the firm heating element Dimension of front right for the firm heating element Dimension of front right for the firm heating element Dimension of front right for the firm heating element Dimension of front right for the firm heating element Dimension of front right for the firm heating element Dimension of front right for the firm heating element Dimension of front right for the firm heating element Dimension of front right for the firm heating element Dimension of front right for the firm heating element	Kitchen timer		Yes	
Bake / broil element watts (W) Convection element 2,000 W Element Performance Total cooktop elements 4 Power of front left element watts (W) Power of back left element watts (W) Power of back right element watts (W) Power of front right element watts (W) Power of front right element watts (W) Power of front right element watts (W) Element Size Dimension of front left heating element Dimension of back left 9" Dimension of back right heating element Dimension of front right 6"	Drawer type		Warming drawer	
watts (W) Convection element watts (W) Element Performance Total cooktop elements 4 Power of front left element watts (W) Power of back left element watts (W) Power of back right element watts (W) Power of front right element watts (W) Power of front right element watts (W) Element Size Dimension of front left heating element Dimension of back left heating element Dimension of front right element Dimension of back right heating element Dimension of front right element Dimension of front right for the theating element	Oven Performance			
watts (W) Element Performance Total cooktop elements 4 Power of front left element watts (W) boost) Power of back left element watts (W) boost) Power of back right element watts (W) boost) Power of front right element watts (W) boost) Power of front right element watts (W) boost) Element Size Dimension of front left heating element Dimension of back left heating element Dimension of back right heating element Dimension of front right 6"			2,400 / 3,800 W	
Total cooktop elements 4 Power of front left element watts (W) boost) Power of back left element watts (W) boost) Power of back right element watts (W) boost) Power of back right element watts (W) boost) Power of front right element watts (W) boost) Power of front right element watts (W) boost) Element Size Dimension of front left heating element Dimension of back left heating element Dimension of back right heating element Dimension of front right 6"			2,000 W	
Power of front left element watts (W) Power of back left element watts (W) Power of back right element watts (W) Power of front right element watts (W) Power of front right element watts (W) Power of front right element watts (W) Element Size Dimension of front left heating element Dimension of back left heating element Dimension of back right heating element Dimension of front right 6"	Element Performance			
element watts (W) boost) Power of back left element watts (W) boost) Power of back right element watts (W) boost) Power of back right element watts (W) boost) Power of front right element watts (W) boost) Element Size Dimension of front left heating element Dimension of back left heating element Dimension of back right heating element Dimension of front right 6"	Total cooktop elements		4	
Power of back right element watts (W) Power of back right element watts (W) Power of front right element watts (W) Element Size Dimension of front left heating element Dimension of back left heating element Dimension of back right heating element Dimension of front right Dimension of front right 6"				
element watts (W) boost) Power of front right element watts (W) 1,400 W (2,200 w/boost) Element Size Dimension of front left heating element Dimension of back left heating element Dimension of back right heating element Dimension of front right 6"			2,200 W (3,700 w/ boost)	
element watts (W) boost) Element Size Dimension of front left heating element Dimension of back left heating element Dimension of back right heating element Dimension of front right 6"				
Dimension of front left heating element Dimension of back left heating element Dimension of back right heating element Dimension of front right 6"				
heating element Dimension of back left heating element Dimension of back right heating element Dimension of front right 6"	Element Size	е		
heating element Dimension of back right heating element Dimension of front right 6"			6"	
heating element Dimension of front right 6"			9"	
			11"	
			6"	

Technical Details		
Watts (W)	11,700 / 14,000 W	
Circuit breaker (A)	40 A	
Volts (V); Frequency (Hz)	208 V / 240 V; 60 Hz	
Plug type	N/A	
Energy source	Electric	
Dimensions & Weight		
Overall appliance dimensions (HxWxD)(in.)	35 1/2"-37" x 31 1/2" x 28 7/8"	
Required cutout size (HxWxD)(in.)	35 1/2"-37" x 30" x 25"	
Adjustable range height (in.)	1 1/2"	
Oven cavity size (cu. ft.)	4.6	
Overall oven interior dimensions (HxWxD)(in.)	17 13/16" x 24 1/8" x 18"	
Usable oven interior dimensions (HxWxD)(in.)	12 5/16" x 23 1/4" x 15 1/4"	
Net weight (lbs)	248 lbs	
Accessories-Included		

Use and care manual, installation guide, temperature probe, 3 standard racks

Accessories—Optional





Accessories: To purchase Bosch accessories, cleaners & parts please visit www.bosch-home.com/us/store or call 1-800-944-2904 (Mon to Fri 5 am to 6 pm PST, Sat 6 am to 3 pm PST).

Notes: All height, width and depth dimensions are shown in inches. BSH reserves the absolute and unrestricted right to change product materials and specifications, at any time, without notice. Consult the product's installation instructions for final dimensional data and other details prior to making cutout.

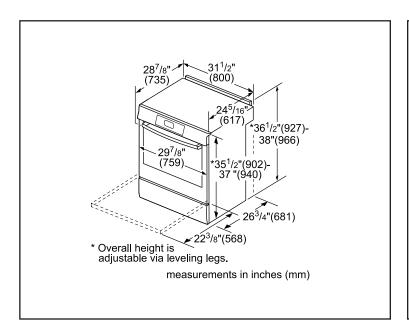
Warranties: Please see Use & Care manual or Bosch website for statement of limited warranty.

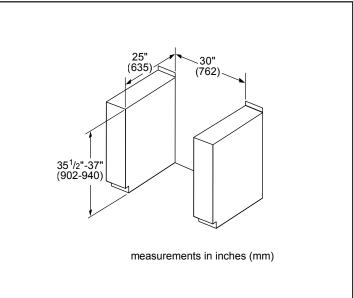
30" Induction Slide-in Range

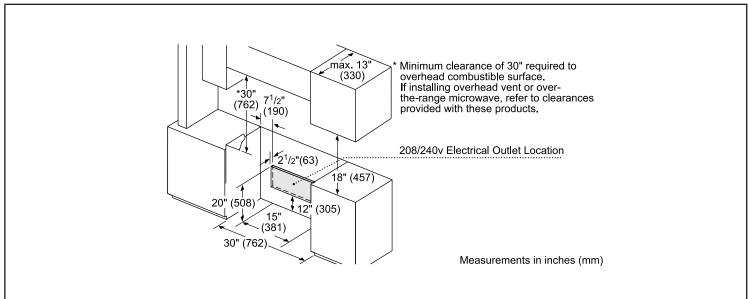
800 Series - Stainless Steel HII8055U



Installation Details







Accessories: To purchase Bosch accessories, cleaners & parts please visit www.bosch-home.com/us/store or call 1-800-944-2904 (Mon to Fri 5 am to 6 pm PST, Sat 6 am to 3 pm PST).

Notes: All height, width and depth dimensions are shown in inches. BSH reserves the absolute and unrestricted right to change product materials and specifications, at any time, without notice. Consult the product's installation instructions for final dimensional data and other details prior to making cutout.

Warranties: Please see Use & Care manual or Bosch website for statement of limited warranty.