Specifications



FEATURES

- · Requires 1-Hole or 3-Hole Sink with 8" On-Center
- · Max Flow Rate: 1.8 gpm (6.8 L/min) at 60 psi
- · Max Countertop Thickness: 2 1/16"
- · Spout Reach: 7 29/32"
- · Spout Height: 5 19/32"
- · Ceramic Valve for Lifetime Drip-Free Operation
- · With Zinc Lever Handle
- · With TurboSpray
- · FastMount Installation

CODE COMPLIANCE

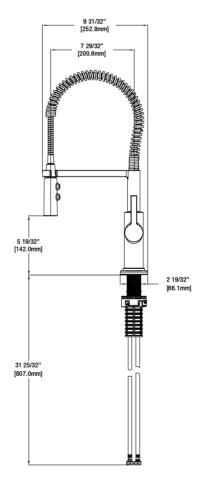
- · IAPMO Certified: ASME A112.18.1/CSA B125.1
- · Compliant to NSF/ANSI 61 Section 9
- · Compliant to NSF/ANSI 372
- · Calgreen Certified
- · Meets AB 1953 Lead Standard
- · ADA Compliant

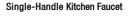




WARRANTY

· Limited Lifetime Warranty

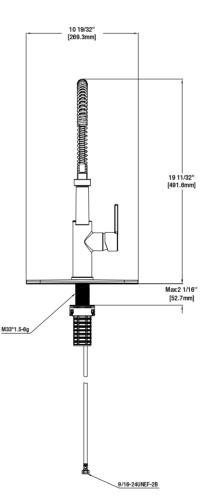




MODEL	SKU#	FINISH
HD67858-0001	305764874	Chrome
HD67858-0008D2	305764887	Stainless Steel
HD67858-0073	305764876	Stainless Steel and Matte Black







INSTALLATION DIMENSIONS

Glacier Bay reserves the right to make changes in specifications and materials and to change and discontinue models, both without notice or obligation. Dimensions are for reference only.