

Palisade Aluminum Patio Bistro Set Item#: 63289





ATTACH YOUR **RECEIPT HERE**

Keep a copy of your proof of purchase or order confirmation which will be needed if you need to contact us about warranty coverage.

Purchase Date:



SAVE THESE INSTRUCTIONS FOR FUTURE REFERENCE.

Questions, problems, missing parts?

Before returning to your retailer, our exceptional customer service is available.

Call toll-free	(866) 985-7877	9 a.m. – 9 p.m., EST
Email	cservice@welltraveled.net	
Live chat	www.balkenehome.com	9 a.m. – 6 p.m., EST, Monday - Friday

04212020

INFORMATION





BEFORE YOU BEGIN

Before beginning assembly, make sure all parts are present. Compare parts received with the "Parts List." If any part is missing or damaged, do NOT attempt to assemble the product. Please read and understand this entire manual before attempting to assemble, operate or install this product. If you have any questions regarding the product, please contact customer service.



GENERAL INFORMATION

Your new patio furniture is made from the finest materials available. It should provide many years of enjoyment with minimal care.

Keep your patio furniture clean and apply a coat of wax a few times a year. For best results, clean the patio furniture with warm soapy water and use an outdoor furniture wax. If you use furniture covers, always make sure the furniture is clean and completely dry before covering as mold may form in dark, wet places. Check the bolts on your patio furniture regularly to make sure they are tight.

To provide a rust free product, this patio furniture is made of Cast Aluminum which is a relatively soft material. Be careful not to over-tighten your hardware. Stripped hardware is not covered under the manufacturer's warranty. The weight limit for each seat is 225 lbs.



SAFETY INFORMATION

WARNING

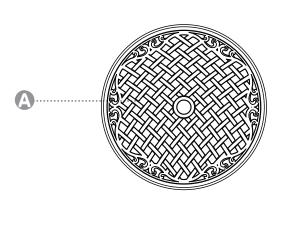
DO NOT stand or allow children to stand on the assembled product. DO NOT tighten bolts completely until instructed to do so. After final alignment, make sure all nuts and bolts are securely fastened. NEVER use a power tool to assemble or tighten your furniture. Perform periodic checks to make sure the hardware is secure and tighten if needed.

CAUTION

READ all instruction before beginning assembly. Failure to do so may result in faulty assembly and potential injury. Assemble the items on a soft, non-abrasive surface such as a carpet or cardboard to avoid damaging the item.

PARTS LIST



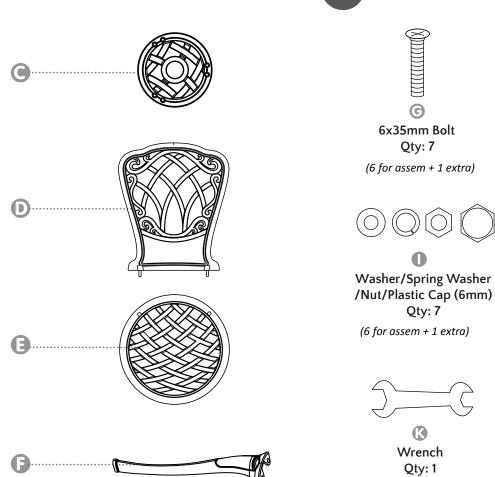




PART	DESCRIPTION	QUANTITY
A	Table Top	1
•	Leg	3
0	Round Leg Support	1
D	Backrest	2
0	Seat	2
6	Chair Leg	8



HARDWARE CONTENTS



Washer/Spring Washer /Nut/Plastic Cap (8mm) Qty: 24 (23 for assem + 1 extra)



8x30mm Stud Qty: 4 (3 for assem + 1 extra)



L Adjustable Foot Qty: 11 (Pre-Installed)

ASSEMBLY – CHAIRS





PREPARATION

Before beginning assembly, be sure to empty contents of carton and make sure all parts are present. If any parts are missing, please contact Customer Service at (866)-985-7877, Monday-Friday, 9 a.m. – 9 p.m., EST or by email at cservice@welltraveled.net.

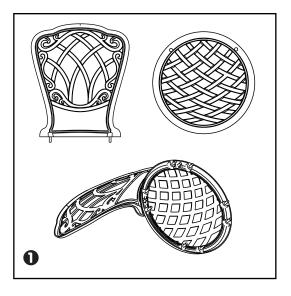
Place all parts on a soft, level surface for assembly. Estimated Assembly Time: 60 Minutes | DO NOT over tighten hardware!

Fit the **Backrest O** to the **Seat G** by inserting the prefixed studs into the two holes on the seat. Bolt

together using Washers/Spring Washers/Nuts ^①. Tighten the Nut using the Wrench ^③.

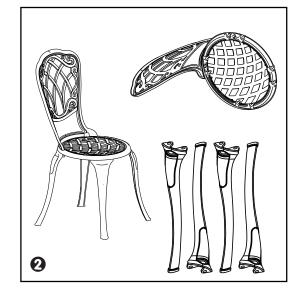
Repeat with second chair.

Hardware Used:
Washer/Spring Washer/
Nut 8mm x4



2 Turn the unit upside-down. Fix the **Chair Legs** to the **Seat** by fitting the *prefixed studs* into the holes in the top of the **Legs. Bolt** together using **Washers/Spring Washers/Nuts** Tighten each **Nut** using the **Wrench** C. Repeat with second chair.

Hardware Used: ⁽¹⁾ Washer/Spring Washer/ Nut 8mm x16



ASSEMBLY — TABLE

Attach the **Round Leg Support** • between the 3 **Legs** ' using **Bolts** • and **Washers/Spring Washers/Nuts** •.

Hardware Used: **G Bolt 6X30mm** x6

5

3 Lay the Table Top (2) upside-down on a nonabrasive surface. Fix the Studs (1) into the Table Top, then fit the three Table Legs (2) over the fixed Studs (1) and secure using Washers/Spring Washers/Nuts (1). DO NOT OVER-TIGHTEN.

Hardware Used: **O Stud 8x30mm** x3

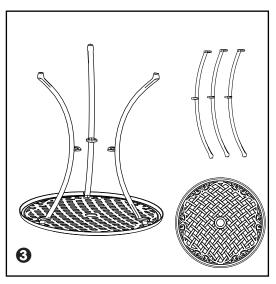
Tighten all Nuts.

 Stud 8x30mm x3
 Washer, Spring Washer, Nut 8mm x3

O Washer/Spring Washer/

Nut 6mm x6







ASSEMBLY

BALKENE -Home-

5 Tighten ALL hardware on table and chairs using Wrench ③. DO NOT OVER TIGHTEN. Adjust the *pre-installed* Rubber Feet ④ until the Bistro Set sits level on the ground. Finally, cover all Nuts with Plastic Caps ●/⑤.

Your Bistro Set is ready for use!





LIMITED WARRANTY Customers in the Contiguous US

With proof of purchase from an authorized retailer, this product is warranted for a period of 1 year from original purchase date against defects in materials and workmanship under normal use. This warranty does NOT cover normal wear/weathering, exposure to water, freezing temperatures, oils, fluids, or chemicals OR use in a commercial context if the unit is not designated as a commercial model. At Well Traveled Living's sole discretion, products under warranty will be repaired and/or replaced at no charge to the customer. Returns sent back to Well Traveled Living must be sent via prepaid freight in the original retail packaging.

For warranty service, contact Well Traveled Living at the address, phone numbers or website and email listed in this owner's manual. Be sure to have your sales receipt, date of purchase and catalogue/model numbers available when calling. All warranty service will be coordinated by Well Traveled Living's, Amelia Island, Florida service center. This warranty is extended only to the original owner. Proof of purchase will be required before warranty service is rendered. The sales receipt is the only valid proof of purchase. This warranty only covers failures due to defects in materials or workmanship which occur during normal use. Failures and/or damage which result from accident, negligence, misuse, abuse, neglect, mishandling, alteration or modification, failure to maintain, improper assembly or maintenance, service by unauthorized agency or use of unauthorized components or damage that is attributable to acts of God are NOT covered.

This limited warranty gives you specific legal rights and you may also have other rights which vary from jurisdiction to jurisdiction. The provisions of the United Nations Convention on Contracts for the Sales of Goods shall not apply to this limited warranty or the sale of products covered by this limited warranty. • THERE ARE NO EXPRESS WARRANTIES EXCEPT AS LISTED.

WARRANTY

- PURCHASER ASSUMES ALL RISKS IN THE ASSEMBLY AND OPERATION OF THIS UNIT.
- FAILURE TO FOLLOW WARNINGS AND OPERATIONAL INSTRUCTIONS CONTAINED IN THIS MANUAL CAN RESULT IN SEVERE PROPERTY DAMAGE AND/OR PERSONAL INJURY.
- · IN NO EVENT WILL WELL TRAVELED LIVING, OR ITS DIRECTORS. OFFICERS OR AGENTS BE LIABLE TO THE PURCHASER OR ANY THIRD PARTY, WHETHER IN CONTRACT, IN TORT, OR ON ANY OTHER BASIS, FOR ANY INDIRECT, SPECIAL, PUNITIVE, EXEMPLARY, CONSEQUENTIAL, OR INCIDENTAL LOSS, COST, OR DAMAGE ARISING OUT OF OR IN CONNECTION WITH THE SALE, MAINTENANCE, USE, OR INABILITY TO USE THE PRODUCT, EVEN IF WELL TRAVELED LIVING OR ITS DIRECTORS, OFFICERS OR AGENTS HAVE BEEN ADVISED OF THE POSSIBILITY OF SUCH LOSSES, COSTS OR DAMAGES. OR IF SUCH LOSSES. COSTS. OR DAMAGES ARE FORESEEABLE. IN NO EVENT WILL WELL TRAVELED LIVING, OR ITS OFFICERS. DIRECTORS, OR AGENTS BE LIABLE FOR ANY DIRECT LOSSES. COSTS OR DAMAGES THAT EXCEED THE PURCHASE PRICE OF THE PRODUCT.
- SOME JURISDICTIONS DO NOT ALLOW THE EXCLUSION OR LIMITATION OF INCIDENTAL OR CONSEQUENTIAL DAMAGES, SO THE ABOVE LIMITATION OR EXCLUSION MAY NOT APPLY TO THE PURCHASER.

EXTEND YOUR WARRANTY

When you purchase a Fire Sense or Balkene Home product from any authorized retailer, you'll have peace of mind in knowing that it comes with a one-year warranty. Extend your warranty for *an additional year* when you review your item at **balkenehome.com** within 365 days of purchase.



Important Notice

Do NOT return to place of purchase—for customer service and warranty issues:

Call toll-free(866) 985-78779 a.m. – 9 p.m., ESTEmailcservice@welltraveled.netLive chatbalkenehome.com9 a.m. – 6 p.m., EST, Mon.–Fri.

Distributed by: Well Traveled Living 716 S 8th Street, Amelia Island, FL 32034 balkenehome.com cservice@welltraveled.net (866) 985-7877

Fire Sense,[®] Patio Sense,[®] Avalon Home,[®] Mojave Sun,[®] Vulcan,[®] Balkene Home[®] and Well Traveled Living[®] are registered trademarks of Well Traveled Imports, Inc.[®] All assembly instruction presentations are the property of Well Traveled Imports, Inc.[®] and are protected by U.S. copyrights and trademarks. All rights reserved.