



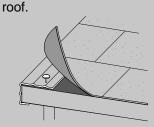
# "F" Style Overhanging Drip Edges — 10'

Overhang helps support shingles while protecting against roof run-off by directing water into gutters.





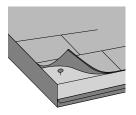
"B" Style Roof Channel — 10' "B" style channels cap wood sheathing on the gable end of the






## Roof Apron — 10'

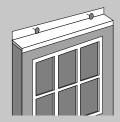
Roof aprons are used with or without gutter to direct water away from the fascia.

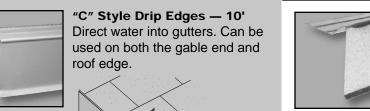





### **Window Caps**

Window caps protect the wood molding over windows. Always nail on the wall side of the cap.

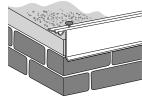







## "H" Style Gravel Stops — 10'

Flat roof gravel stops help prevent gravel and water from washing off the roof. Protects wall and roof junctions.



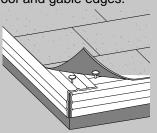



#### **Z Bars — 10'**

Caps 4' x 8' exterior wood sheets, Z-Bars protect wood edges against delaminating from moisture. Match (a) widths to wood sheet thickness.



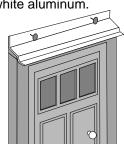






"DC-3" Door Caps - 8'

Door caps protect the molding over doors, and are available in white aluminum.



NOTE: Remember to nail under the shingles and use proper nails — aluminum nails with aluminum edges and galvanized nails with galvanized edges.



Made in U.S.A.

Lancaster, PA 17603 (800)347-2586