

#### Kayak Carrier Foam Blocks Instructions for Part # K-CC-KIT



# General Guidelines 🔨

- It is the user's responsibility to read and follow all instructions.
- Keep these instructions with the product at all times and review before each use.
- It is the responsibility of this product's owner to furnish the instructions to any person that borrows
  or purchases the product.
- Inspect the product before use to ensure it is assembled properly and all parts are in safe working order and free of defects.
- · Never modify this product in any way.
- All circumstances cannot be addressed in these instructions. Please use common sense and practice general safety measures when using this product.
- Parts and/or instructions are subject to change without notice.

# Safety Warnings / !

- This product is designed to carry one kayak only.
- Position the foam blocks so that weight is evenly distributed on the vehicle roof.
- Be sure the car roof, tie down areas, and foam blocks are clean and free of debris. Be sure straps are away from sharp or abrasive surfaces and the vehicle exhaust.
- Always secure the front and rear of the kayak to stable, metal tie down points on the vehicle.
- Failure to properly secure the kayak can result in vehicle damage, serious injury, or death. Do not
  drive the vehicle unless your are sure the kayak is secure and straps are adequately tightened.
- Be sure the kayak is not touching the vehicle after the straps are tightened.
- Be sure your view is not obstructed before driving.
- While traveling, periodically check that all product components and the kayak are properly secured and free of damage. Ensure all straps are tight.
- Be aware that installing a kayak could cause an obstruction to your vehicle antenna or rear hatch door. The antenna may need to be removed and caution should be used if opening the rear hatch.
- Do not take through a car wash.
- To reduce wind noise, twist the tie-down straps before attaching.
- Prolonged use of tie-down straps against a vehicle's finish may wear the paint. To prevent this,
  use padding at the contact points, such as strap protectors or a piece of soft cloth, and be sure the
  contact points are clean.

### **Parts**










Part	Description	Quantity
Α	Foam Block	2
В	Black Cam Buckle Tie-Down Strap	2
С	Tie-Down Rope	2
D	Orange Cam Buckle Tie-Down Strap	2

# **Installation**

Make sure your vehicle roof is clean before installation. Place the foam blocks on the roof of the vehicle, centered and towards the front and rear of the roof.


Using a helper, lift the kayak and carefully place it on the roof of the vehicle. Adjust the foam blocks as needed so the weight is evenly distributed. Make sure the kayak is not touching the vehicle.






**Always** tie down the **front and rear** of the kayak. The included tie-down ropes or cam buckle straps may be used. Attach the tie-downs to a secure, metal tie-down point on the vehicle, such as a tow loop, frame hole, or metal bumper, and a secure point on the kayak, such as a grab handle. Make sure the front and rear tie-downs have even pressure. Be careful to not overtighten.







Straps may wear paint at contact points. To prevent damage, make sure contact points are clean and padded with a strap protector or soft cloth.



Center Tie-Downs: Loop the black cam buckle straps around the center area of the kayak and the vehicle roof, looping them through the open vehicle doors. Tighten each strap securely.

\*Only throw the **non-buckle** side of the strap over the canoe.



## Product Warranty and Liability

**GENERAL PRODUCT WARRANTY:** Products purchased from the Authorized Dealer (original place of purchase) or Merchant ("Dealer") will be free of defects in material and workmanship at the time of receipt, and will meet the specifications stated at the place of purchase transaction or online at the Dealer's website, under normal use and service when correctly installed, operated and maintained. This product warranty is effective for the period of time stated below, unless otherwise stated in the product instructions or depicted in the product advertisement. **All Authorized Dealer warranties are NON-TRANSFERABLE** and cover only the original end purchaser. This limited warranty does not cover products purchased through non-authorized dealers. Non-authorized dealer receipts are not accepted for warranty verification.

\*\*\*Warranty claims must be made directly to the original place of purchase.\*\*\*

**WARRANTY PERIOD:** This warranty remains in force for one year from the date of the product's accepted delivery. The Authorized Dealer offers a one year manufacturer's warranty for most products unless otherwise specified on the product advertisement.

**WARRANTY SERVICE:** The Authorized Dealer will replace any defective or malfunctioning part at no charge, including payment of the shipping costs of parts or replacement product to and from the manufacturer. The purchaser is responsible for labor charges. If the product does not meet specifications as depicted in the advertisement, the Authorized Dealer will refund the full purchase price of the product.

Questions regarding the warranty on a specific product and warranty claims should be directed to the Authorized Dealer with whom the purchase transaction was made.

**WARRANTY LIMITATIONS:** The above warranty does not apply to products that are repaired, modified or altered by any party other than the Authorized Dealer; are subjected to unusual physical stress or conditions (such as overloaded ramps or corrosion), natural disaster, governmental actions, wars, strikes, labor disputes, riots, theft, vandalism, terrorism or any reason beyond reasonable control; are damaged due to improper installation, misuse, abuse, accident or negligence in use, storage, transportation or handling, or tampering; or to products that are considered consumable items or items requiring repair or replacement due to normal wear and tear.

Product should be inspected prior to signing for delivery. Product damage incurred during shipping, unless noted on the Bill of Lading at the time of delivery, renders this warranty void.

**LIMITED LIABILITY:** In no event shall THE AUTHORIZED DEALER be liable to the purchaser or any third party for any indirect, incidental, consequential, special, exemplary or punitive damages arising out of the use of the product, including, without limitation, property damage, loss of value of the product or any third party products that are used in or with the product, or loss of use of the product or any third party products that are used in or with the product.

