TYPES OF BOTTOM GUIDES AVAILABLE

Standard metal floor mounted door guide



Standard floor mounted door guide used with internal slotted doors (dado)

Wall mounted door guide



Optional wall mounted door guide can be used with internal slotted doors (dado) or operate outside guided

Floor mounted door guide



Optional floor mounted door guides with outside guided operation

REPLACEMENT KIT COMPONENTS & OPTIONAL ACCESSORIES AVAILABLE

	Matte Black	Stainless Steel	Bronze	White Nylon	Black Nylon
Straight Strap Hanger	BD550-MB	BD550-SS	BD550-BR		
Top Mount Hanger	BD551-MB	BD551-SS	BD551-BR		
Bent Strap Hanger	BD552-MB	BD552-SS	BD552-BR		
78-3/4" Track	BD5000-07800-MB	BD5000-07800-SS	BD5000-07800-BR		
96" Track	BD5000-9600-MB	BD5000-09600-SS	BD5000-9600-BR		
1-3/4" Wall Spacer	BD350-MB	BD350-SS	BD350-BR		
Door Stops	BD850-MB	BD850-SS	BD850-BR		
Track Joiner for Bi-Parting Doors	BD125-MB	BD125-SS	BD125-BR		
Bypass Hanger 96" (6 Pcs)	BD670-9600-MB	BD670-09600-SS			
Bypass Hanger 76" (5 Pcs)	BD670-7800-MB	BD670-07800-SS			
Door Latch	BD250-MB	BD250-SS	BD250-BR		
Door Pull	BD450-MB	BD450-SS	BD450-BR		
Wall Mount Guide & Double Floor Guides (No Dado)				BD750	
Single Floor Guide (Dado)				BD750	
Anti-Jump Blocks					BD790
Straight Strap Added Door Kit	BD400-100-MB	BD400-100-SS	BD400-100-BR		
Top Mount Strap Added Door Kit	BD400-101-MB	BD400-101-SS	BD400-101-BR		
Bent Strap Added Door Kit	BD400-102-MB	BD400-102-SS	BD400-102-BR		
Carriage Bolts with anchors	BD134-MB	BD134-SS			
Wall Mounting Screws	BD136-SS	BD136-SS			
Easy Clip Soft Close Kit	BDF960-1020-MB (Supported Door Weight - 10-20 kg / 22-44 lbs) BDF960-2040-MB (Supported Door Weight - 20-40 kg / 44-88 lbs) BDF960-4060-MB (Supported Door Weight - 40-60 kg / 88-132 lbs) BDF960-6085-MB (Supported Door Weight - 60-80 kg / 132-187 lbs)				

Note: For drywall installation, it is advised a solid wood block is installed onto the wall before installing any of the barn door hardware kits shown. Doors sold separately. For more information and pricing for accessory hardware options, please contact your sales representative for additional information.



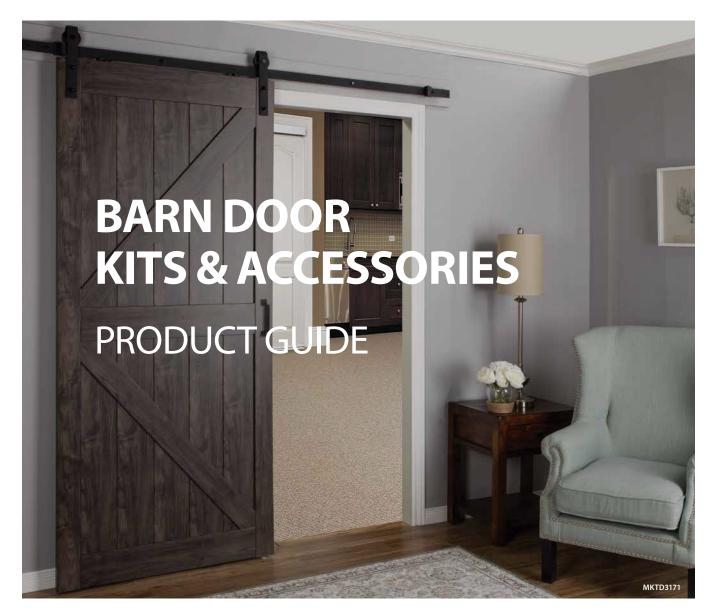
ACME is a leader in the industry of Systems and Hardware (sliding, bi-fold and pocket door), ACME – a brand of $Renin-currently\ manufactures\ and\ provides\ hardware\ systems\ to\ a\ large\ base\ of\ fabricators\ as\ well\ as\ retailers.$

110 Walker Drive Brampton ON L6T 4H6

TEL. 1-800-493-5263 FAX 1-800-481-4659

www.acmesystemsandhardware.com





HARDWARE AVAILABLE IN THREE STRAP DESIGNS AND THREE FINISHES



BD100K Straight Strap Kit Matte Black Finish



BD101K Top Mount Kit Bronze Finish



BARN DOOR KITS & ACCESSORIES PRODUCT GUIDE

BD102K Bent Strap Kit Stainless Steel Finish

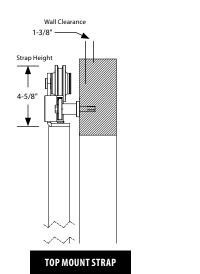
BARN DOOR HARDWARE PRODUCT OVERVIEW

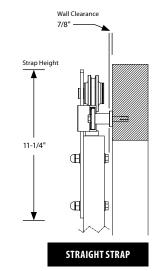
- Choice of carriage bolts with anchors for solid wall installation or wall screws for drywall application
- Standard tracks widths available in 78-3/4" and 96" lengths
- Additional hardware available for Bi-parting and Bypassing applications
- Hanging strap bolts available for doors 1-3/8" and 1-3/4" thick
- 250 lbs. (113.4 kgs.) weight capacity per track
- Standard kits include hardware to hang one single barn door

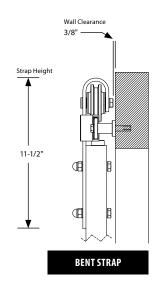
FEATURES & BENEFITS

- Barn door kit includes: hardened steel hanging hardware with matching track and bottom guide options
- No floor track door design keeps opening clear and hazard-free
- Solid wall bolts or drywall hanging screws install the tracks safely and easily
- Multiple use ideal for room divider, passage door or closet

Cross Section








Note: Drawings depict a typical solid wall installation without door trim or use of wood blocking for drywall installation. Typical wood blocking measures 7/8" thickness

Track Lengths Available



Note: Mounting board as shown is recommended for drywall installation

78 3/4" Track Hardware Kits:

- Tracks are supplied with five pre-drilled mounting holes to secure directly onto the wall with matching mounting hardware (not included)
- Ideal for use with one door up to 36" wide for finished openings 28" to 32" wide
- Track joiner holes are pre-drilled at each end of the track for bi-parting option

96" Track Hardware Kits:

- Tracks are supplied with six pre-drilled mounting holes to secure directly onto the wall with matching mounting hardware (not included)
- Ideal for use with one door up to 44" wide or two doors 22" wide each with finished openings 34" to 38" wide

OPTIONAL TRACK ACCESSORIES

Bi-parting Hardware Kits:





BARN DOOR KITS &

ACCESSORIES PRODUCT GUIDE

- Compatible for use with 78-3/4" & 96" tracks
- Ideal for use with two doors up to 44" wide for minimum finished openings of 38" wide
- Available in matching mounting hardware of Matte Black, Bronze and Stainless Steel
- Combines two tracks for wider applications with track joiner shown above

Bypassing Hardware Kits:









- Double application allows two doors to move independently across two tracks
- Ideal for use where the opening is larger than a single door width with limited space
- Slide doors either side to access the opening to maximize your application
- Available in matching mounting hardware of Matte Black, and Stainless Steel