Smooth Fiberglass Doors

EASY SELECTIONS





Value Priced Beautiful Exterior Door Systems



EASY TO SELECT EASY TO PRICE READY TO INSTALL





CHOOSE YOUR GLASS. CHOOSE YOUR DOOR STYLE. IT'S THAT EASY.



Choosing a door that's the right fit for your home, your style and your wallet should be easy. Now, thanks to Feather River Doors' Smooth Fiberglass Doors, it is. This program offers elegant, budget-friendly exterior doors that are easy to love and easy to install, and our smooth fiberglass doors are ready to paint to match any home's décor.

READY-TO-INSTALL

Your Feather River Door is ready to install right out of the box. Designed to fit a standard opening, your door comes pre-assembled in a weather-tight frame for quick and easy installation. And to save you even more time and money, the frame is pre-primed and the door is prepped for easy handle and lockset installation.

SPECIAL ORDERS

Can't find what you're looking for in-stock? No problem! The doors shown in this catalog have pre-selected upgrades that give you a custom door look without a custom door price and timeline.





FEATHER RIVER DOORS

Feather River Doors is an industry leader in high-quality, energy-efficient entry, patio and interior doors that offer superior durability and enduring beauty. Feather River Doors is your assurance that your new door has passed a rigorous quality inspection for both appearance and performance. Featuring beautiful art glass designs, these exterior doors can increase your home's curb appeal—and its value—without breaking your pocketbook.



REST ASSURED

At Feather River Doors, we stand behind each and every door we make. All of these exterior doors come with a limited lifetime warranty. For full details, visit us online at featherriverdoors.com.



What Goes Into a Feather River Door

You can count on our Smooth Fiberglass Doors to increase your home's curb appeal with a beautifully detailed high definition embossed panel and a stylish decorative glass. But, that is not all. Carefully designed for superior performance and durability, you can also enjoy the benefits of fiberglass doors such as low maintenance and energy efficiency.



Primed white jambs are ready to paint and require regular maintenance over the life of the door.

*Comes standard with the Feather River Sill Key[™] System.



Primed White

(Standard Option)

LOW MAINTENANCE: Will not rot or absorb moisture. Insect resistant.

ENERGY EFFICIENT: Less heat transfer vs. common frame materials.

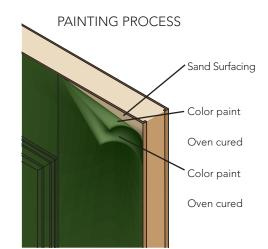


White PVC (Unfinished/Ready to Paint)



Our Easy Selections Paint Options offer you 4 colors for adding dramatic curb appeal without the mess and hassle of having to paint yourself. All you have to do is choose the color you want.





Pure White

Rookwood Shutter Green

PRE-PAINT FEATURES & BENEFITS AND INFORMATION

DURABLE FINISH

We spray on 2 coats of a semi-gloss top coat paint and oven cure between each coat for a durable baked on finish.

ENVIRONMENTALLY FRIENDLY Our process utilizes a Low VOC paint along with the latest "green technology" spray equipment to help reduce solvent emissions that help promote better air quality and a greener environment.

FINISH WARRANTY Our pre-painted doors come with an industry leading 2-Year Finish Warranty. All of our doors are supplied with a touch up bottle.



PRE-COLORED PVC JAMB SYSTEM (Available in 4-9/16" and 6-9/16" widths) (Upgrade Option)

PVC pre-colored jamb system complements our Easy Selections painted door's overall door finish, enhancing it's beautiful aesthetics. The jamb system is made of PVC which prevents rot and does not peel, fade or warp. It is easy to maintain as it doesn't require re-finishing or UV protection over time. The PVC pre-colored jamb system is a great component to the Feather River door system in achieving its maximum performance.



Note: Printer and monitor limitations prevent exact color duplication. Colors shown in the brochure are an approximate representation of the actual color; Actual finished color may vary in tone/shade (darker or lighter) from what is shown in brochure.

Rochester[™]

The Rochester[™] Collection features a stunning field of shimmering cord glass* surrounded by a gray glue chip border. This sporty design is capped with a gentle arch of double granite, seedy and clear bevel glass. The Rochester[™] Collection shines with contemporary patina caming.

*Craftsman Rectangle and Fanlite do not contain cord glass.

STANDARD SPECIFICATIONS:

- Unfinished Prehung Door Ready to Paint
- Left or Right Hand Inswing
- 4%16" Primed Wood Jamb
- Double Bore
- Brickmold

Doors with Sidelites: Come with a continuous head & sill system.

Double Doors: Come with a white aluminum astragal unless ordered with the pre-paint option (will be painted to match door).

STANDARD OPTIONS:

- Unfinished PVC Jamb Ready to Paint
- 6%/16" Jamb
- Outswing
- No Brickmold

UPGRADE OPTIONS:

- 4 Easy Selections Paint Colors 🚯
- Pre-Colored PVC Jamb







HALF LITE



All Doors and Sidelites in the 6'8" Rochester™ Collection are ENERGY STAR certified for all 50 states

SINGLE DOOR



3/4 Oval



Center Arch



Half Lite







SINGLE DOOR w/ONE SIDELITE











DOUBLE DOORS













» All Single and Double Doors are available in 6/8" Height Only; 36" or 32" Widths
» All Single Door w/ Sidelite(s) are available in 6/8" Height Only; 36" Width with 14" or 12" Sidelite(s)

Mission Pointe[™]

COLLECTION

Classic and transitional, the Mission Pointe[™] Collection features a traditional diamond design and provides a high degree of obscurity through the extensive use of fluted, glue chip and granite glass. The Mission Pointe[™] Collection is offered in zinc caming.

STANDARD SPECIFICATIONS:

- Unfinished Prehung Door Ready to Paint
- Left or Right Hand Inswing
- 49⁄16" Primed Wood Jamb
- Double Bore
- Brickmold

Doors with Sidelites: Come with a continuous head & sill system.

••••••••••••••••••

Double Doors: Come with a white aluminum astragal unless ordered with the pre-paint option (will be painted to match door).

STANDARD OPTIONS:

- Unfinished PVC Jamb Ready to Paint
- 6%16" Jamb
- Outswing
- No Brickmold

UPGRADE OPTIONS:

- 4 Easy Selections Paint Colors 🗈
- Pre-Colored PVC Jamb



8



CAMING: **ZINC** · PRIVACY RATING: 8



3/4 OVAL IN ROOKWOOD SHUTTER GREEN



All Doors and Sidelites in the 6'8" Mission Pointe™ Collection are ENERGY STAR certified for all 50 states

SINGLE DOOR



Full Lite



3/4 Oval



Center Arch





SINGLE DOOR w/ONE SIDELITE











DOUBLE DOORS









2

Ň

SINGLE DOOR w/TWO SIDELITES



» All Single and Double Doors are available in 6/8" Height Only; 36" or 32" Widths » All Single Door w/ Sidelite(s) are available in 6/8" Height Only; 36" Width with 14" or 12" Sidelite(s)

Ņ

Sapphire[™]

The Sapphire[™] Collection creates refined charm with a clear beveled glass design accented with the privacy of glue chip glass. Framed by a granite glass border, this simple design is perfect for those who cherish elegance and symmetry. The Sapphire[™] Collection is offered in patina caming.

STANDARD SPECIFICATIONS:

- Unfinished Prehung Door Ready to Paint
- Left or Right Hand Inswing
- 49⁄16" Primed Wood Jamb
- Double Bore
- Brickmold

Doors with Sidelites: Come with a continuous head & sill system.

Double Doors: Come with a white aluminum astragal unless ordered with the pre-paint option (will be painted to match door).

STANDARD OPTIONS:

- Unfinished PVC Jamb Ready to Paint
- 6%16" Jamb
- Outswing
- No Brickmold

UPGRADE OPTIONS:

- 4 Easy Selections Paint Colors 🚯
- Pre-Colored PVC Jamb





CAMING: PATINA · PRIVACY RATING: 7



FULL LITE DOUBLE DOORS



All Doors and Sidelites in the 6'8" Sapphire™ Collection are ENERGY STAR certified for all 50 states

SINGLE DOOR



Full Lite



3/4 Oval



Center Arch





SINGLE DOOR w/ONE SIDELITE











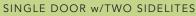
DOUBLE DOORS



008

Ŷ

Ц





¢.

1

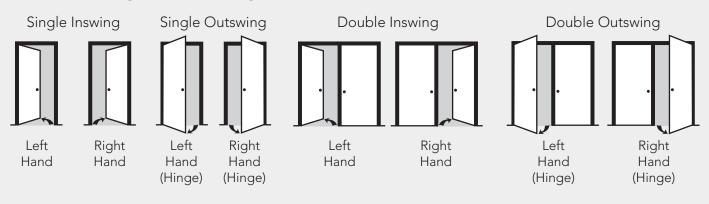
4

» All Single and Double Doors are available in 6/8" Height Only; 36" or 32" Widths » All Single Door w/ Sidelite(s) are available in 6/8" Height Only; 36" Width with 14" or 12" Sidelite(s)

Rough Opening Chart

Nominal Door Width	Nominal Door Height	Prehung Unit Size	Rough Opening	Brickmold Opening	Jamb Type	
36"	6/8	37–1/2" x 81–5/8"	38–1/4" x 82–1/8"	40" x 82–7/8"	Wood, PVC	
32"	6/8	33–1/2" x 81–5/8"	34–1/4" x 82–1/8"	36" x 82–7/8"	Wood, PVC	
			1	1		
36"–14" SL	6/8	52–1/2" x 81–5/8"	53–1/4" x 82–1/8"	55" x 82–7/8"	Wood	
36"–12" SL	6/8	50–1/2" x 81–5/8"	51–1/4" x 82–1/8"	53" x 82–7/8"	Wood	
36"–14" SL	6/8	53" x 81–5/8"	53–3/4" x 82–1/8"	55–1/2" x 82–7/8"	PVC	
36"–12" SL	6/8	51" x 81–5/8"	51–3/4" x 82–1/8"	53–1/2" x 82–7/8"	PVC	
36"–14" SL	6/8	67–1/2" x 81–5/8"	68–1/4" x 82–1/8"	70" x 82–7/8"	Wood	
36"–12" SL	6/8	63–1/2" x 81–5/8"	64–1/4" x 82–1/8"	66" x 82–7/8"	Wood	
36"–14" SL	6/8	68–1/2" x 81–5/8"	69–1/4" x 82–1/8"	71" x 82–7/8"	PVC	
36"–12" SL	6/8	64–1/2" x 81–5/8"	65–1/4" x 82–1/8"	67" x 82–7/8"	PVC	
72" (36–36)	6/8	74" x 81–5/8"	74–3/4" x 82–1/8"	76–1/2" x 82–7/8"	Wood, PVC	
64" (32–32)	6/8	66" x 81–5/8"	66–3/4" x 82–1/8"	68–1/2" x 82–7/8"	Wood, PVC	

Door Swing & Handing – Viewed From Outside



Energy Ratings Chart 6/8 Smooth Style Fiberglass Entry Doors & Sidelites

ТҮРЕ	SWING	CI ATING		1/4 Lite ≤ 410 sq in		1/2	1/2 Lite ≤ 900 sq in		3/4 Lite ≤ 391 sq in		Full Lite > 1100 sq in	
	SWING	GL	GLAZING		SHGC	U-factor		SHGC	U-factor	SHGC	U-fact	or SHGC
Door	Inswing	Triple Pane -	Triple Pane - Decorative Glass		0.10	0.24		0.18	N/A	N/A	0.30	0.31
Sidelite	Outswing		Decorative Glass	N/A	N/A	N	I/A	N/A	0.25	0.16	N/A	N/A
Air Leakage ≤ 0.3 cfm/ft²												
NFRC S Designa		1/4 Lite \leq 410 sq in	1/2 Lite ≤ 900 sq in	Full Lite > 1100 sq in		l in	NFRC Size Designation			$3/4$ Lite ≤ 391 sc		Certified in Northern &
Feather I Door Desc	rintion	Fanlite, 3/4 Oval, Center Arch, Craftsman Rectangle	Half Lite	Full Lite				Feather River Sidelite Description		Full Lite (Smooth 14"/12")		North-Central Zone

Door Builder

Go to featherriverdoors.com Click on "Door Builder"

SHOP FOR YOUR NEW ENTRY DOOR AT THE COMFORT OF YOUR HOME Follow a few simple instructions and browse a wide selection of doors from your computer.

VISUALIZE YOUR NEW DOOR

Use the Home View button to visualize your new door in a house style similar to yours. Or check for its curb appeal with the Curb View button.

ORDERING IS EASY

Print out your final selection to bring to the nearest Home Depot store where a millwork specialist will place your order.



Feather River Doors has always been committed to providing the "greenest" program and product since our introduction.

Manufacturing - We use 100% CFC free foam and environmentally friendly blowing agents to prevent depletion of the ozone layer. Most of our door slabs are made as molded open panel which reduces the cutout waste that ends up in landfills.

Recycling - All of our facilities keep to strict recycling standards. Everyone from our manufacturing floor to office personnel practice and encourage recycling.

Merchandising – Today, Feather River Door's literature are printed on FSC certified materials with recycled content. We are committed to incorporating recycled materials into our packaging as well.


















EASY TO SELECT » EASY TO PRICE » READY TO INSTALL

Value Priced





