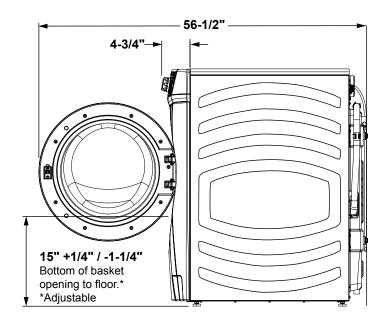
GFW850SSN/SPN

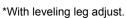
 $GE^{\tiny{\circledR}}$ 5.0 cu. ft. Capacity Front Load ENERGY STAR $^{\tiny{\circledR}}$ Steam Washer with SmartDispense $^{\tiny{\intercal}}$ and UltraFresh Vent System with OdorBlock $^{\tiny{\intercal}}$

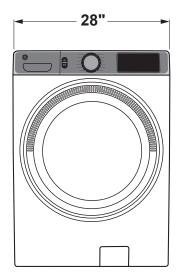
DIMENSIONS AND INSTALLATION INFORMATION (IN INCHES)

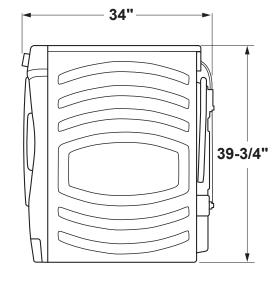
ELECTRIC RATING	
120V	11.0A, 60Hz

INSTALLATION INFORMATION: For complete information, see installation instructions packed with your washer.













GFW850SSN/SPN

 GE^{\circledR} 5.0 cu. ft. Capacity Front Load ENERGY STAR $^{\circledR}$ Steam Washer with SmartDispense $^{\urcorner}$ and UltraFresh Vent System with OdorBlock $^{\urcorner}$

SPECIAL INSTALLATION REQUIREMENTS:

STACKED INSTALLATION:

-Brackets for stacking dryer over washer are not included with the washer. Order part no. ${\it GFA28KITN}.$

ALCOVE OR CLOSET INSTALLATION:

- -If your dryer is approved for installation in an alcove or closet, it will be stated on a label on the dryer back.
- -The dryer MUST be exhausted to the outside.
- -Minimum clearances between dryer cabinet and adjacent walls or other surfaces are: 0" all sides and top.*
- -Closet doors must be louvered or otherwise ventilated and must contain a minimum of 60 sq. in. of open area equally distributed. If this closet contains both a washer and a dryer, doors must contain a minimum of 120 sq. in. of open area equally distributed.
- -No other fuel-burning appliance shall be installed in the same closet with a gas dryer.

BATHROOM OR BEDROOM INSTALLATION:

- -The dryer MUST be exhausted to the outdoors.
- -The installation must conform with the local codes, or in the absence of local codes, with the National Electric Code and National Fuel Gas Code, ANSI Z223.

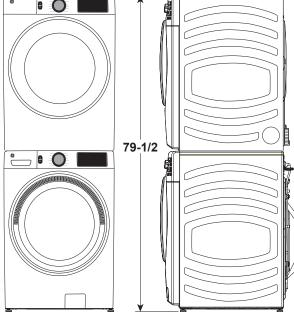
MINIMUM CLEARANCE OTHER THAN ALCOVE OR CLOSET INSTALLATIONS:

-Minimum clearances to combustible surfaces 0" all sides and top.*

FOR MORE INFORMATION ON VENTING KITS AND ACCESSORIES, PLEASE CALL 1-800-GE-CARES.

*For improved performance, a 1/2" clearance is suggested on each side.

STACKED DIMENSIONS (IN INCHES)



PEDESTAL DIMENSIONS (IN INCHES)

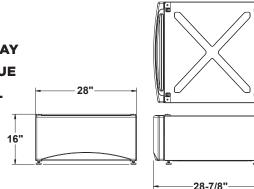
GFP1528PNDG - DIAMOND GRAY

GFP1528PNRS - SAPPHIRE BLUE

GFP1528PNSN - SATIN NICKEL

GFP1528SNWW - WHITE

This optional 16" pedestal raises the door opening and height of the washer or dryer.





GFW850SSN/SPN

 $GE^{\mathbb{B}}$ 5.0 cu. ft. Capacity Front Load ENERGY STAR $^{\mathbb{B}}$ Steam Washer with SmartDispense $^{\mathbb{T}}$ and UltraFresh Vent System with OdorBlock $^{\mathbb{T}}$

FEATURES AND BENEFITS

UltraFresh Vent System With OdorBlock™ – The first and only UltraFresh Vent System with OdorBlock™ eliminates excess moisture to help prevent odors ensuring your washer stays fresh and clean.

Microban® antimicrobial technology – Built into components including the gasket, dispenser and draining system delivers protection that lives on load after load.

SmartDispense[™] Technology – Save time and make laundry effortless with an intelligent dispenser that holds up to 32 loads of detergent and automatically dispenses the right amount each time.

1 Step Wash + Dry - Wash and dry a small load in your washer, eliminating the need to transfer clothes to the dryer.

Built-in WiFi – Start, stop and monitor your laundry from anywhere while receiving real-time notifications and updates.

Dynamic Balancing Technology (dBT^{m}) – Our patented, time saving technology senses and re-balances uneven loads during the spin cycle, providing a quiet wash.

Reversible door - Easily reverse your washer and dryer door for superior installation flexibility.

PowerSteam – Safely penetrates deep into fabric fibers, loosening stains to deliver enhanced cleaning performance.

Sanitize $^+$ Allergen $^-$ Industry-first cycle sanitizes fabrics to kill 99% of common bacteria and allergens such as dust mites.

Model GFW850SSNWW - White

Model GFW850SPNDG - Diamond Gray

 $Model\ GFW850SPNRS-Sapphire\ Blue$







