## **Care and Maintenance**

Dust with a soft, dry cloth.Do not use abrasive cleaner. To clean mirror, spray a small amount of glass cleaner onto a lint-free cloth and wipe mirror clean.

## **Notice**

- \* Please make sure that you have all parts indicated before you begin assembly of this item
- \* This item should be assembled on a soft surface to prevent scratching the finish during assembly
- \*This item may require periodic tightening

## **Part List and Hardware List**

Piece	Description	Picture	Quantity
A	Legs		4 X
В	Iron Frame		1 X
С	Stretcher		1 X
D	Feet		4 X
E	Glass Top		1 X
F	Screws		8 X



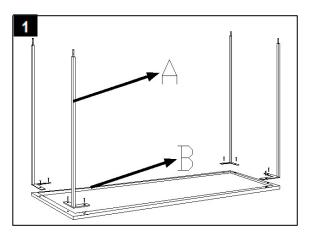
Model # FOX2546A

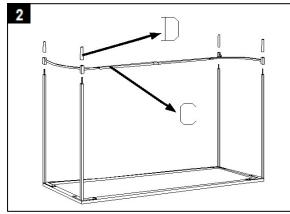
Product Dimensions: 63"W x 16"D x 32"H

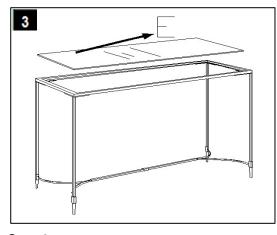


## **Preparation**

Before beginning assembly of product, make sure all parts are present. Compare parts with package contents list and hardware contents list. If any part is missing or damaged, do not attempt to assemble the product. Estimated Assembly Time: 10 minutes.







Step 1 using 8 Screws.

Step 2 D) together as shown in the picture.

Step 3 Assemble the Legs(A) Iron Frame(B) together Assemble the Legs(A) Stretcher(C) and Feet(Carefully turn over the table and place the Glass Top(E)