## Maestro (150W)

This list only shows bulbs currently available on the market. For a list of all compatible bulbs visit lutron.com/ledfinder.



Philips-A19 Model # 477638 60W Equivalent/ 8.50W



Philips-A19 Model # 477612 40W Equivalent/ 6.00W



Philips-A19 Model # 323582692102; 9290011840 60W Equivalent/ 9.50W (2700K)



Philips-A19 Model # 9290018162 40W Equivalent/ 8.50W (2200K)



Philips-BR30 Model # 473843 11.00W (2700K)



Ecosmart-R20 Model # 1003025702 50W Equivalent/ 8.00W



Ecosmart-R20 Model # 1003025802 50W Equivalent/ 8.00W



EcoSmart-Downlight Model # NB01aA10FR1-279 60W Equivalent/ 10.00W (2700K)









Philips-A19 Model # 479576 60W Equivalent/ 9.50W Soft White Cree-A19 Model # SA19-08127MDFD-12DE26-1 9.35W

Philips-A19 Model # 479550 40W Equivalent/ 5.50W Philips-G25 Model # 469767 60W Equivalent/ 6.00W (2700K)



Philips-A19 Model # 469734 60W Equivalent/ 8.50W



Cree-PAR38 Model # TPAR38-1503025FH25-12DE2( 19.00W (3000K)



Cree-PAR38 Model # TPAR38-1503040FH25-12DE2( 19.00W (3000K)

Cree-PAR38 Model # TPAR38-1803040FH25-12DE2( 19.00W (3000K)

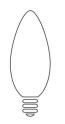








Philips-G25 Model # 469759 40W Equivalent/ 5.00W Soft Ecosmart-A19 Model # A7A19A40WESD02 40W Equivalent/ 5.30W (2700K) Philips-Candle Model # 477802 25W Equivalent/ 2.50W Soft White Philips-Candle Model # 477810 25W Equivalent/ 2.50W



Philips-Candle Model # 477836 40W Equivalent/ 4.50W



Philips-Post Light Model # 458620 60W Equivalent/ 7.00W Soft



Philips-A19 Model # 475715 40W Equivalent/ 6.00W



Philips-A19 Model # 479568 40W Equivalent/ 5.50W (5000K)





Philips-Post Light Model # 9290011822 60W Equivalent/ 7.00W Soft Philips-PAR30L Model # 471318 75W Equivalent/ 10.00W

Ecosmart-Candle

(2700K)

W27 LP E26 120 3PK

40W Equivalent/ 4.00W

Model # ECS B11 CA 40WE



Ecosmart-G25 Model # FG-03147 40W Equivalent/ 4.00W



Philips-A21 Model # 459065 14.00W



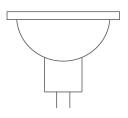
Philips-A21 Model # 9290011839 14.00W




Philips-G16.5 Model # 477877 25W Equivalent/ 2.70W



Ecosmart-A19 Model # A7A19A75WESD09 75W Equivalent/ 13.00W









Ecosmart-GU10 Model # A6GU10M35WESD02 4.50W Ecosmart-PAR16 Model # A6PR16M35WESD04 4.50W Philips-Candle Model # 457119 4.50W Philips-R20 Model # 456995 6.00W



Philips-PAR38 Model # B01N2HCPWC 15.00W Warranty on your Lutron 100 W C-L dimmer or 150 W C-L dimmer or 250 W C-L dimmer will be void if used with bulbs that are not on this Lutron compatible bulb list.

Please note: Bulb variations in lamp design and construction affect performance. Bulb manufacturers can modify their bulbs at any time, without notice to Lutron. This prevents Lutron from ensuring ongoing compatibility. For up-to-date specifications, performance, and/or any related recall information about the bulb, please visit the bulb manufacturer's website.

This document provides information from manufacturers who are not Lutron agents or affiliates. The listing of a manufacturer or the existence of any external link to another website does not suggest that Lutron is endorsing the linked company, its products and/or its services. Purchasers should ask appropriate questions and request references before buying any products and/or entering a contract with any party. The information contained in this document is intended for illustrative and comparative purposes only, and is subject to change at any time. Lutron does not warrant that (a) the list of manufacturers is all-inclusive; (b) the information is complete, up-to-date, accurate and/or error-free; (c) the products and Lutron controls listed will always be compatible; and (d) that the information provided will be a viable or appropriate solution for your project needs. You are entirely responsible for and assume all risk for the use of the information.