MJSI Pebble Tile Specification

Mid-Polished Pebble Tiles 12" x 12"

- · Constructed of polished river pebbles on mesh backing
- 5 square feet per case /case weight = 25lbs
- Installed using standard thin set/tile adhesive and grout



Black White Mixed Sliced High-Polished Pebble Tiles 12" x 12"

- Constructed of sliced high polished river pebbles on mesh backing
- 5 square feet per case /case weight = 25lbs
- Installed using standard thin set/tile adhesive and grout



Sliced High-Polished Pebble Tiles 12" x 12"


- Constructed of sliced high polished river pebbles on mesh backing
- 5 square feet per case /case weight = 25lbs
- Installed using standard thin set/tile adhesive and grout



MJSI Pebble Tile Specification


Natural Pebble Tiles 12" x 12"

- · Constructed of natural river pebbles on mesh backing
- 5 square feet per case /case weight = 25lbs
- Installed using standard thin set/tile adhesive and grout



Sliced and Honed Pebble Tiles 12" x 12"


- Constructed of sliced and honed river pebbles on mesh backing
- 5 square feet per case /case weight = 25lbs
- Installed using standard thin set/tile adhesive and grout



MJSI Pebble Tile Specification

Natural Stacked Pebble Tiles 12" x 12"

- Constructed of natural river pebbles on mesh backing
- 5 square feet per case /case weight = 25lbs
- Installed using standard mastic for wall setting



Natural Mosaic Pebble Tiles 12" x 12"

- Constructed of stone mosaic on mesh backing
- 5 square feet per case /case weight = 25lbs
- Installed using standard thin set/tile adhesive and grout

