Samsung FlexDry™ Dryer

7.5 cu. ft. Capacity DOE



Available Colors



Black Stainless Steel (shown)



White

Signature Features

FlexDry™

• Two dryers in one lets you dry delicates and everyday garments at the same time.

Delicate Dryer

• Flat dry delicates, sweaters, and accessories to prevent items from shrinking and fabric damage.

Multi-Steam Technology

• Steam away wrinkles, odors, bacteria, and static.



FlexDry™ with Delicate Dryer



Multi-Steam Technology

Tumble Dryer Features

- Steam
- Vent Sensor
- Wi-Fi Connectivity
- Eco Dry
- Sensor Dry
- Smart Care
- Stainless Steel Drum
- 9 Preset Dry Cycles
- 11 Options

- 4 Temperature Settings
- Interior Drum Light
- Ice Blue LED Display

Convenience

- Child Lock
- Filter Check Indicator
- Door Lock

Delicate Dryer Features

- Wi-Fi Connectivity
- Smart Care
- Drying Rack
- 4 Preset Dry Cycles
- 6 Options

Convenience

• Child Lock

DVE55M9600V

SAMSUNG

Samsung FlexDry™ Dryer

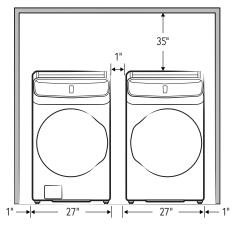
7.5 cu. ft. Capacity DOE

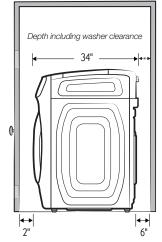
Installation Specifications

If the washer and dryer are installed together or the dryer alone, the closet front must have two unobstructed air openings for a combined minimum total area of 72-inch.² Your washer alone does not require a specific air opening.

Alcove or closet installation

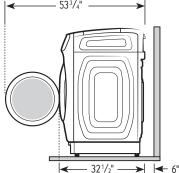
Minimum Clearance for Closet and Alcove Installations:

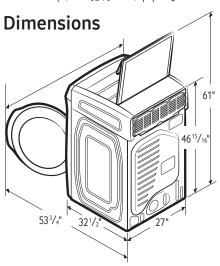


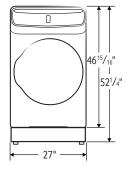


*Required spacing (External exhaust elbow may require additional space.)

Installation with pedestal







4-Way Venting

Tumble Dryer

9 Preset Dry Cycles:

Refresh, Wrinkle Away, Steam Sanitize, Normal, Heavy Duty, Permanent Press, Delicates, Time Dry, Air Fluff

11 Options:

Eco Dry, Adjust Time (up), Adjust Time (down), Anti Static, Mixed Load Bell, Smart Control, Smart Care, Drum Light, Child Lock, Sound, Wrinkle Prevent

4 Temperature Settings:

High, Medium, Low, Extra Low

4 Dry Levels:

Very Dry, More Dry, Normal Dry, Damp Dry

Delicate Dryer

4 Preset Dry Cycles:

Wool, Shirt/Blouse, Undergarment, Accessory

6 Options:

Time+, Air Dry, Smart Control, Smart Care, Child Lock, Sound

Warranty

One (1) All Year Parts and Labor

Product Dimensions & Weight (WxHxD)

Dimensions: 27" x $46^{15}/_{16}$ " x $32^{1}/_{2}$ "

Weight: 165 lbs

Shipping Dimensions & Weight (WxHxD)

Dimensions: $29^{9}/_{16}$ " x $50^{1}/_{4}$ " x $34^{11}/_{16}$ "

Weight: 173.8 lbs

Electric Black Stainless Steel White	Model # DVE55M9600V DVE55M9600W	UPC Code 887276197531 887276197555
Gas Black Stainless Steel White	DVG55M9600V DVG55M9600W	887276197593 887276197609
Matching Washer Black Stainless Steel White	WV55M9600AV WV55M9600AW	887276196923 887276196930