# RF260BEAESR

## 26 cu. ft. French Door Refrigerator with Filtered Ice Maker

## **Features**

- Large Capacity 26 cu. ft.1
- Additional Filtered Ice Maker in the Freezer
- High-Efficiency LED Lighting
- Twin Cooling Plus®
- ENERGY STAR®-Compliant
- CoolSelect Pantry<sup>™</sup> with Temperature Control
- Power Freeze and Power Cool Options
- Two Humidity-Controlled Crispers
- Tempered Glass Spill-Proof Shelves
- Gallon Door Bins
- EZ-Open Handle™ on Freezer Door
- Auto Pull-Out Upper Freezer Drawer

<sup>1</sup>25.5 cu. ft. measured as per Department of Energy.

## Convenience

- CoolTight Door
- Door Alarm
- Water Filter Indicator
- Removable Ice Caddy



**ENERGY STAR®-rated:** CEE Tier 1 (10% more efficient than Federal Standard) 620 kWh/yr






French Door Design



CoolSelect Pantry<sup>™</sup> with Temperature Control

#### **Available Colors**



## **Signature Features**

## COOLSELECT PANTRY™

 Provides additional temperature control for your food storage needs with Quick Cool, Thaw and Soft Freeze, Chill Mode, and Cool Mode options.

## TWIN COOLING PLUS®

- Refrigerator air is kept at higher, near-commercial-grade humidity levels to keep perishable fruits and vegetables fresher longer.
- Drier freezer air means less freezer burn for better-tasting frozen foods.

#### HIGH-EFFICIENCY LED LIGHTING

- High-efficiency design beautifully lights up the interior so you're able to quickly spot what you want.
- Sleek design saves more space than traditional incandescent light bulbs.



Ranked "Highest in Customer Satisfaction with French Door Refrigerators, in a Tie."\* -J.D. Power

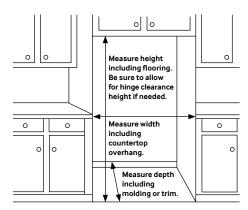
## RF260BEAESR

## 26 cu. ft. French Door Refrigerator with Filtered Ice Maker

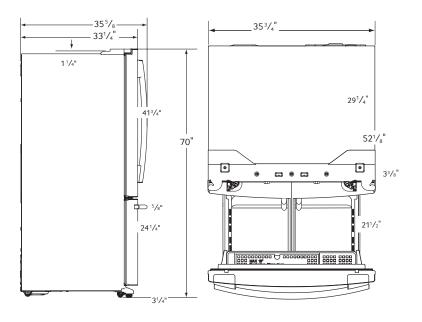
## **Installing Your Refrigerator**

- 1. Measure the height, width and depth of the opening, making sure to include baseboards, molding tile, countertop overhang, etc. Check to be sure there is enough room to open the door (consider walls, islands or other obstacles when measuring).
- 2. Refer to illustration below to determine dimensions.
- 3. Allow 2" of clearance on hinge side of refrigerator when installing next to a wall where handle may make contact.
- 4. Allow 1" minimum clearance at rear for proper air circulation and water/electrical connections. Allow a 3/8" minimum clearance at sides and top for ease of installation.
- 5. Ensure each door and entryway in the home is wide enough for the refrigerator to be moved through easily.

Please note: The following dimension and cutout information is for planning purposes only. For complete installation details consult manual packed with product, or download manual online at samsung.com.



## **Dimensions**



## Total Capacity: 25.5 cu. ft.

## Refrigerator: 17.5 cu. ft.

- CoolSelect Pantry<sup>™</sup> with Temperature Control
- 2 Humidity-Controlled Crispers
- 5 Tempered Glass Spill-Proof Shelves
- 6 Clear Door Bins
  - Right Door: 3 Gallon Bins
  - Left Door: 3 Gallon Bins
- High-Efficiency LED Lighting

## Freezer: 8.0 cu. ft.

- EZ-Open Handle™
- 1 Large Opaque Bin with Divider
- Auto Pull-Out Upper Drawer
- Filtered Ice Maker (Cubed)
- High-Efficiency LED Lighting

#### Accessories

Water Filter: HAF-CIN

#### Warranty

One (1) Year Parts and Labor on Refrigerator Five (5) Years Parts and Labor on Sealed Refrigeration System Only\* Ten (10) Years Parts and Five (5) Years Labor on Digital Inverter Compressor

## **Product Dimensions & Weight**

Dimensions (WxHxD with hinges, handles and doors):  $35^3/_4$ " x 70" x  $35^5/_8$ "

Dimensions (WxHxD without hinges and door):  $35^{3}/_{4}$ " x  $68^{5}/_{8}$ " x  $29^{1}/_{4}$ "

Dimensions (WxHxD with hinge and door, no handle):  $35^3/_4$ " x 70" x  $33^1/_4$ "

Weight: 289.9 lbs.

## Shipping Dimensions & Weight (WxHxD)

Dimensions:  $38^{5}/_{8}$ " x  $75^{3}/_{4}$ " x  $36^{1}/_{4}$ "

Weight: 316.3 lbs.

| Color                 | Model#      | UPC Code     |
|-----------------------|-------------|--------------|
| Stainless Steel       | RF260BEAESR | 036725590175 |
| Black Stainless Steel | RF260BEAESG | 887276181783 |
| White                 | RF260BEAEWW | 036725590205 |
| Black                 | RF260BEAEBC | 036725590199 |



<sup>\*</sup>Samsung received the highest numerical score for French door refrigerators in a tie in the proprietary J.D. Power 2014 Kitchen Appliance Study™. Study based on 15,380 total responses measuring 10 French door refrigerators brands and measures opinions of consumers about their new appliance purchased in the past 24 months. Proprietary study results are based on experiences and perceptions of consumers surveyed in January-March 2014. Your experiences may vary. Visit jdpower.com.

<sup>\*</sup>Compressor, evaporator, condenser, drier, connecting tubing.