

# INSTALLATION IDEAS 12 in. x 24 in.

Large format tile is a simple way to give your floors or walls a clean, contemporary look. With fewer materials and grout lines, it's easy to plan and install. Design it your way or try one of our proven patterns.

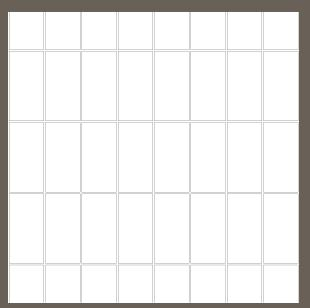
# 

\*Accounts for overages and waste when installing tile



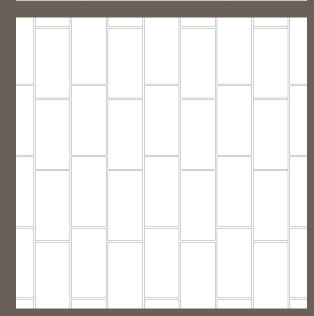
sq. ft. of tile





#### Rectangular Grid


Pieces	Size	Percent (%)
50	12 in. x 24 in.	100



### Brickwork 1/5 Offset

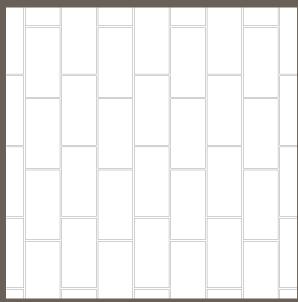
Pieces	Size	Percent (%)
50	12 in. x 24 in.	100

Pieces and percent coverage are for every 100 sq. ft



### Staggered Brickwork

Pieces	Size	Percent (%)
50	12 in. x 24 in.	100



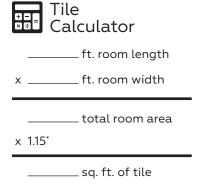
## Brickwork 1/3 Offset

Pieces	Size	Percent (%)
50	12 in. x 24 in.	100



# INSTALLATION IDEAS 12 in. x 24 in.

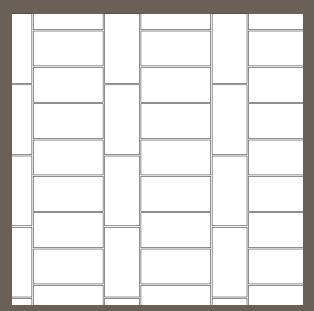
Large format tile is a simple way to give your floors or walls a clean, contemporary look. With fewer materials and grout lines, it's easy to plan and install. Design it your way or try one of our proven patterns.






\*Accounts for overages and waste when installing tile





#### Horizontal Corridor


Pieces	Size	Percent (%)
50	12 in. x 24 in.	100



### 1 x 2 Rectangular

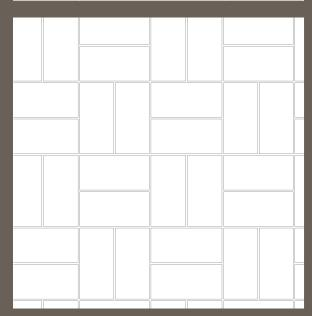
Pieces	Size	Percent (%)
50	12 in. x 24 in.	100

Pieces and percent coverage are for every 100 sq. ft.



### Herringbone

Pieces	Size	Percent (%)
50	12 in. x 24 in.	100



### 2 x 2 Rectangular

Pieces	Size	Percent (%)
50	12 in. x 24 in.	100