## GEARWRENCH®

FORGE AHEAD



**Storage Products** 



# GEARWRENCH F

GEARWRENCH GSX Tool Storage products are built for the day-to-day needs of professional users. Designed with durability, access and maximum storage capacity in mind, they provide superior tool storage solutions for the toughest work environments. GSX tool chests, cabinets, and tool carts are designed to optimize even the most advanced user's workspace and include features like a textured coated finish, integrated power strips, heavy-duty industrial casters, and aluminum drawer pulls. When paired with our full line of mechanics hand tools, GEARWRENCH GSX Tool Storage products cover the needs of every level of a professional user.

**GOOGEARWRENCH** 



- Cabinet and chest made from 20 gauge steel for strength and durability
- Gas charged lift support struts supports easy lid opening and closing
- Black foam mat liner included for each drawer and top storage space for chests & cabinets to protect surfaces and contents
- Tubular barrel lock and key for added security and protection of chest contents
- Drawers made from 22 gauge steel for strength and durability

 Heavy duty industrial PP casters – 2 fixed and 2 swivel, providing easy mobility of the cabinet. Each caster weight rated at 450 lbs.



- Power strip with 4 outlets,
   2 USB ports, mounted inside lid with on/off switch
- Trigger lock system drawer release allows drawers to naturally open and close
- Ball bearing slides offer exceptional load capacity and easy slide action
- Auto return sliding drawer system for added protection of drawer contents
- Textured coated paint finish offers increased resistance to corrosion, weather and staining

83243 & 83245 41" Chest and Cabinet

### **Tool Chests**







Part #	Description	Overall Width	Overall Depth	Overall Height	Weight	Total Storage Capacity	Till Width	Till Depth	Till Height	Power Strip
83240	26" 4 Drawer Tool Chest	26"	16"	20.7"	81 lbs	5117 in <sup>3</sup>	23.9"	16.6"	3.7"	No
83242	36" 5 Drawer Tool Chest	35.7"	17.8"	23"	115.8 lbs	10067.1 in <sup>3</sup>	33.2"	17.7"	10.4"	Yes
83244	41" 5 Drawer Tool Chest	40.6"	17.8"	23"	127.2 lbs	11376.3 in <sup>3</sup>	38"	17.7"	10.4"	Yes

83240 - 26" 4 Drawer Chest								
Drawer Description	Drawer Width	Drawer Depth	Drawer Height	Drawer Load Weight				
Тор	22.8"	13.8"	2"	100 lbs				
Middle 1	22.8"	14.1"	3.3"	100 lbs				
Middle 2	22.8"	14.1"	3.8"	100 lbs				
Bottom	22.8"	14.1"	3.8"	100 lbs				

83242 - 36" 5 Drawer Chest								
Drawer Description	Drawer Width	Drawer Depth	Drawer Height	Drawer Load Weight				
Top Left	14.7"	15"	3"	100 lbs				
Middle Left	14.7"	15"	3"	100 lbs				
Bottom Left	14.7"	15"	3"	100 lbs				
Top Right	14.7"	15"	3"	100 lbs				
Bottom Right	14.7"	15"	6.1"	200 lbs				

83244 - 41" 5 Drawer Chest				
Drawer Description	Drawer Width	Drawer Depth	Drawer Height	Drawer Load Weight
Top Left	20.7"	15"	3"	100 lbs
Middle Left	20.7"	15"	3"	100 lbs
Top Right	13.7"	15"	3"	100 lbs
Middle Right	12.7"	15"	3"	100 lbs
Bottom	36.8"	15"	6.1"	100 lbs

## Tool Cabinets







83241 26" Cabinet

83243 36" Cabinet

83245 41" Cabinet

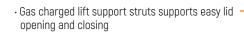
Part #	Description	Overall Width	Overall Depth	Overall Height	Weight	Total Storage Capacity
83241	26" 5 Drawer Tool Cabinet	26.7"	18.2"	37.2"	118.4 lbs	8586 in <sup>3</sup>
83243	36" 6 Drawer Tool Cabinet	36.2"	18.2"	38.6"	158.8 lbs	13057.24 in <sup>3</sup>
83245	41" 11 Drawer Tool Cabinet	41.1"	18.2"	41.4"	208.3 lbs	13636.33 in <sup>3</sup>

83241 - 26" 5 Drawer Cabinet								
Drawer Description	Drawer Width	Drawer Depth	Drawer Height	Drawer Load Weight				
Тор	23.1"	15"	2.5"	100 lbs				
Middle 1	23.1"	15"	3.3"	100 lbs				
Middle 2	23.1"	15"	3.3"	100 lbs				
Middle 3	23.1"	15"	6.1"	100 lbs				
Bottom	23.1"	15"	9.7"	100 lbs				

83242 - 36" 6 Drawer Cabinet								
Drawer Description	Drawer Width	Drawer Depth	Drawer Height	Drawer Load Weight				
Top Left	31.9"	15"	3"	100 lbs				
Middle 1	31.9"	15"	3″	100 lbs				
Middle 2	31.9"	15"	3"	100 lbs				
Middle 3	31.9"	15"	3"	100 lbs				
Middle 4	31.9"	15"	6.1"	200 lbs				
Bottom	31.9"	15"	9.2"	200 lbs				

83244 - 41" 11 Drawer Cabinet				
Drawer Description	Drawer Width	Drawer Depth	Drawer Height	Drawer Load Weight
Тор	36.8"	15"	4.8"	100 lbs
Top Left	20.7"	15"	3"	100 lbs
Middle Left 1	20.7"	15"	3"	100 lbs
Middle Left 2	20.7"	15"	3"	100 lbs
Middle Left 3	20.7"	15"	6.1"	100 lbs
Bottom Left	20.7"	15"	9.2"	200 lbs
Top Right	13.7"	15"	3"	100 lbs
Middle Right 1	13.7"	15"	3″	100 lbs
Middle Right 2	13.7"	15″	3"	100 lbs
Middle Right 3	13.7"	15"	6.1"	100 lbs
Bottom Right	13.7"	15"	9.2"	200 lbs

#### **Tool Carts**



- · Power strip with 4 outlets, 2 USB ports, mounted inside lid with on/off switch
- Built side screwdriver storage for easy access to screwdriver handle items



 $\cdot$  Coated finish inner arc side handle providing resistance protection and ease to move cart

- Tubular barrel lock and key for added security and protection of chest contents
- Aluminum drawer pulls supports easier drawer opening, exclusive to GSX series
- Textured coated paint finish provides offers resistance to corrosion, weather and staining

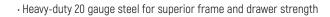
83246 35" 7 Drawer Tool Cart



Part #	Description	Overall Width	Overall Depth	Overall Height	Weight	Total Storage Capacity
83246	35" 7 Drawer Tool Cart with Lift Top	35"	20"	39"	213 lbs	16244.6 in <sup>3</sup>

Drawer Description	Drawer Width	Drawer Depth	Drawer Height	Drawer Load Weight
Тор	30"	18"	2.9"	100 lbs
Middle 1	30"	18"	2.9"	100 lbs
Middle 2	30"	18"	2.9"	100 lbs
Middle 3	30"	18"	2.9"	100 lbs
Middle 4	30"	18"	2.9"	100 lbs
Middle 5	30"	18"	2.9"	100 lbs
Bottom	30"	18"	6.1"	200 lbs

#### **Tool Carts**





Pdit#	Description	Overall width	Overall Depth	Overall neight	Weight	Total Storage Capacity
83169	Mobile Work Station	42.5"	25.4"	41"	317 lbs	18,895 in <sup>3</sup>
Dra	awer Description	Drawer Width	Drawer Depth	Drawer	r Height	Drawer Load Weight

Drawer Description	Drawer Width	Drawer Depth	Drawer Height	Drawer Load Weight
Тор	36.8"	15"	4.8"	100 lbs
Top Left	20.7"	15"	3"	100 lbs
Middle Left 1	20.7"	15"	3"	100 lbs
Middle Left 2	20.7"	15"	3"	100 lbs
Middle Left 3	20.7"	15"	6.1"	100 lbs
Bottom Left	20.7"	15"	9.2"	200 lbs
Top Right	13.7"	15"	3"	100 lbs
Middle Right 1	13.7"	15"	3"	100 lbs
Middle Right 2	13.7"	15"	3"	100 lbs
Middle Right 3	13.7"	15"	6.1"	100 lbs
Bottom Right	13.7"	15"	9.2"	200 lbs

### Tool Carts



- Each drawer built 14% larger and stronger
- $\cdot$  External power tool rack provides easy access

- · Corner bumpers minimize damage to the cart or surroundings

· Simple and fast assembly without any loose nuts or washers

Smooth bottom tray and durable - side storage is ideal to hold a range of items



83167 32" 2 Drawer Tool Cart

· Larger, heavy-duty polyurethane casters

• 5 year limited warranty

Description	Overall Width	Overall Depth	Overall Height	Weight	Total Storage Capacity
33" 4 Drawer Tool Ca	art 33"	21.1"	41.7"	153.3lbs	650 lbs
awer Description	Drawer Width	Drawer Depth	Drawer	Height	Drawer Load Weight
Till	31.7"	18.5"	4.9	3"	100 lbs
	33° 4 Drawer Tool Co	33° 4 Drawer Tool Cart 33°  wer Description Drawer Width	33° 4 Drawer Tool Cart 33° 21.1°  wer Description Drawer Width Drawer Depth	33° 4 Drawer Tool Cart 33° 21.1° 41.7°  wer Description Drawer Width Drawer Depth Drawer	33° 4 Drawer Tool Cart 33° 21.1° 41.7° 153.3ibs  wer Description Drawer Width Drawer Depth Drawer Height

Drawer Description	Drawer Width	Drawer Depth	Drawer Height	Drawer Load Weight
Till	31.7"	18.5"	4.9"	100 lbs
Top Left	13.2"	17.4"	2.7"	100 lbs
Top Right	13.2"	17.4"	2.7"	100 lbs
Middle 1	27.5"	17.4"	2.7"	100 lbs
Bottom Drawer	27.5"	17.4"	6.7"	100 lbs
Bottom Tray	32.1"	20.2"	3.2"	100 lbs

Part #	Description	Overall Width	Overall Depth	Overall Height	Weight	Total Storage Capacity
83167	33" 2 Drawer Tool Cart	32.5"	20.5"	41"	110.5lbs	450 lbs

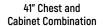
Drawer Description	Drawer Width	Drawer Depth	Drawer Height	Drawer Load Weight
Till	31.7"	18.5"	4.9"	100 lbs
Top Drawer	27.5"	17.4"	2.7"	100 lbs
Bottom Drawer	27.5"	17.4"	2.7"	100 lbs
Bottom Tray	32.1"	20.2"	3.2"	100 lbs

## GEARWRENCH F



26" Chest and **Cabinet Combination** 







Apex Tool Group, LLC 1000 Lufkin Road, Apex, NC 27539

www.apextoolgroup.com

©2020 Apex Tool Group, LLC



36" Chest and



	26" Chest & Cabinet Combination	36" Chest & Cabinet Combination	41" Chest & Cabinet Combination
Chest Part #	83240 - 26" 4 Drawer Chest	83242 - 36" 5 Drawer Chest	83244 - 41" 5 Drawer Chest
Cabinet Part #	83241 - 26" 5 Drawer Cabinet	83243 - 36" 6 Drawer Cabinet	83245 - 41" 11 Drawer Cabinet
Total Storage Capacity	13703 in <sup>3</sup>	23124.34 in <sup>3</sup>	25012.63in <sup>3</sup>

(O)