

Design Guide



Live Your Best Life—Outdoors

Design and technology are at the core of everything we do at TimberTech. We make our products better, stronger, smarter, and more beautiful so you have the options to suit your unique style. Our drive to innovate in the outdoor living industry sets us apart as design leaders. More than that, we're focused on bringing your design vision for your outdoor living space to life. Choose from a wide variety of colors, wood grains, and widths to create unique designs that impress — all backed by the industry's best warranties.

We are TimberTech[®] and we Go Against the Grain[™]

Table Of Contents

Start With The Basics	4-5
Color Overview	6-7
Variegation & Finishes	8-9
Width Options	10-16
Refined Railing	17
Design's The Limit	
Classic Styles	20-27
Reimagined Styles	
Adventurous Styles	
Color Combinations	
Decking & Railing Considerations	
Start Your Project	51

Decking & Railing 101

Designing your ideal outdoor space doesn't have to be difficult. Use this guide in tandem with your catalog or **TimberTech.com** to kick off your project.

Get familiar with the design terms you'll be using to work with a contractor and complete your project. With this guide helping you plan your design project, there's no need to be overwhelmed by the nitty-gritty details of choosing your decking and railing.

So, use our quick tips - and your natural style sense - to start confidently speaking the same language as a deck designer and bring your vision to life.




COLOR OVERVIEW

Style Starts With Color

When it comes to your outdoor living space, you have a lot of options to choose from. Start by selecting the decking hue that

speaks to you.



TIDAL SAND[™] BROWNSTONE BROWNSTONE

WARM TAN HUES —



BROWN HUES —



ORANGE-RED HUES -



RED-BROWN HUES -



VARIEGATION AND FINISHES

Design is in the Details

From unique color mixes to one-of-a-kind wood grain patterns,

there are a range of style options available to you. See our catalog or

TimberTech.com to match the collection with your preferred options

from this page.

COLOR VARIEGATIONS

Highlights and lowlights within the boards offer a range of coloring. Same color shown side-by-side for each category.



MONOCHROMATIC

M O D E R A T E L Y V A R I E G A T E D

HIGHLY VARIEGATED VARIEGATED CASCADING

WOOD GRAIN PATTERNS & FINISHES -

Ranging from subtle to complex, representing a variety of wood species and treatments.

STRAIGHT GRAIN PRIME COLLECTION, PREMIER COLLECTION

DUAL-EMBOSSED GRAIN TERRAIN COLLECTION"

CATHEDRAL GRAIN ARBOR COLLECTION®, HARVEST COLLECTION®, RESERVE COLLECTION

WIRE-BRUSHED FINISH VINTAGE COLLECTION®

HAND-SCRAPED FINISH LEGACY COLLECTION

Do Decking Differently

Standard width decking is not the standard anymore. You can now choose narrow or wide width boards to add a touch of the unexpected — and an element of style. Follow the wide width flooring trend making its way outdoors. Tap into the coastal vibe with narrow width decking. Or, turn up the volume on your deck design by mixing and matching all three widths.

WIDE WIDTH

STANDARD WIDTH

NARROW WIDTH

NARROW WIDTH - 3.5"

Take your taste for sleek lines from the inside of your home to your outdoor deck with narrow width boards.




WIDE WIDTH

STANDARD WIDTH

With La

STANDARD WIDTH - 5.5"

The same technological superiority and design versatility but in the classic width we all know and love.



WIDE WIDTH - 7.25"

It's time you think big for your outdoor living space. Opt for wide width deck boards that show off your style. REFINED RAILING

Endless Design Options

Mix and match rails, infills, and caps to suit your style.



Design's The Limit

So, our design experts put together stunning suggestions of deck colors and perfectly placed patterns. Bookmark your favorite deck design or mix and match different style elements to make your outdoor living space uniquely yours. We have everything you need to get started.



LET YOUR IMAGINATION RUN WILD 19





SINGLE WIDTH

Spice up classic deck design with wide width decking. This width has taken over indoor flooring and is putting a gorgeous spin on traditional deck design.


WIDTHS: Narrow, Standard, or Wide STYLE: Classic COMPLEXITY: Easy

	1		



COMPATIBLE PRODUCTS			BOARD WIDTHS	
TimberTech® AZEK®	Harvest [®] , Arbor [®]	Full Deck	Standard (5.5")	
TimberTech® AZEK®	Vintage [®] , Harvest ^{®*}	Full Deck	Standard (5.5") or Wide (7.25")	
TimberTech® AZEK®	Vintage®	Full Deck	Narrow (3.5"), Standard (5.5") or Wide (7.25")	
TimberTech® PR0™	All	Full Deck	Standard (5.5")	
TimberTech® EDGE™	All	Full Deck	Standard (5.5")	

*Slate Gray and Brownstone available in Wide Width



Design Considerations:

- Works with any color decking or architectural style
- 2. Use a matching color of fascia boards and risers for a uniform look
- 3. Turn the design by a few degrees to create a diagonal deck that uses a single width

Install Considerations:

- 1. Requires standard labor
- 2. Only needs standard framing for any width board
- 3. See more installation directions at timbertech.com/installation-help

See our catalog or **TimberTech.com** to find the collection with the options you prefer.

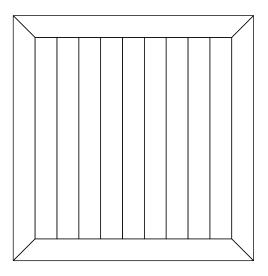




PICTURE FRAME

Add a touch of the unexpected to a classic deck design by adding a picture frame border.


WIDTHS: Narrow, Standard, or Wide STYLE: Classic COMPLEXITY: Moderate





COMPATIBLE Products	DECK Collections	LOCATION	BOARD WIDTHS	
TimberTech® AZEK®	Harvest [®] , Arbor [®]	Inside + Frame	Standard (5.5")	
TimberTech® AZEK®	Vintage®, Harvest®*	Inside + Frame	Standard (5.5") or Wide (7.25")	
TimberTech® AZEK®	Vintage®	Inside + Frame	Narrow (3.5"), Standard (5.5") or Wide (7.25")	
TimberTech® PR0™	All	Inside + Frame	Standard (5.5")	
TimberTech® EDGE™	All	Inside + Frame	Standard (5.5")	

*Slate Gray and Brownstone available in Wide Width



Design Considerations:

- Add a subtle or dramatic accent color for the border
- 2. Work in extra dimension using two boards or a wide width board to frame it out
- 3. Match the color of fascia and riser boards to the border for a cohesive look

Install Considerations:

- 1. Requires standard labor
- 2. Only needs standard framing for any width board
- 3. See more installation directions at timbertech.com/installation-help

See our catalog or **TimberTech.com** to find the collection with the options you prefer.






THE ASSORTMENT

Mix up your deck design by using multiple widths in the same color for a fun take on traditional decking.

WIDTHS: Narrow, Standard, & Wide STYLE: Reimagined COMPLEXITY: Easy



COMPATIBLE Products	DECK Collections	LOCATION	BOARD WIDTHS
TimberTech® AZEK®	Vintage®, Harvest®* Inside		Standard (5.5") or Wide (7.25")
TimberTech® AZEK®	Vintage®	Inside	Narrow (3.5"), Standard (5.5") or Wide (7.25")



Design Considerations:

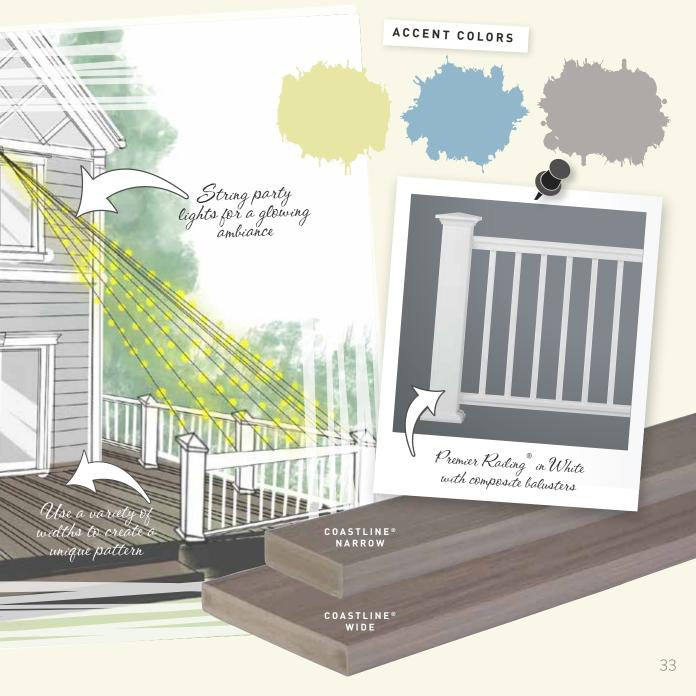
- Adds eye-catching interest to an otherwise simple backyard
- 2. Use a picture frame border to finish off the look
- Turn the design by a few degrees to create a one-of-a-kind diagonal pattern

Install Considerations:

- 1. Requires standard labor
- 2. Simply needs standard framing for any width board
- 3. See more installation directions at timbertech.com/installation-help

See our catalog or **TimberTech.com** to find the collection with the options you prefer.





THE PINSTRIPE


Make a style statement with an interesting pinstripe design that showcases narrow and wide widths.

WIDTHS: Narrow & Wide STYLE: Reimagined COMPLEXITY: Easy

1						
1						
1						
1						
1						
1						
1						
1						
1						
1						
1						
1						
1						
1						
1						
1						
1						
1						
1						
1						
1						
1						
1						
1						
1						
1						
1						
1						
1						
1						
1						
1						
1						
1						
1						
1						



COMPATIBLE PRODUCTS			BOARD WIDTHS	
TimberTech® AZEK®	Vintage®	Inside	Narrow (3.5") + Wide (7.25") Combo	



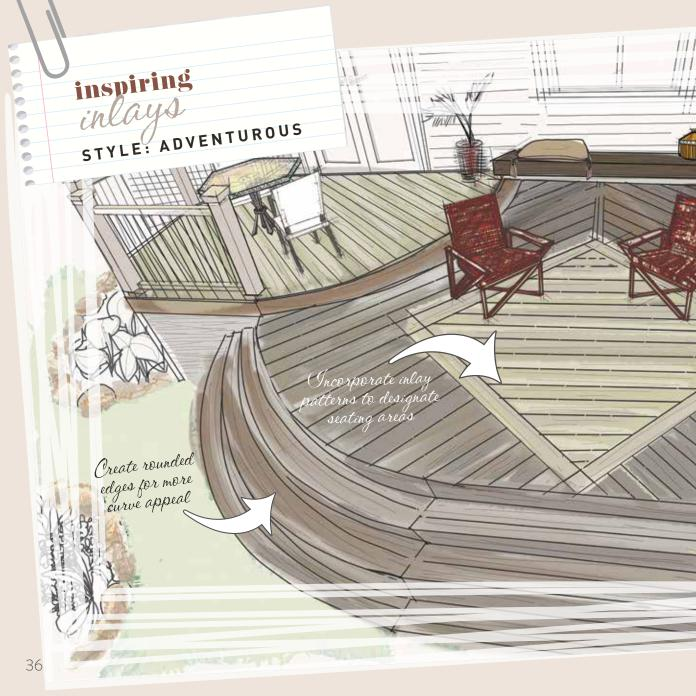
Design Considerations:

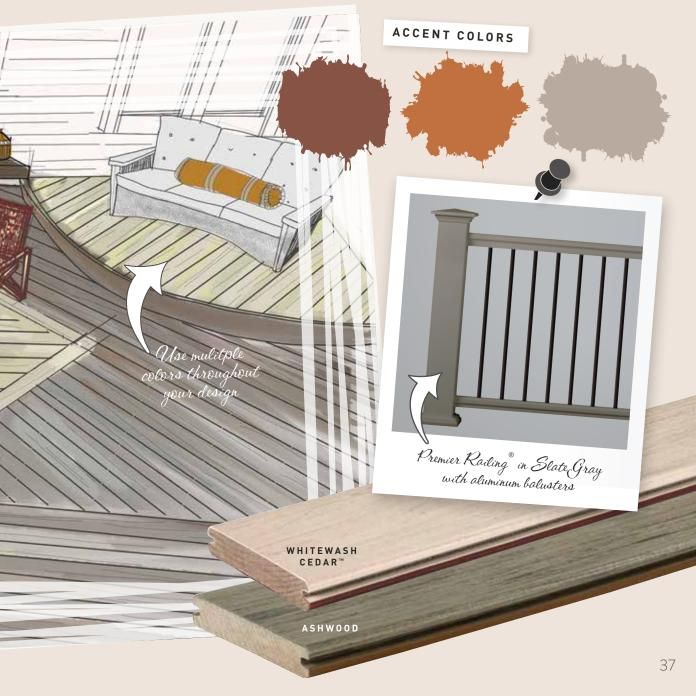
- 1. Perfect symmetry for a sleek, modern vibe
- 2. Use two colors to play up the striped effect
- 3. Match your fascia to your deck color for a uniform look

Install Considerations:

- 1. Requires standard labor
- 2. Simply needs standard framing for any width board
- 3. See more installation directions at timbertech.com/installation-help

See our catalog or **TimberTech.com** to find the collection with the options you prefer.

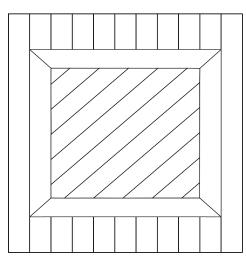




INSPIRING INLAYS

Designate a focal point on your deck with a thoughtful inlay. This conversation piece is guaranteed to impress guests.

WIDTHS: Narrow, Standard, or Wide STYLE: Adventurous COMPLEXITY: Advanced





COMPATIBLE PRODUCTS	DECK Collections	LOCATION	BOARD WIDTHS
TimberTech® AZEK®	Harvest [®] , Arbor [®]	Inside + Frame	Standard (5.5")
TimberTech® AZEK®	Vintage [®] , Harvest ^{®*}	Inside + Frame	Standard (5.5") or Wide (7.25")
TimberTech® AZEK®	Vintage®	Inside + Frame	Narrow (3.5"), Standard (5.5") or Wide (7.25")
TimberTech® PR0™	All	Inside + Frame	Standard (5.5")
TimberTech® EDGE™	All	Inside + Frame	Standard (5.5")

*Slate Gray and Brownstone available in Wide Width



Design Considerations:

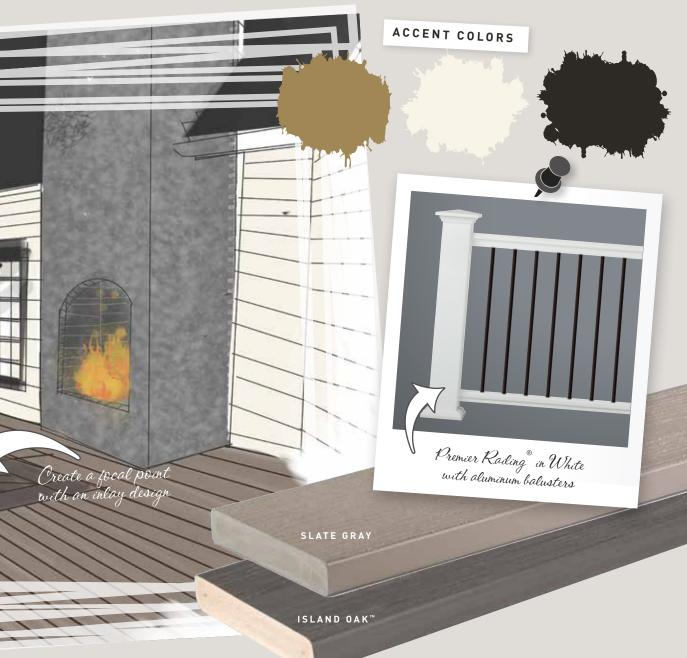
- 1. Use contrasting colors for a dramatic effect
- 2. Putting a border on the inlay allows for more delineation
- 3. Use inlays to create gathering areas on an otherwise expansive deck

Install Considerations:

- 1. Requires moderate labor
- 2. May require more framing and additional install time
- 3. See more installation directions at timbertech.com/installation-help

See our catalog or **TimberTech.com** to find the collection with the options you prefer.

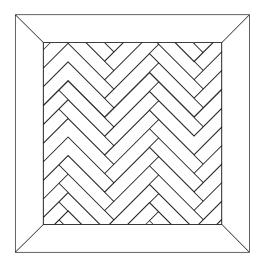




THE HERRINGBONE

Refine your design with a one-of-a-kind inlay that makes a stylish impression.

WIDTHS: Narrow, Standard, or Wide STYLE: Adventurous COMPLEXITY: Advanced





COMPATIBLE PRODUCTS	DECK Collections	LOCATION	BOARD WIDTHS
TimberTech® AZEK®	Harvest [®] , Arbor [®]	Inlay + Frame	Standard (5.5")
TimberTech® AZEK®	Vintage [®] , Harvest ^{®*}	Inlay + Frame	Standard (5.5") or Wide (7.25")
TimberTech® AZEK®	Vintage®	Inlay + Frame	Narrow (3.5"), Standard (5.5") or Wide (7.25")
TimberTech® PR0™	All	Inlay + Frame	Standard (5.5")
TimberTech® EDGE™	All	Inlay + Frame	Standard (5.5")

*Slate Gray and Brownstone available in Wide Width



Design Considerations:

- 1. Use an intricate inlay to create a gathering area on an otherwise expansive deck
- 2. Add another color or two to make the inlay pop
- 3. Putting a border on the inlay allows for more delineation

Install Considerations:

- 1. Requires skilled labor
- 2. Requires substantially more framing and additional install time
- 3. See more installation directions at timbertech.com/installation-help

See our catalog or **TimberTech.com** to find the collection with the options you prefer.

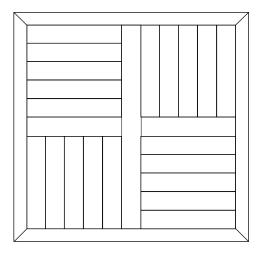




TASTEFUL TILES

Take your deck tiles from edge to edge with this bold and beautiful deck design.

WIDTHS: Narrow, Standard, or Wide STYLE: Adventurous COMPLEXITY: Advanced





COMPATIBLE Products	DECK Collections	LOCATION	BOARD WIDTHS
TimberTech® AZEK®	Harvest [®] , Arbor [®]	Inside + Frame	Standard (5.5")
TimberTech® AZEK®	Vintage [®] , Harvest ^{®*}	Inside + Frame	Standard (5.5") or Wide (7.25")
TimberTech® AZEK®	Vintage®	Inside + Frame	Narrow (3.5"), Standard (5.5") or Wide (7.25")
TimberTech® PR0™	All	Inside + Frame	Standard (5.5")
TimberTech® EDGE™	All	Inside + Frame	Standard (5.5")

*Slate Gray and Brownstone available in Wide Width



Design Considerations:

- 1. Make a style statement without saying a word
- 2. Choose a darker border color to set your tiles apart from each other
- Consider using multiple widths or colors to make your deck truly unique

Install Considerations:

- 1. Requires skilled labor
- 2. Requires more framing than standard decks and additional install time
- 3. See more installation directions at timbertech.com/installation-help

See our catalog or **TimberTech.com** to find the collection with the options you prefer.

COLOR COMBINATIONS

It's 2019 — decks don't have to be just one color any longer. With over 35 decking colors available, you can mix and match our brilliant colors any way you'd like — or choose your favorite combinations that our design experts can't stop raving about.



COASTLINE® + DARK HICKORY



Combine with **Premier Railing**[®] in Black with Composite Balusters





 $\underline{\mbox{A8}}$ Cypress® + dark hickory

Combine with Contemporary Rail in Black with Cable Infill







Combine with Impression Rail Express® in Dark Bronze with Glass Infill



MOCHA + PECAN



Combine with **Classic Composite Series with RadianceRail**® Top Rail in Kona® with Aluminum Baluster Infill





Combine with **RadianceRail Express**® in Black with Composite Balusters

DECKING & RAILING CONSIDERATIONS

Bring your backyard vision to life when you build your ideal deck and pair it with the perfect railing. Before you break ground on your build, take the following questions into consideration.

- Consider the architectural style and color story of your existing home. Which decking and railing combos would best complement them?
- If you're planning for a deck with an adventurous design, have you found a contractor that has experience with complex builds?
- When it comes to railing, are you looking to keep your views unobstructed with something minimal or make a bold style statement?
- > Which railing profile do you prefer: classic millwork, modern and minimalist, or a sleek drink rail?

START YOUR PROJECT

Let's get you all decked out! Whether you're just starting to dream about your ideal deck or are ready to create a customized design that wows, we're here to help kick off your project using this page, **TimberTech.com**, or the catalog..

STEP 1 Choose your decking.
Deck board color(s):
Deck board width: 🗌 NARROW (3.5") 🗌 STANDARD (5.5") 🗌 WIDE (7.25")
(Narrow and wide widths only available in Vintage Collection®.)
STEP 2 Select a railing to stand apart from average decks.
Railing name:
Infill type and color:
STEP 3 Consider embedded lighting for ambiance or our DrySpace [™] system for second level decks Lighting: YES NO DrySpace: YES NO
Now that you've been inspired, make your vision come to life using our Deck Designer tool at TimberTech.com/Design/Deck-Designer or price out your project using our Cost Calculator at TimberTech.com/Design/Cost-Calculator today.
Find additional inspiration at TimberTech.com/DesignCenter to keep the creativity flowing.



1330 W. Fulton Street, Suite 350 Chicago, IL 60607

LIT-DESIGNGUIDE REV 12/19