



DUSK-TO-DAWN

SPEC SHEET



UL wet listed die-cast aluminum construction with borosilicate glass lens or UV stabilized polycarbonate diffuser complete with stainless steel hardware. Mounts to standard 4 inch square electrical junction boxes. Alternate junction box mounting possible via universal mounting ring. Ingress resistant gasket included.

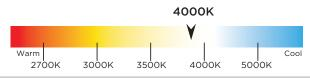
• Same footprint as traditional HID fixtures • Premium brand LEDs (Philips® chips depending on SKU) and YG® driver technology • Dimming option available • Precision die-cast Aluminium • Wet location rated fixture for outdoor use • Chip and fade resistant powder coat finish in any color • Precision prismatic reflector • Industrial grade, Standard button Photocell available

LED

MOUNTING	Wall Mount		
FREQUENCY	50-60 HZ		
THD	<20%		
PF	>0.9		
AMBIENT OPERATING RANGE	-20~40°C		
INPUT VOLTAGE	120-277V		
EFFICACY	>125 LM/W		
LED CHIP	Philips® LED		
DRIVER	YG® driver technology		
PHOTOCELL	Yes		
DIMMABLE	YES (0-10V)		
DRIVER EFFICIENCY	>85%		
STANDARD LIFETIME	Design minimum 50,000 hours		
STANDARD WARRANTY	5 Years		
WATER PROOFING GRADE	IP65		
WEIGHT	1.76 lbs		
DIMENSIONS	11" × 6.9" × 5.2"		

LIGHTING PERFORMANCE

LIGHT APPEARANCE (CCT)



*All results according to IESNA - LM79-2008 *Light Output reported as total integrated lumens (light source & fixture)

PRODUCT PERFORMANCE AT A GLANCE

SYSTEM WATTAGE	LED WATTAGE	LUMENS	LP/W	CRI	REPLACES (MH)
20W	18W	2500 lm	125 lm/w	≥70	70W

HOUSING

FINISH

Paint is bronze.

Die cast aluminum housing with UV-stabilized vandal-resistant polycarbonate precision lens.

Fade, weather, and abrasion resistant,

cured, triglycidyl isocyanurate (TGIC)

textured polyester powdercoat finish.

electrostatically applied, thermally

IP RATING & LISTINGS

LED light engine is weather proof rated IP65.

DLC, cULus

APPLICATION

Suitable for outdoor applications such as residential, light commercial, apartments, carports, driveways, parking lots, building perimeters, loading areas, driveways.

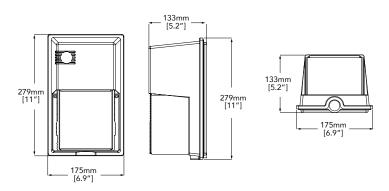


Maintenance-Free, Light Shines Brighter & Lasts Up 5 years

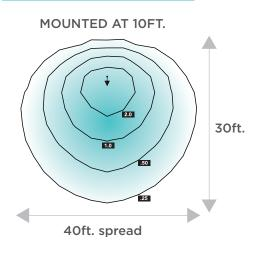




PRODUCT LINE DRAWING



2D PHOTOMETRIC VIEW

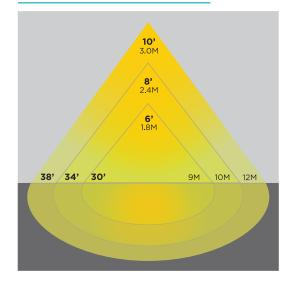


APPLICATIONS



SUGGESTED MOUNTING HEIGHT: 6-12FT. (1.8-3.7M)

3D PHOTOMETRIC VIEW





Maintenance-Free, Light Shines Brighter & Lasts Up 5 years