

RUST-OLEUM® HOME

TRANSFORMING YOUR OUTDATED INTERIOR FLOORS HAS NEVER BEEN EASIER!



LIFE'S TOUGHEST MOMENTS

FORMULATED TO WITHSTAND

•TRUSTED QUALITY SINCE 1921• RUST-OLEUM® HOME

Laundry Rooms Mud Rooms **Basements** Playrooms Kitchens Entryways Bedrooms Bathrooms

May be Used on Bare, Painted or Sealed Surfaces

immediately. 🛕 **WARNING:** Cancer and Reproductive Harm – www.P65Warnings.ca.gov.

PRECAUTIONS: Do not take internally. Use only with adequate ventilation. Do not breathe dust, vapors or spray mist. Ensure fresh air entry during application and drying. Close container after each use. Avoid contact with skin and

eyes. Wash thoroughly after handling. First Aid: If you experience difficulty in breathing, leave area to obtain fresh air.

If continued difficulty is experienced, get medical assistance immediately. In case of contact, immediately flush skin

with soap and water and eyes with plenty of water. If swallowed, do not induce vomiting. Get medical attention

Ceramic Tile

Hardwood

Vinyl

Porcelain Tile

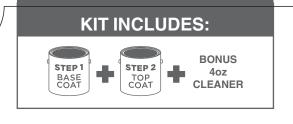
ANY FLOOR Laminate Concrete Linoleum

2-STEP SYSTEM **APPLICATION** (Clean surface before application. Cleaner Included)

floor with no stripping, sanding or priming. Clear Top Coat provides superior protection and desired sheen in a single

Base Coat provides color **CURE TIME:** 7 Days Before Returning Heavy Furniture and extreme bond to any

RUST-OLEUM CORPORATION 11 Hawthorn Pkwy., Vernon Hills, IL 60061 866-765-4474 rustoleum.com/rohome Made in USA | Hecho en E.U.A. ©2020 Rust-Oleum Corporation 360870 0120



SPECIFICATIONS KIT COVERAGE: 100 Sq. Ft. (White Requires 2 Coats) BASE COAT DRY TIME: 6 Hours Before Applying Top Coat **TOP COAT DRY TIME:** 24 Hours for Foot Traffic

☐ 3/8" Nap Roller Sleeve ☐ Roller Pole

☐ 1/4" Nap Roller Sleeve ☐ Painter's Tape ☐ Roller Frame ☐ Paint Tray







STRIPPING SANDING PRIMING

1 - Quart Base Coat 1 - Quart Top Coat 1 - 4 oz Cleaner WHITE / TINT BASE COAT

MAY BE TINTED AT THE
PAINT COUNTER SEMI-GLOSS TOP COAT

RUST-OLEUM®
HOME

FLOOR COATING TRANSFORMS INTERIOR TILE, VINYL, WOOD & MORE STRIPPING SANDING PRIMING

1 - 4 OZ -Cleaner Caution: Eye and skin irritant. This kit contains the following Chemical that may be harmful if misused: sodium metasilicate, read cautions on individual containers carefully. Keep out of reach of

MAY BE TINTED AT THE PAINT COUNTER

SEE TOP FOR DETAILS

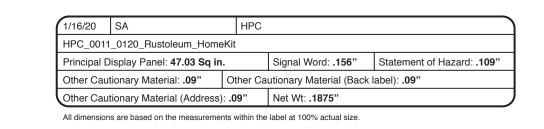
WHITE / TINT BASE

BASE COAT

SEMI-GLOSS TOP COAT

EASY 2 STEP SYSTEM

COVERS UP TO





TRANSFORMING YOUR OUTDATED INTERIOR FLOORS HAS NEVER BEEN EASIER!



FORMULATED TO WITHSTAND LIFE'S TOUGHEST MOMENTS

•TRUSTED QUALITY SINCE 1921• RUST-OLEUM® HOME

Laundry Rooms Mud Rooms **Basements** Playrooms Kitchens Entryways Bedrooms Bathrooms

ANY FLOOR Ceramic Tile Laminate Porcelain Tile Concrete Hardwood Linoleum

Vinyl May be Used on Bare, Painted or Sealed Surfaces

immediately. 🛕 **WARNING:** Cancer and Reproductive Harm – www.P65Warnings.ca.gov.

PRECAUTIONS: Do not take internally. Use only with adequate ventilation. Do not breathe dust, vapors or spray mist. Ensure fresh air entry during application and drying. Close container after each use. Avoid contact with skin and

eyes. Wash thoroughly after handling. First Aid: If you experience difficulty in breathing, leave area to obtain fresh air.

If continued difficulty is experienced, get medical assistance immediately. In case of contact, immediately flush skin

with soap and water and eyes with plenty of water. If swallowed, do not induce vomiting. Get medical attention

2-STEP SYSTEM **APPLICATION**

Base Coat provides color

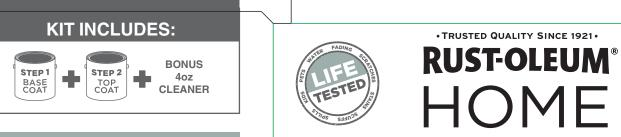
(Clean surface before application. Cleaner Included)

and extreme bond to any floor with no stripping, sanding or priming. Clear Top Coat provides

RUST-OLEUM

CORPORATION

superior protection and desired sheen in a single ☐ Roller Frame



1 - Quart Base Coat 1 - Quart Top Coat 1 - 4 oz Cleaner

MATTE TOP COAT

SPECIFICATIONS KIT COVERAGE: 100 Sq. Ft. (White Requires 2 Coats) BASE COAT DRY TIME: 6 Hours Before Applying Top Coat **TOP COAT DRY TIME:** 24 Hours for Foot Traffic **CURE TIME:** 7 Days Before Returning Heavy Furniture

☐ 3/8" Nap Roller Sleeve ☐ Roller Pole ☐ 1/4" Nap Roller Sleeve ☐ Painter's Tape ☐ Paint Tray

360098 WHITE MATTE 11 Hawthorn Pkwy., Vernon Hills, IL 60061 866-765-4474 rustoleum.com/rohome Made in USA | Hecho en E.U.A. ©2020 Rust-Oleum Corporation 360869 0120





FLOOR COATING

EASY 2 STEP SYSTEM

COVERS UP TO

WHITE / TINT BASE

BASE COAT

MATTE

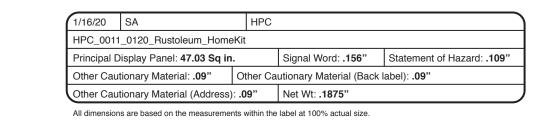
MAY BE TINTED AT THE PAINT COUNTER

SEE TOP FOR DETAILS



MAY BE TINTED AT THE PAINT COUNTER WHITE / TINT BASE COAT

1 - 4 OZ -Cleaner Caution: Eye and skin irritant. This kit contains the following Chemical that may be harmful if misused: sodium metasilicate, read cautions on individual containers carefully. Keep out of reach of





TRANSFORMING YOUR OUTDATED INTERIOR FLOORS HAS NEVER BEEN EASIER!



FORMULATED TO WITHSTAND

LIFE'S TOUGHEST MOMENTS

•TRUSTED QUALITY SINCE 1921• RUST-OLEUM® HOME

Laundry Rooms Mud Rooms **Basements** Playrooms Kitchens Entryways Bedrooms Bathrooms

ANY FLOOR Ceramic Tile Laminate Porcelain Tile Concrete Hardwood Linoleum Vinyl

May be Used on Bare, Painted or Sealed Surfaces

immediately. 🛕 **WARNING:** Cancer and Reproductive Harm – www.P65Warnings.ca.gov.

2-STEP SYSTEM **APPLICATION** (Clean surface before application. Cleaner Included)

Base Coat provides color and extreme bond to any floor with no stripping, sanding or priming.

Clear Top Coat provides superior protection and desired sheen in a single STEP 1
BASE
COAT
BASE
COAT
BONUS
40z
CLEANER

KIT INCLUDES:

SPECIFICATIONS KIT COVERAGE: 100 Sq. Ft. (White Requires 2 Coats) BASE COAT DRY TIME: 6 Hours Before Applying Top Coat **TOP COAT DRY TIME:** 24 Hours for Foot Traffic **CURE TIME:** 7 Days Before Returning Heavy Furniture

☐ 3/8" Nap Roller Sleeve ☐ Roller Pole ☐ 1/4" Nap Roller Sleeve ☐ Painter's Tape ☐ Roller Frame ☐ Paint Tray

RUST-OLEUM PRECAUTIONS: Do not take internally. Use only with adequate ventilation. Do not breathe dust, vapors or spray mist. Ensure fresh air entry during application and drying. Close container after each use. Avoid contact with skin and CORPORATION 11 Hawthorn Pkwy., Vernon Hills, IL 60061 eyes. Wash thoroughly after handling. First Aid: If you experience difficulty in breathing, leave area to obtain fresh air. 866-765-4474 rustoleum.com/rohome If continued difficulty is experienced, get medical assistance immediately. In case of contact, immediately flush skin Made in USA | Hecho en E.U.A. ©2020 Rust-Oleum Corporation 360872 0120 with soap and water and eyes with plenty of water. If swallowed, do not induce vomiting. Get medical attention







FLOOR COATING



RUST-OLEUM®
HOME

FLOOR COATING TRANSFORMS INTERIOR TILE, VINYL, WOOD & MORE



1 - Quart Base Coat 1 - Quart Top Coat 1 - 4 oz Cleaner MUST BE TINTED AT THE PAINT COUNTER DEEP TINT BASE COAT SEMI-GLOSS TOP COAT

Easy 2-Step | Superior Adhesion | Maximum Scratch | Walk On in System | to Tough Surfaces | & Stain Resistance | One Day 1 - 4 OZ -Cleaner **Caution:** Eye and skin irritant. This kit contains the following chemical that may be harmful if misused: sodium metasilicate. Read cautions on individual containers carefully. Keep out of reach of COVERS UP TO

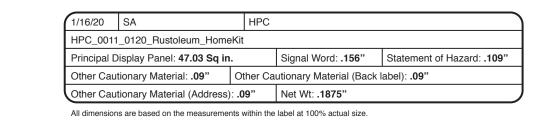
EASY 2 STEP SYSTEM

DEEP TINT BASE BASE COAT

SEMI-GLOSS TOP COAT


MUST BE TINTED AT THE PAINT COUNTER

SEE TOP FOR DETAILS



RUST-OLEUM® HOME

TRANSFORMING YOUR OUTDATED INTERIOR FLOORS HAS NEVER BEEN EASIER!



LIFE'S TOUGHEST MOMENTS

FORMULATED TO WITHSTAND

•TRUSTED QUALITY SINCE 1921• RUST-OLEUM® HOME

Laundry Rooms Mud Rooms **Basements** Playrooms Kitchens Entryways Bedrooms Bathrooms

ANY FLOOR Ceramic Tile Laminate Porcelain Tile Concrete Hardwood Linoleum

Vinyl May be Used on Bare, Painted or Sealed Surfaces

immediately. 🛕 **WARNING:** Cancer and Reproductive Harm – www.P65Warnings.ca.gov.

2-STEP SYSTEM **APPLICATION**

(Clean surface before application. Cleaner Included) Base Coat provides color and extreme bond to any floor with no stripping, sanding or priming.

Clear Top Coat provides superior protection and desired sheen in a single

SPECIFICATIONS KIT COVERAGE: 100 Sq. Ft. (White Requires 2 Coats) BASE COAT DRY TIME: 6 Hours Before Applying Top Coat **TOP COAT DRY TIME:** 24 Hours for Foot Traffic **CURE TIME:** 7 Days Before Returning Heavy Furniture

KIT INCLUDES:

STEP 1
BASE
COAT

BONUS
40z
CLEANER

☐ 1/4" Nap Roller Sleeve ☐ Painter's Tape ☐ Roller Frame

RUST-OLEUM PRECAUTIONS: Do not take internally. Use only with adequate ventilation. Do not breathe dust, vapors or spray mist. Ensure fresh air entry during application and drying. Close container after each use. Avoid contact with skin and CORPORATION 11 Hawthorn Pkwy., Vernon Hills, IL 60061 eyes. Wash thoroughly after handling. First Aid: If you experience difficulty in breathing, leave area to obtain fresh air. 866-765-4474 rustoleum.com/rohome If continued difficulty is experienced, get medical assistance immediately. In case of contact, immediately flush skin Made in USA ∣ Hecho en E.U.A. ©2020 Rust-Oleum Corporation 360871 0120 with soap and water and eyes with plenty of water. If swallowed, do not induce vomiting. Get medical attention







RUST-OLEUM®
HOME



FLOOR COATING

FLOOR COATING TRANSFORMS INTERIOR TILE, VINYL, WOOD & MORE TRANSFORMS INTERIOR TILE, VINYL, WOOD & MORE



1 - Quart Base Coat 1 - Quart Top Coat 1 - 4 oz Cleaner MUST BE TINTED AT THE PAINT COUNTER DEEP TINT BASE COAT

Easy 2-Step | Superior Adhesion | Maximum Scratch | Walk On in System | to Tough Surfaces | & Stain Resistance | One Day

1 - 4 OZ -Cleaner **Caution:** Eye and skin irritant. This kit contains the following chemical that may be harmful if misused: sodium metasilicate. Read cautions on individual containers carefully. Keep out of reach of

100 SQ. FT. DEEP TINT BASE BASE COAT MATTE

MUST BE TINTED AT THE PAINT COUNTER

SEE TOP FOR DETAILS

EASY 2 STEP SYSTEM

COVERS UP TO