


ASSEMBLY INSTRUCTION

GREYBURN PECAN BROWN FINISH RECTANGULAR DINING TABLE FOR 6 WITH TAPERED SQUARE LEGS



Questions, problems, missing parts? Before returning to the store, call Home Decorators Collection Customer Service.

8 a.m. – 7 p.m., EST, Monday – Friday, 9 a.m. – 6 p.m., EST, Saturday

1-800-986-3460

HOMEDEPOT.COM/HOMEDECORATORS

THANK YOU

We appreciate the trust and confidence you have placed in Home Decorators Collection through the purchase of this table. We strive to continually create quality products designed to enhance your home. Visit us online to see our full line of products available for your home improvement needs. Thank you for choosing Home Decorators Collection!

Table of Contents

| Table of Contents | 2 |
|---------------------|---|
| Safety Information | |
| Warranty | |
| 3 Year Warranty | |
| What is Covered | 2 |
| What is Not Covered | 2 |
| Pre-assembly | 3 |
| Planning Assembly | 3 |

| Tools Required | 3 |
|--------------------------|---|
| Hardware Included | 3 |
| Pre-assembly (continued) | 4 |
| Package Contents | |
| Assembly | 5 |
| Maintenance | 6 |
| Care and Cleaning | 6 |

Safety Information



DANGER

- Keep small parts away from children during assembly.
- Read and follow instructions carefully.



WARNING

- □ Read these instructions carefully and keep in a safe place.
- □ TO GUARANTEE THE SAFE USE OF THIS PRODUCT, FOLLOW THE WARNINGS, GUIDELINES AND RECOMMENDATIONS IN THIS MANUAL.
- Adult assembly required.
- Small parts may present choking hazard prior to assembly.



CAUTION

- Do not use power tools to assemble your furniture. Power tools may strip or damage parts/product.
- Do not overtighten connectors (screws, bolts, etc.).
 Overtightening can lead to product damage.
- Be sure to check all packing materials carefully for small parts that may have come loose inside the carton during shipment. If parts are missing, contact THE HOME DEPOT to obtain any missing parts.
- DO NOT USE SUBSTITUTE PARTS.
- ☐ This product should only be used on a flat, level surface.
- Assembly requires two people; assembly alone may cause injury.

Warranty

3 YEAR WARRANTY

WHAT IS COVERED

We guarantee this product to be free of manufacturing defects to the original purchaser for three years.

WHAT IS NOT COVERED

This warranty does not cover commercial use, acts of nature, and abusive use.

Pre-assembly

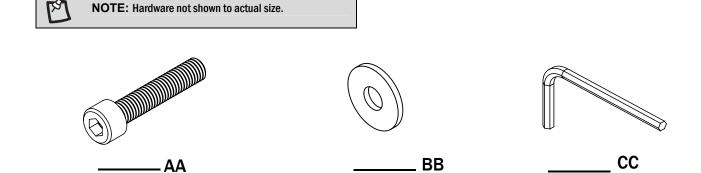
PLANNING ASSEMBLY

Keep children and pets away from the build area. Make sure that the area is large enough to unpack, sort, and assemble the unit.

TOOLS REQUIRED



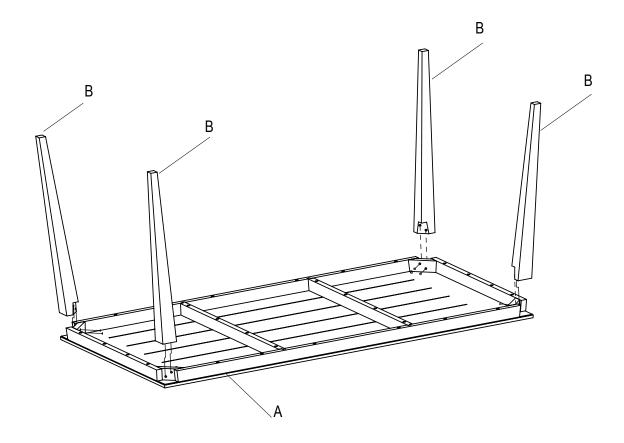
HARDWARE INCLUDED



| Part | Hardware Description | Quantity |
|------|----------------------|----------|
| AA | M8X60 BOLT | 08 |
| BB | M8X16 WASHER | 08 |
| CC | HEX KEY | 01 |

Pre-assembly (continued)

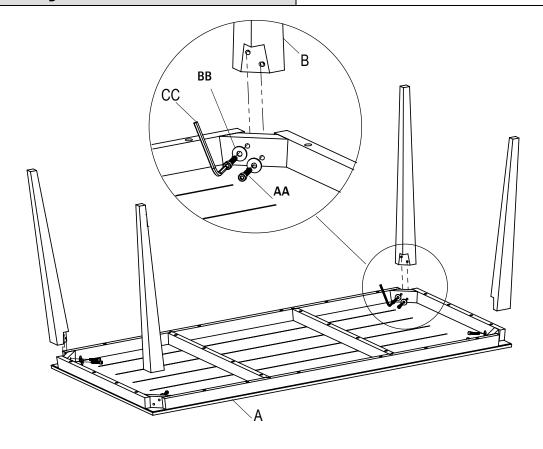
PACKAGE CONTENTS




| Part | Part Description | Quantity |
|------|------------------|----------|
| Α | ТОР | 01 |
| В | LEG | 04 |

Assembly

1



2



M8X60 BOLT
(AA)X8

M8X16 WASHER (BB)X8

(CC)X1

Maintenance

- □ Keep the product away from heat & sunlight.
- □ Prolonged exposure to heat sources may cause scorching, or even cause color to fade.
- Regular vacuuming and light brushing helps to remove dirt and prevent soil buildup, which increases the appearance of wear.
- □ Periodically (every 90 days), make sure that the screws are fully tightened.

Care and Cleaning

- □ Vacuum your product regularly. Small dust particles are very abrasive and can wear furniture prematurely.
- Never use harsh chemicals or solvents on your product, as this may damage the metal.
- □ Marks and stains from pens, crayons and ink markers are difficult to remove. In the event your product becomes permanently stained, we recommend that you consult a professional.



Questions, problems, missing parts? Before returning to the store, call Home Decorators Collection Customer Service. 8 a.m. – 7 p.m., EST, Monday – Friday, 9 a.m. – 6 p.m., EST, Saturday

1-800-986-3460

HOMEDEPOT.COM/HOMEDECORATORS

Retain this manual for future use.