

Model 70XL

Water Pressure Reducing Valve

Application

Ideal for use where Lead-Free* valves are required. Designed for installation on potable water lines to reduce high inlet pressure to a lower outlet pressure. The unitized replaceable cartridge reduces time involved with cleaning and maintenance. The direct acting integral bypass design prevents buildup of excessive system pressure caused by thermal expansion. The balanced piston design enables the regulator to react in a smooth and responsive manner to changes in system flow demand, while at the same time, providing protection from inlet pressure changes.

Standards Compliance

- ASSE® Listed 1003
- IAPMO® Listed
- CSA® Certified
- City of Los Angeles Approved
- NSF® Listed, Standard 61, Annex G*
- Certified to NSF/ANSI 372* by IAPMO R&T *(0.25% MAX. WEIGHTED AVERAGE LEAD CONTENT)

Materials

Body and bell Cast bronze, ASTM B 584
Seat Stainless Steel, 300 series
Stem & sleeve Stainless Steel, 300 series

Elastomers Buna nitrile, FDA (CFR) 21, 177.2600

EPDM, FDA (CFR) 21, 177.2600

Strainer screen Stainless Steel, 300 series

Features

Sizes: 3/4". 1"

Maximum working water pressure

Maximum working water temperature

Reduced pressure range
Factory preset

Threaded connections (FNPT)

Copper connections (FC)

300 psi
140°F
25 psi to 75 psi
50 psi
ANSI B1.20.1
ANSI B1.20.1

CPVC tailpiece: Max. hot water temp. 180°F @ 100 psi Cold water rated temp. 73.4°F @ 400 psi









Options

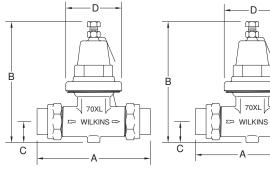
(Suffixes can be combined)

- standard with single union FNPT connection and 20 mesh strainer screen
 - C with FC (copper sweat) union connection
 - DM double male meter tailpiece connection (3/4); 1" National Hose Thread fits 5/8" x 3/4" and
- 3/4" water meters (no union included)

 DU with double union FNPT connection
 - P tapped & plugged for gauge
- SC sealed cage bell housing and stainless steel adjusting screw
- SS sealed cage bell housing with stainless steel adjusting screw and spring
 - CPVC CPVC tailpiece connection
- LP low pressure outlet 10-35 psi available in 3/4" single union, & 3/4" double union
- CM with male copper sweat union connection

Accessories

- ☐ Repair kit
 - Water thermal expansion tank (Model XT)
- Special in-line spacer nipple (34-70DUSPC & 1-70DUSPC)
- ☐ In-line strainer screen for DUSPC (SCR)
 - Water hammer arrester (Model 1250XL)



Dimensions & Weights (do not include pkg.)

SIZE		CONNECTIONS	DIMENSIONS (approximate)								WEIGHT	
			A		B _.		C _.		D _.		WEIGHT	
in.	mm		in.	mm	in.	mm	in.	mm	in.	mm	lbs.	kg.
3/4	20	SINGLE UNION	4 5/8	117	6	152	1	25	2 3/4	70	2.9	1.3
3/4	20	DOUBLE UNION	6	152	6	152	1 1/8	29	2 3/4	70	3.0	1.4
1	25	SINGLE UNION	5	127	6 11/16	170	1	25	3 3/8	86	4.1	1.9
1	25	DOUBLE UNION	5 7/8	149	6 11/16	170	1 1/8	29	3 3/8	86	4.5	2.0

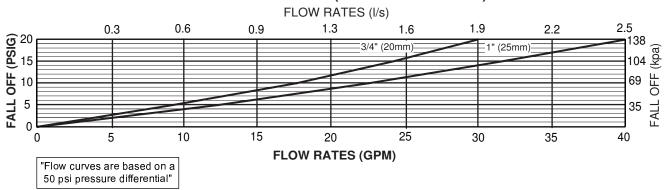
Zurn Industries, LLC | Wilkins

1747 Commerce Way, Paso Robles, CA U.S.A. 93446 Ph. 855-663-9876, Fax 805-238-5766 In Canada | **Zurn Industries Limited**

3544 Nashua Drive, Mississauga, Ontario L4V 1L2 Ph. 905-405-8272, Fax 905-405-1292

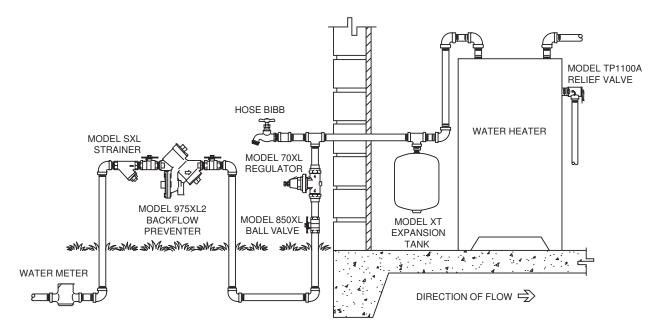
Rev. B Date: 1/14 Document No. REG-70XL Product No. Model 70XL

MODEL 70XL 3/4" & 1" (STANDARD & METRIC)



Typical Installation

Local codes shall govern installation requirements. Unless otherwise specified, the assembly shall be mounted in accordance with the manufacturer's instructions and the latest edition of the Uniform Plumbing Code. The assembly shall be installed with sufficient side clearance for testing and maintenance. The Model 70XL may be installed in any position. If installed in a pit, vault or indoors, specify the "SC" sealed cage option. Multiple installations are recommended for wide demand variations or where the desired pressure reduction is more than 4 to 1 (i.e.: 200 psi inlet reduced to 50 psi outlet). CAUTION: Anytime a reducing valve is adjusted, a pressure gauge must be used downstream to verify correct pressure setting. Do not bottom adjustment bolt on bell housing.



Typical Installation

Specifications

The Pressure Reducing Valve shall be certified to NSF/ANSI 372, of the direct-acting type, and ASSE® 1003 Listed. The integral bypass check valve main body and bell housing shall be cast bronze (ASTM B 584). The pressure reducing valve shall be of the balanced piston design and shall reduce pressure in both flow and no-flow conditions using an adjusting bolt. All internal parts shall be corrosion resistant and included in a replaceable cartridge. The bronze bell housing shall be threaded to the body and shall not require the use of ferrous screws. The Pressure Reducing Valve shall be a ZURN WILKINS Model 70XL.

www.zurn.com Page 2 of 2

In Canada | Zurn Industries Limited

³⁵⁴⁴ Nashua Drive, Mississauga, Ontario L4V 1L2 Ph. 905-405-8272, Fax 905-405-1292