

Elmbrook[™] 60" alcove bath K-R23217-RA

Features

- Low stepover height allows easy entry and exit.
- Integral lumbar support.
- Textured bottom surface.
- Integral apron creates a clean, finished look.
- Coordinates with other products in the Elmbrook[™] collection.

Material

Acrylic.

Installation

- Alcove.
- Integral flange.
- Right drain.



Codes/Standards CSA B45.5/IAPMO Z124 ASTM E162 ASTM E662

KOHLER® Plastic Baths and Receptors Lifetime Limited Warranty

See website for detailed warranty information.

Available Colors/Finishes

Color tiles intended for reference only.

Color Code Description

0 White

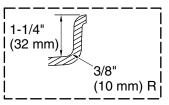




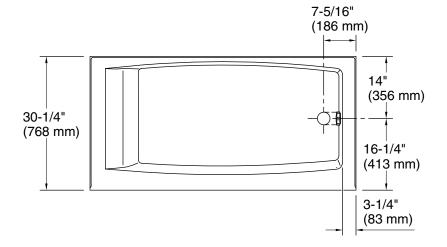
Elmbrook™

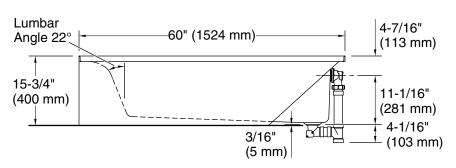
60" alcove bath **K-R23217-RA**

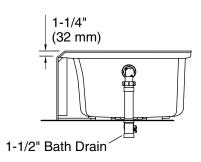
No change in measurements if connected with drain illustrated. (K-7213)



Integral Flange Detail







Technical Information

All product dimensions are nominal.

Installation: Three-wall alcove

Drain location: Right

Weight: 66.3 lbs (30.1 kg)
Minimum floor load: 36 lbs/ft² (175.8 kg/m²)

Water depth: 9" (229 mm)
Water capacity: 42 gal (159 L)
Minimum flat for door: 2-7/8" (73 mm)

Notes

Measure your actual product for rough-in details. Install this product according to the installation instructions.

The hot water supply should be 70% of the capacity of the bath or greater. Installations will vary.

