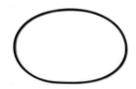
KSPLIT10 10 Ton Gas Powered Kinetic Log Spliter

SPORTSMAN. EARTH SERIES

Identify and locate all parts listed below



Set of 4 Lock Washers, 4 Washers and 4 Bolts



Vee-Belt



Pulley Guard



Motor



One each: Lock Handle Activate Handle



Body



Wheel Assembly



Outrigger Leg


Assembly Instructions



1) Remove the two bolts from the Outrigger Leg and attach to the underside of Body.



2) Remove the four bolts from the Wheel Assembly and attach to the underside of Body.



3) Attach the tension spring on both sides.




4) Attach motor loosely using 4 Bolts, 4 Washers and 4 Lock Washers.



5) Attach Vee-Belt to motor and flywheel.



6) Secure all 4 bolts under the motor.



7) Remove the inner Pulley Guard, insert and attach behind Vee-Belt.

10) Securely tighten all bolts before use. Gasoline and oil must be added before use.



8) Attach the Pulley Guard at the top and bottom at six



9) Attach both the Lock Handle and the Activate Handle.

locations with bolts.