

Each Snapfence® fencing system is customizable and can be a freestanding fence with up to 4 turns or turned into an enclosure with parts supplied.

snapfence.com

BUILD YOUR FENCE IN A SNAP!



Corner install always recommended for extra support.



attaching to anchor stakes or base mounts as application dictates.

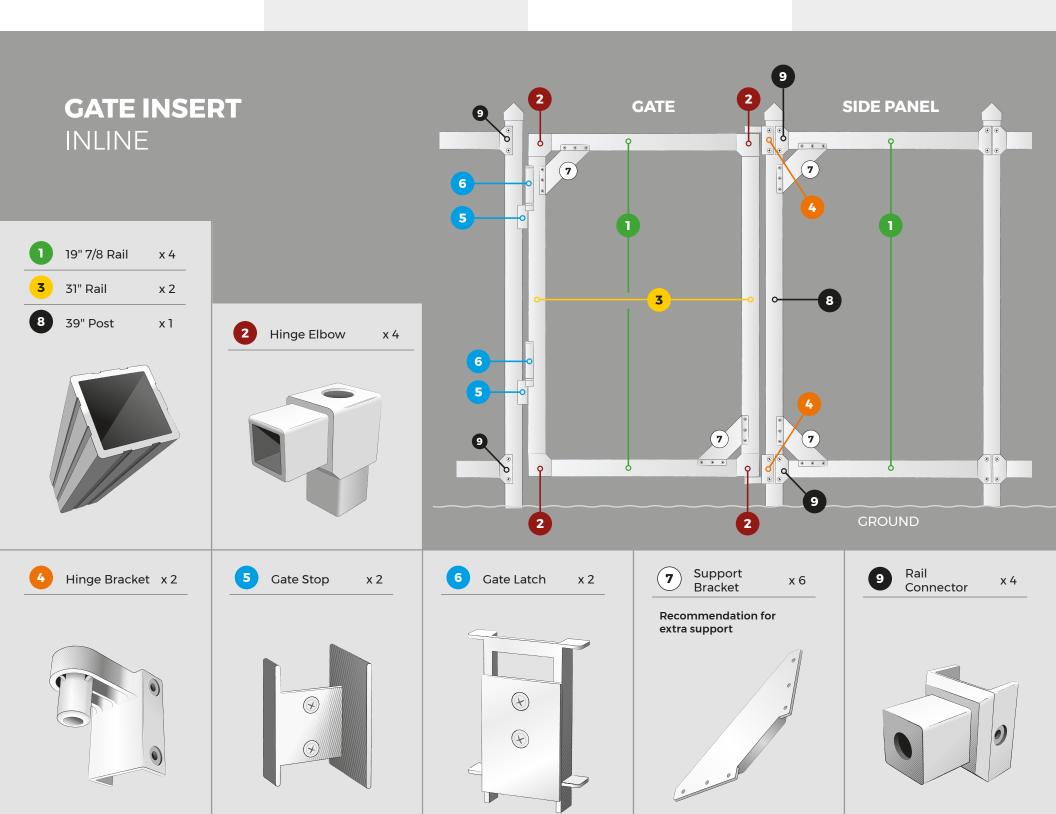


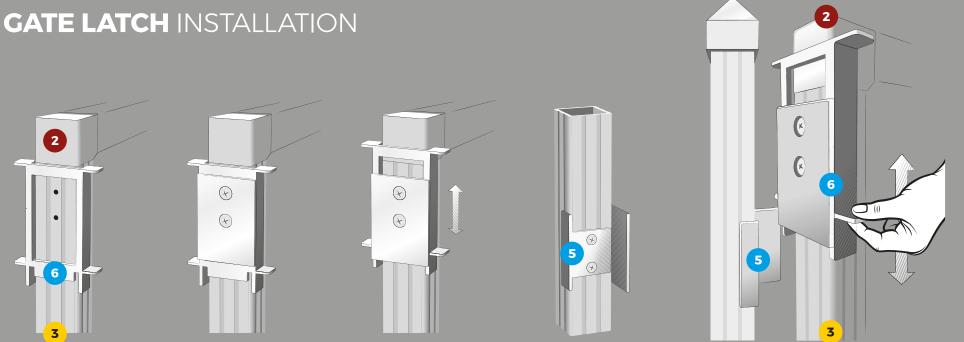
Attach rails to posts with rail connectors- substitute corner rail connectors where a turn or corner is needed.

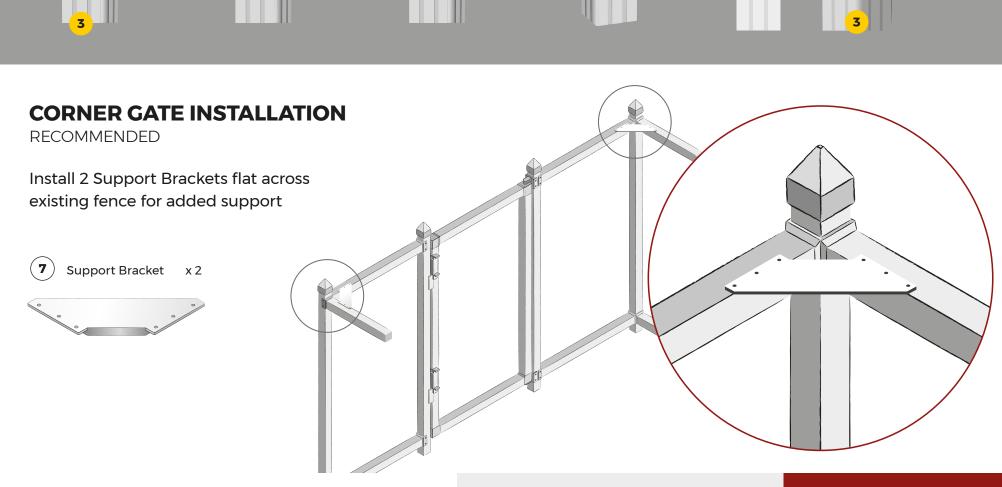


Attach wire/lattice to panels with panel clips/ screws provided.

> *wire will need to be cut and trimmed







SnapFence® Customizable Fencing

Parts list	Lattice Fencing Size							
raits list	24x3	32x3	40x3	48x3	56x3	64x3	72x3	
46" Rails	12	16	20	24	28	32	36	
39" Post	7	9	11	13	15	17	19	
* Base Mounts or Ground Anchor Stakes & Screw	7	9	11	13	15	17	19	
Support Brackets	12	16	20	24	28	32	36	
Decor. Post Caps	7	9	11	13	15	17	19	
Rail Connectors	24	32	40	48	56	64	72	
Screws (50ct.bag)	3	4	5	6	7	8	9	
Lattice Panels 35' 1/2" x 48"	6	8	10	12	14	16	18	
Panel Clips	-	-	-	-	-	-	-	
Wire	-	-	-	-	-	-	-	
Corner Pail Connectors	Ω	Ω	Ω	Ω	Ω	Ω	Ω	

46" Rails	12	16	20	24	28	32	36
39" Post	7	9	11	13	15	17	19
* Base Mounts or Ground Anchor Stakes & Screw	7	9	11	13	15	17	19
Support Brackets	12	16	20	24	28	32	36
Decor. Post Caps	7	9	11	13	15	17	19
Rail Connectors	24	32	40	48	56	64	72
Screws (50ct.bag)	3	4	5	6	7	8	9
Lattice Panels 35' 1/2" x 48"	6	8	10	12	14	16	18
Panel Clips	-	-	-	-	-	-	-
Wire	-	-	-	-	-	-	-
Corner Rail Connectors	8	8	8	8	8	8	8
* Parts will include either Base Mounts or Anchor Stakes							

24x3	32x3	40x3	48x3	56x3	64x3	72x3
12	16	20	24	28	32	36
7	9	11	13	15	17	19
7	9	11	13	15	17	19
12	16	20	24	28	32	36
7	9	11	13	15	17	19
24	32	40	48	56	64	72
-	-	-	-	-	-	-
-	-	-	-	-	-	-
72	96	120	144	168	192	216
1	1	2	2	2	2	3
8	8	8	8	8	8	8

SnapFence® Gate Ins	ert
39" Post	1
31" Vertical Support	2
19" 7/8 Horizontal Support	4
Rail Connector	4
Hinge Elbow	4
Mounting Plates	2
Gate Stop	2
Latch Slide	2
Hinge Brackets	2
Support Brackets	6
Post Caps	1
*Anchor Stake or Base Mounts	1
Panel Clips (Wire Mesh) or Screws (Lattice)	12 30