



- Efficient, quiet fan
- Warm up in a hurry with a fast-heating element
- Unique compact design is recess mounted into your wall or can be installed on the surface of the wall to suit any room
- Heater assemblies and grilles are powder-coated to provide a durable finish, and complete heaters include a galvanized wall can
- Easy to install
- Rest easy includes high temperature safety shutoff
- Available with or without built-in thermostat

The Com-Pak is an efficient, affordable way to add warmth without installing ductwork. Our hard wired heaters have proven safety features and multiple installation options, so your family can enjoy safe, sensible warmth for years.

## **ARCHITECTURAL - ENGINEERING INFORMATION**

Fan forced up flow electric air heaters are cULus listed, factory rated at 120V, 208V, and dual field rated 208V/240V. A 20 gauge galvanized steel wall mounting can with seven knockouts and 34 cubic inch wiring compartment is provided with each complete heater. Each heater is powder coated, of unitized construction and attaches to the wall can with a single screw and is self-contained and completely separate from the wall mounting can. Element is of nichrome type wire wrapped on mica insulators with a 16 amp rated, at 240V, high temperature manual power reset limit switch, and a one-time over temperature thermal back-up fuse, both located on the element board in the heated air flow for faster response time to abnormal conditions. A two stage centrifugal blower delivering approximately 40 to 55 CFM is driven by an impedance protected motor. The motor is totally isolated from the heating chamber. Metal grille is of one piece, 20-gauge construction and finished with a powder coat paint system.

## **TECHNICAL INFORMATION**

UL safety standards require the heater to be placed a minimum distance of 3/4 inches (1.9 cm) from adjacent surfaces and 4-1/2 inches (11.4 cm) from the floor. Manufacturer recommends installations 12 inches (30.5 cm) from all surfaces for longer and cleaner performance. All models 1500 watts or less may be ceiling mounted. A 3 foot (91.4 cm) minimum clearance is required for furniture or other objects placed directly in front of the heater.

Electric wall heaters and thermostats work best when installed on an inside wall.



## Сом-Рак®

Grille: 9" W (22.9 cm) x 12"H (30.5 cm) x 1"D (2.5 cm) Rough-in: 8"W (20.3 cm) x 10-1/8"H (25.7 cm) x 4"D (10.2 cm) Thermostat temperature range 40° F to 85° F (4° C to 29° C) Heater assemblies require a wall can and grille kit, and may require a thermostat

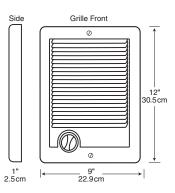
PART	MODEL*	DESCRIPTION		WATTS	VOLTS	AMPS	BTUS	LBS/KGS				
67508	CSC101TW	Complete unit with white	stat, wall can & grille,	1000	120	8.3	3415	7/3.2				
67509	CSC151TW	и		1500	120	12.5	5120	7/3.2				
67505	CSC102TW	и		1000/750	240/208	4.2/3.6	3415/2560	7/3.2				
67506	CSC152TW	"		1500/1125	240/208	6.3/5.4	5120/3840	7/3.2				
67507	CSC202TW	"		2000/1500	240/208	8.3/7.2	6825/5120	7/3.2				
67549	CSC101W	Complete unit witho white	out stat, with wall can & grille,	1000	120	8.3	3415	7/3.2				
67553	CSC151W	11		1500	120	12.5	5120	7/3.2				
67540	CSC072W	и		750/563	240/208	3.1/2.7	2560/1925	7/3.2				
67541	CSC102W	"		1000/750	240/208	4.2/3.6	3415/2560	7/3.2				
67542	CSC122W	"		1250/937	240/208	5.2/4.5	4265/3200	7/3.2				
67543	CSC152W	"		1500/1125	240/208	6.3/5.4	5120/3840	7/3.2				
67544	CSC202W	"		2000/1500	240/208	8.3/7.2	6825/5120	7/3.2				
67550/67560 67515/67523 67516/67524		Heater assembly wit 120 v "	hout/with thermostat olt	500 1000 1500	120 120 120	4.2 8.3 12.5	1710 3415 5120	3.5/1.5 3.5/1.5 3.5/1.5				
67563 67564 67557 67569 67571 67571	CS058 CS078 CS108 CS118 CS158 CS208	Heater assembly wit 208 v " " "		563 750 1000 1125 1500 2000	208 208 208 208 208 208	2.7 3.6 4.8 5.4 7.2 9.6	1925 2560 3415 3840 5120 6825	3.5/1.5 3.5/1.5 3.5/1.5 3.5/1.5 3.5/1.5 3.5/1.5				
67511/67519 67512/67520 67513/67521	CS052/CS052T CS072/CS072T CS102/CS102T CS122/CS122T CS152/CS152T CS202/CS202T	Heater assembly wit 240/208 v " " "	hout/with thermostat volt	500/375 750/563 1000/750 1250/937 1500/1125 2000/1500	240/208 240/208 240/208 240/208 240/208 240/208	2.1/1.8 3.1/2.7 4.2/3.6 5.2/4.5 6.3/5.4 8.3/7.2	1710/1280 2560/1925 3415/2560 4265/3200 5120/3840 6825/5120	3.5/1.5 3.5/1.5 3.5/1.5 3.5/1.5 3.5/1.5 3.5/1.5				

## WALL HEATER ACCESSORIES (MODEL CS)

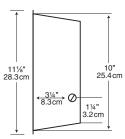
PART	MODEL*	DESCRIPTION	VOLTS	AMPS	LBS/k SINGLE	KGS MULTI
67061/67060	CC/CC10	Wall can for model CS, CE, CB or HW, single or 10-pack, galvanize	ed		2.8/1.3	22.5/10.2
69111 69110 69112	CCSMW CCSMB CCSMA	Surface mount wall can for model CS, CM, CE or HW, single pack 9-13/16" W $\times$ 12-3/4" H $\times$ 4-7/16" D, white, black or almond			4.4/2.0	
67079/67081 67082/67083 67075/67080	CGW/CGW10 CGB/CGB10 CGA/CGA10	Vertical grille kit for model CS, single or 10-pack, white, black or a	almond		1.5/0.7	12.3/5.6
65005/65006 65015/65016	CMGW/CMGW5 CMGA/CMGA5	Horizontal grille kit for model CS, without stat, single or 5-pack, w	/hite or almond		2.0/0.9	7.5/3.4
67063/67065 67064/67066	CTT1W/CTT1A CTT2W/CTT2A	Built-in thermostat kit for model CS or CST, single or double pole, 40°F to 85°F (4°C to 29°C), white or almond	240/208/120	22	0.3/0.1	
67067 67068	CTT1P CTT2P	Built-in tamperproof thermostat kit for model CS or CST, (no knob) single or double pole, 40°F to 85°F (4°C to 29°C)	240/208/120	22	0.3/0.1	
67105/67100	CAMW/CAMA	Adapter plate for model CS, CE or CB, 18-1/2" W x 22" H, white o	or almond		3.4/1.5	
67115/67110	SAMW/SAMA	Adapter plate for model CS, CE or CB, 12" W x 21-1/4" H, white o	2.8/1.3			
00535	KNOB CS/CST	Replacement knob for model CS or CST, retail, single or 6-pack, v	vhite		0.2/0.1	1.2/0.5

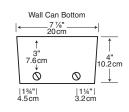
\*Suffix W, A or B in model designates color Note: 5-pack models must be ordered in multiples of 5; 10-pack models in multiples of 10 SE-566-R03-050123

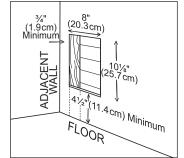




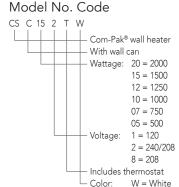








ROUGH-IN: 8" W (20.3 CM) X 10-1/8" H (25.7 CM) X 4" D (10.2 CM)



If horizontal mounting is preferred for heater assemblies without thermostat, use grille kit model CMGW/CMGA.