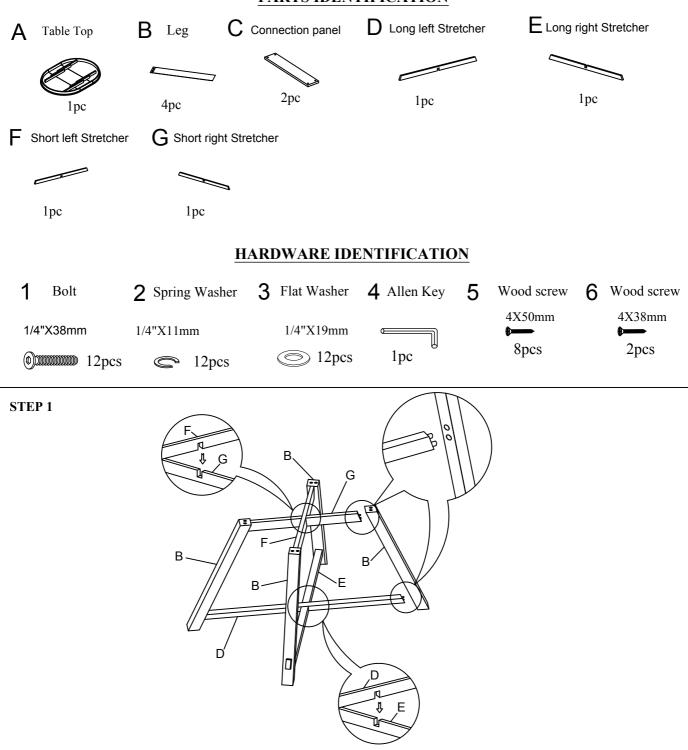
ITEM: WF291263AAE/WF291263AAP

Important note:

- 1. Place all wooden parts on a clean and smooth surface such as a rug or carpet to avoid scratching the parts.
- 2. Kindly follow the assembly instructions step by step.
- 3. Do not tighten all screws and bolts until the table is fully assembled.
- 4. Unscrew the protective plastique supports from the metal insert of the table legs before assembly.



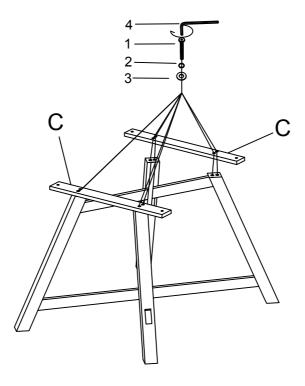


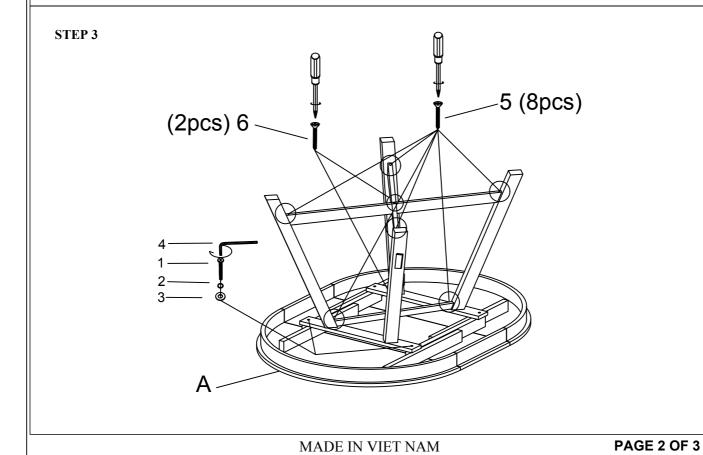
MADE IN VIET NAM

PAGE 1 OF 1

ITEM: WF291263AAE/WF291263AAP







ITEM: WF291263AAE/WF291263AAP

COMPLETE



MADE IN VIET NAM

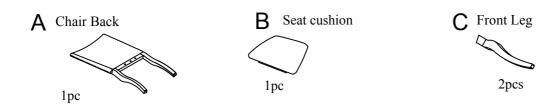
PAGE 3 OF 3

ITEM: WF291264AAE/WF291264AAP

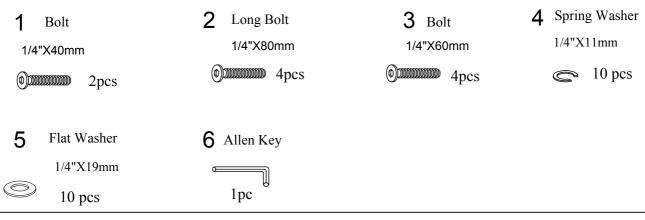
Important note:

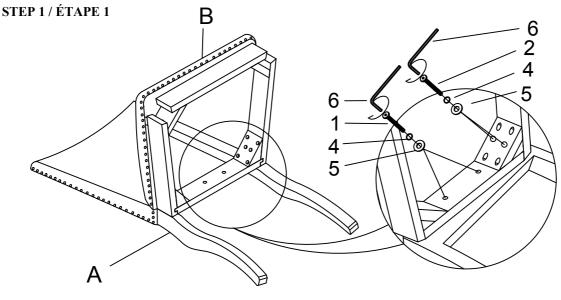
- 1. Place all wooden parts on a clean and smooth surface such as a rug or carpet to avoid scratching the parts.
- 2. Kindly follow the assembly instructions step by step.
- 3. Do not tighten all screws and bolts until the table is fully assembled.
- 4. Unscrew the protective plastique supports from the metal insert of the table legs before assembly.

PARTS IDENTIFICATION



HARDWARE IDENTIFICATION





MADE IN VIET NAM

PAGE 1 OF 2

ITEM: WF291264AAE/WF291264AAP

