30" Single Wall Oven

500 Series - Black Stainless Steel HBL5344UC





HBL5344UC Black Stainless Steel

Also available in: Stainless Steel HBL5351UC

The Bosch wall oven combines your favorite tools into one appliance. Bake, broil, roast, and even use it as a warming drawer.

Features & Benefits

Bosch black stainless steel is a special material that helps guard against scratches and fingerprints.

Get even, consistent results every time, no matter where you place your pan.

An easy to use control panel makes operating the oven easy.

Installs flush for a sleek modern look.

General Properties	
Oven modes	(5) Bake, Broil (Hi & Low), Roast, Warm, Sabbath
Cleaning type	Self Clean
Illumination type	Halogen
Interior lights	1
Oven Performance	
Bake element (4-pass)	2,400 W
Broil element (12-pass)	3,800 W
Technical Details	
Watts at 240 / 208 V	6,300 / 4,800 W
Watts at 240 / 208 V Circuit breaker	6,300 / 4,800 W 30 A
<u> </u>	
Circuit breaker	30 A
Circuit breaker Volts	30 A 240 / 208 V
Circuit breaker Volts Frequency	30 A 240 / 208 V 60 Hz







Dimensions & Weight	
Overall appliance dimensions (HxWxD)	29" x 29 3/4 " x 24 1/2 "
Required cutout size – Standard (HxWxD)	27"-28 5/8 "* x 28 1/2 " x 23 1/2 "
Required cutout size – Flush (HxWxD)	29 1/8 " x 30" x 24 1/2 "
Oven cavity size	4.6 cu. ft.
Overall oven interior dimensions (HxWxD)	17 13/16 " x 24 1/8 " x 18"
Usable oven interior dimensions (HxWxD)	12 ⁵ /16" × 23 ¹ /4" × 15 ¹ /4"
Net weight	145 lbs
Accessories – Included	
Included	2 Standard Oven Racks
Accessories – Optional	







30" Flat Rack



00449757 Broiler Pan

Accessories: To purchase Bosch accessories, cleaners & parts please visit www.bosch-home.com/us/store or call 1-800-944-2904 (Mon to Fri 5 am to 6 pm PST). Sat 6 am to 3 pm PST). Notes: All height, width and depth dimensions are shown in inches. BSH reserves the absolute and unrestricted right to change product materials and specifications, at any time, without notice. Consult the product's installation instructions for final dimensional data and other details prior to making cutout.

^{*}For under counter installation, standard cut-out height is 28 1/4"

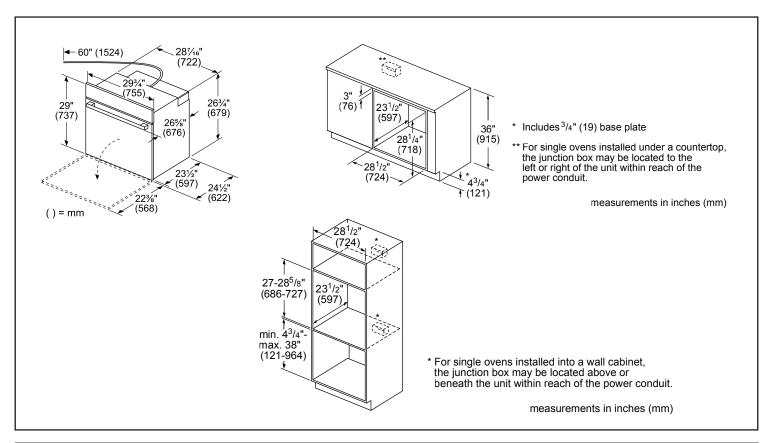
To be fully ADA compliant, these units must be installed according to ADA guidelines. Please check current ADA requirements for guidance on installation.

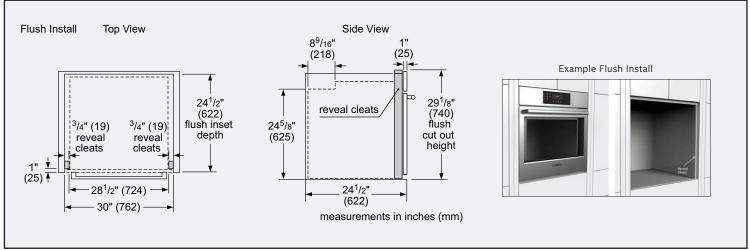
30" Single Wall Oven

500 Series - Stainless Steel HBL5344UC



Installation Details





Accessories: To purchase Bosch accessories, cleaners & parts please visit www.bosch-home.com/us/store or call 1-800-944-2904 (Mon to Fri 5 am to 6 pm PST, Sat 6 am to 3 pm PST).

Notes: All height, width and depth dimensions are shown in inches. BSH reserves the absolute and unrestricted right to change product materials and specifications, at any time, without notice. Consult the product's installation instructions for final dimensional data and other details prior to making cutout.

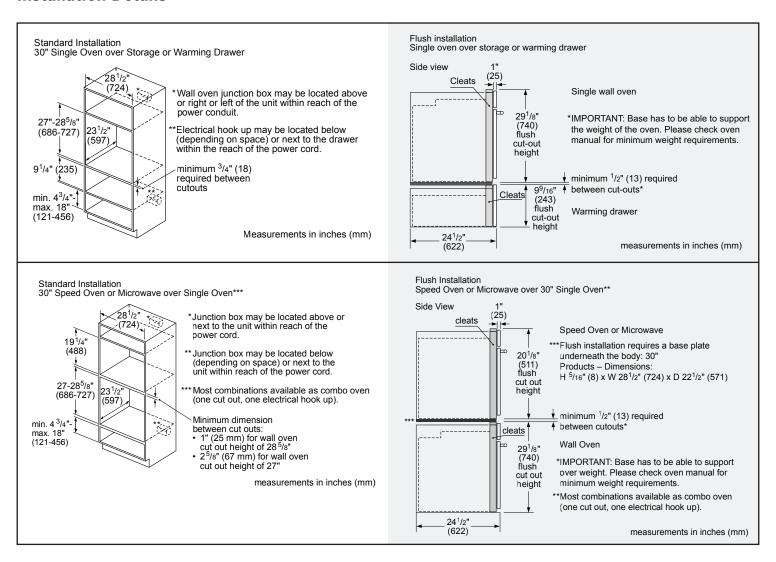
Warranties: Please see Use & Care manual or Bosch website for statement of limited warranty.

30" Single Wall Oven

500 Series - Stainless Steel HBL5344UC



Installation Details



Accessories: To purchase Bosch accessories, cleaners & parts please visit www.bosch-home.com/us/store or call 1-800-944-2904 (Mon to Fri 5 am to 6 pm PST, Sat 6 am to 3 pm PST).

Notes: All height, width and depth dimensions are shown in inches. BSH reserves the absolute and unrestricted right to change product materials and specifications, at any time, without notice. Consult the product's installation instructions for final dimensional data and other details prior to making cutout.