

HAMPTON BAY.

BAY. ITEM # 1000 000 000 MODEL # FRS71004R-ST Leighton Park Steel Wicker 4pc Deep Seating Set - Club Chair & Loveseat Use and Care Guide

Important Safety Instructions

SAVE THESE INSTRUCTIONS

WARNING: This club chair/loveseat was made for the explicit purpose providing outdoor functions and is not to be used as a toy. This product is intended for normal outdoor use; however, the manufacturer recommends storing and / or covering this set when any formidable / severe weather is approaching.

WARNING: Do not locate this product near open flames. Do not use this product as a support. Do not shake, lean or climb on the product. Children under the age of 10, near the product, should be supervised by a competent adult at all times. This product is NOT intended for commercial use and will void the warranty.

READ ALL INSTRUCTIONS BEFORE USE

To reduce the risk of injury to persons:

- 1. Close supervision is necessary when this product is used by or near children, or disabled persons, if applicable.
- 2. Use this furnishing only for its intended use as described in these instructions. Do not use attachments not recommended by the manufacturer.
- 3. Do not move the club chair/loveseat while the chaise is occupied. Failure to obey this caution could result in injury.
- 4. Do not rock in the club chair/loveseat as you may fall and cause serious injury.

WARNING: Do not place heavy objects on the chairs.

WARNING: Weight limit for club chair is 250 lbs (113.39 Kg).



WARNING: Weight limit for loveseat is 250 lbs (113.39 Kg) for each seat.



CAUTION: Do not locate the product near any heat source.

Warranty

3 YEAR FRAME AND 3 YEAR FABRIC LIMITED WARRANTY

WHAT IS COVERED

We warrant the frames to be free of manufacturing defects to the original purchaser for three years, and a three year limited warranty for the fabric.

WHAT IS NOT COVERED

It remains the customer's responsibility for freight and packaging charges to and from our service center.

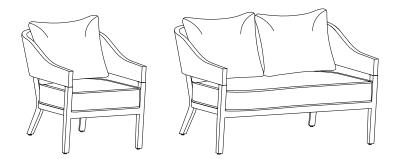
This warranty does not cover commercial use, hardware, acts of nature, fire, freezing, and abusive use. In addition, purchased parts are not covered under this warranty. We reserve the right to make substitutions with similar merchandise, if the model in question is no longer in production.

Contact the Customer Service Team at 1-855-HD-HAMPTON or visit www.HamptonBay.com.

Operation

Using the club chair & loveseat

□ Always place the club chair & loveseat on a hard, level surface.



For certification use only
Factory club chair ID # FRS71004
Factory loveseat ID # FRS71004L

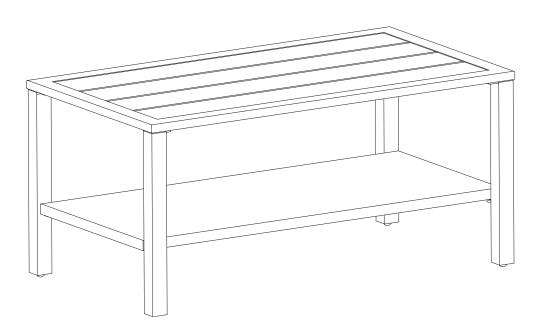
Care and Cleaning

- □ For best results, clean the frame with a damp cloth, and dry thoroughly. This will help prevent mildew by removing dirt particles that may accumulate.
- $\hfill\square$ Do not clean with abrasive materials, bleach or solvents.
- □ Store the chair in a dry, sheltered place when not in use.
- □ Keep the chair away from fire, extreme heat, freezing conditions, and inclement weather such as rain, hail, sleet, snow, or wind.

Item # 0000 000 000 Model # FRS71004R-ST

HAMPTON BAY. USE AND CARE GUIDE

LEIGHTON PARK STEEL WICKER 4PC DEEP SEATING SET-TABLE



Questions, problems, missing parts? Before returning to the store call Hampton Bay Customer Service. 8 a.m. - 7 p.m., EST, Monday - Friday, 9 a.m. - 6 p.m., EST, Saturday

1-855-HD-HAMPTON

HAMPTONBAY.COM

THANK YOU

We appreciate the trust and confidence you have placed in Hampton Bay through the purchase of this table. We strive to continually create quality products designed to enhance your home. Visit us online to see our full line of products available for your home improvement needs. Thank you for choosing Hampton Bay!

Table of Contents

Table of Contents
Important Safety Instructions
Save These Instructions
Read All Instructions Before Use2
Warranty 3
What is Covered
What is Not Covered

Pre-Assembly		. 3
Planning Assembly		. 3
Hardware Included		. 4
Package Contents		. 4
Assembly		.5
Care and Cleaning	•••	. 6

Important Safety Instructions

SAVE THESE INSTRUCTIONS

WARNING: THIS TABLE WAS MADE FOR THE EXPLICIT PURPOSE OF PROVIDING OUTDOOR FUNCTIONS AND IS NOT TO BE USED AS A TOY. THIS PRODUCT IS INTENDED FOR NORMAL OUTDOOR USE; HOWEVER, THE MANUFACTURER RECOMMENDS STORING AND/OR COVERING THIS PRODUCT WHEN ANY FORMIDABLE/SEVERE WEATHER IS APPROACHING.

WARNING: DO NOT LOCATE THIS PRODUCT NEAR OPEN FLAMES. DO NOT USE THIS PRODUCT AS A SUPPORT. DO NOT SHAKE, LEAN OR CLIMB ON THE PRODUCT. CHILDREN UNDER THE AGE OF 10, NEAR THE PRODUCT, SHOULD BE SUPERVISED BY A COMPETENT ADULT AT ALL TIMES. THIS PRODUCT IS NOT INTENDED FOR COMMERCIAL USE AND WILL VOID THE WARRANTY.

READ ALL INSTRUCTIONS BEFORE USE

To reduce the risk of injury to persons:

- 1. Close supervision is necessary when this furnishing is used by or near children, or disabled persons, if applicable.
- 2. Use this furnishing only for its intended use as described in these instructions. Do not use attachments not recommended by the manufacturer.
- 3. Please keep children out of the assembly area before assembly.
- 4. This table is not intended to support an umbrella. Umbrellas must have a suitable base or stand.



CAUTION: When not in use, secure the product in a cool and covered location.



CAUTION: Do not locate the product near any heat sources.



WARNING: This table is heavy, and may require two adults for safe assembly.



WARNING: Never use this product as a support. Do not shake, lean, or climb on the product at any time.



WARNING: Do not place heavy objects on the table.

3 YEAR FRAME LIMITED WARRANTY

WHAT IS COVERED

We warrant the frames to be free of manufacturing defects to the original purchaser for three years.

WHAT IS NOT COVERED

It remains the customer's responsibility for freight and packaging charges to and from our service center. This warranty does not cover commercial use, hardware, acts of nature, fire, freezing and abusive use. In addition, purchased parts are not covered under this warranty. We reserve the right to make substitutions with similar merchandise, if the model in question is no longer in production.

Contact the Customer Service Team at 1-855-HD-HAMPTON or visit www.HOMEDEPOT.CA.

Pre-assembly

PLANNING ASSEMBLY

Read all instructions before assembly. To avoid damaging this product, assemble it on a soft, non-abrasive surface such as carpet or cardboard.



NOTE: More than one person may be required to assemble this product.

Pre-assembly (continued)

HARDWARE INCLUDED

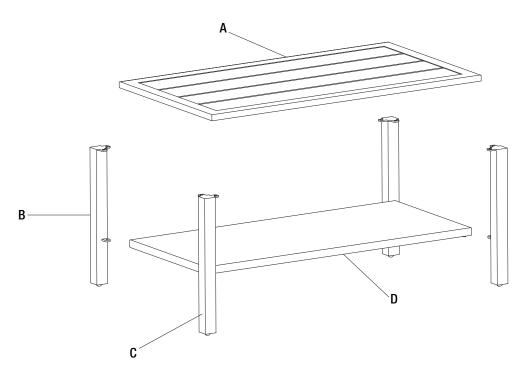


NOTE: Hardware not shown to actual size.



Part	Description	Quantity
AA	M6x15 Combination Bolt	12+1
BB	Hex Wrench	1

PACKAGE CONTENTS



Part	Description	Quantity
Α	Table Top	1
В	Table Leg 1	2
C	Table Leg 2	2
D	Shelf	1

Assembly

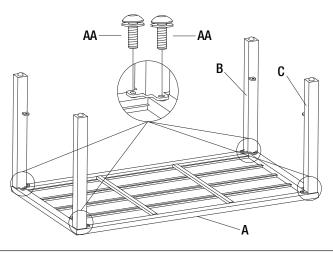
77

3

Attaching the Table Leg 1 and Table Leg 2 to the Table Top

NOTE: Loosely tighten all bolts using the wrench (BB).

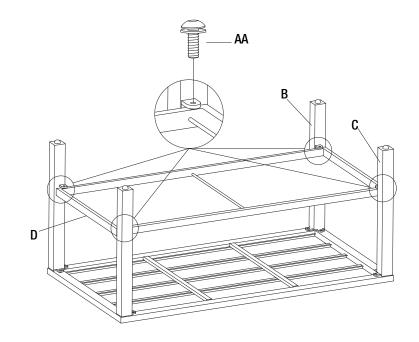
- □ Place the table top (A) upside down on a soft surface.
- □ Attach the table leg 1 (B) and table leg 2 (C) to the table top (A) using M6x15 combination bolts (AA).



2 Connecting the Shelf to the Table Legs

NOTE: Loosely tighten all bolts using the wrench (BB).

□ Connect the shelf to the table legs (B&C) using M6x15 combination bolts (AA).

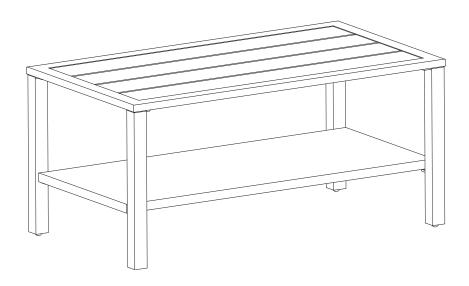


Assembly



Tightening All the Bolts

- □ Once all of the bolts are in place, fully tighten all the bolts.
- $\hfill\square$ Turn the table right side up.
- □ Ensure all connections are secure before use.



Care and Cleaning

- □ For best results, clean the frame with a damp cloth and dry thoroughly. This will help prevent mildew by removing dirt particles that may accumulate.
- Do not clean with abrasive materials, bleach or solvents.
- □ Store the table in a dry sheltered place when not in use.
- □ Keep the table away from fire, extreme heat, freezing conditions, and inclement weather such as rain, hail, sleet, snow, or wind.

HAMPTON BAY

Questions, problems, missing parts? Before returning to the store, call Hampton Bay Customer Service. 8 a.m. - 7 p.m., EST, Monday - Friday, 9 a.m. - 6 p.m., EST, Saturday

1-855-HD-HAMPTON

HAMPTONBAY.COM

Retain this manual for future use.

For certification use only

Factory table ID #FWS71002